

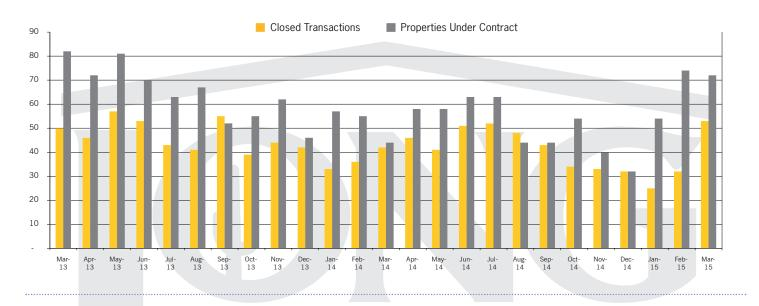


Stephen Woodall | (520) 818-4504 Stephen@TeamWoodall.com | TeamWoodall.com

Sahuarita | April 2015

In the Sahuarita area, March 2015 active inventory was 220, a 4% decrease from March 2014. There were 53 closings in March 2015, a 26% increase from March 2014. Year-to-date 2015 there were 110 closings, a 1% decrease from year-to-date 2014. Months of Inventory was 4.2, down from 5.5 in March 2014. Median price of sold homes was \$175,000 for the month of March 2015, up 2% from March 2014. The Sahuarita area had 72 new properties under contract in March 2015, up 64% from March 2014.

CLOSED SALES AND NEW PROPERTIES UNDER CONTRACT – SAHUARITA



ACTIVE LISTINGS AND MONTHS OF INVENTORY - SAHUARITA



Properties under contract and Home Sales data is based on information obtained from the TARMLS using Brokermetrics software.

All data obtained 04/03/2015 is believed to be reliable, but not guaranteed.





Stephen Woodall | (520) 818-4504 Stephen@TeamWoodall.com | TeamWoodall.com

Sahuarita | April 2015

MEDIAN SOLD PRICE AND MEDIAN LISTED PRICE - SAHUARITA



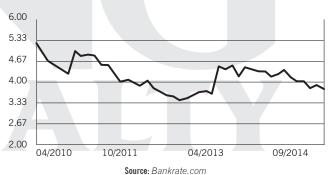
MONTHLY PAYMENT ON A MEDIAN PRICED HOME – SAHUARITA

Year	Median Price	Int. Rate	MO. Payment
2006	\$217,200	6.140%	\$1,255.75
2014	\$172,100	4.375%	\$816.31
2015	\$175,000	3.875%	\$781.77

Source: Residential median sales prices. Data obtained 04/03/2015 from TARMLS using Brokermetrics software. Monthly payments based on a 5% down payment on a median priced home. All data obtained is believed to be reliable, but not guaranteed.

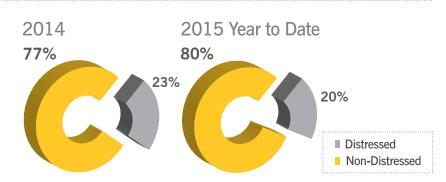
30 YEAR FIXED MORTGAGE RATE

While mortgage rates have increased slightly recently, they are still well below 2010 levels.



DISTRESSED VS. NON-DISTRESSED SALES – SAHUARITA

The percentage of property sales that are distressed, meaning bank owned or short sales, for the current year as compared to the same time period last year. A lower percentage of distressed sales can lead to improving market conditions.







Stephen Woodall | (520) 818-4504 Stephen@TeamWoodall.com | TeamWoodall.com

Sahuarita | April 2015

MARKET CONDITIONS BY PRICE BAND - SAHUARITA

	Active Listings	•	•	Close	Months ed Sales Jan-15 Feb-15		Current Months of	Last 3 Month Trend Months	Market Conditions	
		Oct-14	Nov-14 [Dec-14		Feb-15	Mar-15	Inventory	of Inventory	
\$1 - 49,999	1	2	0	0	0	0	0	n/a	n/a	n/a
\$50,000 - 74,999	5	0	2	0	2	2	1	5.0	3.6	Seller
\$75,000 - 99,999	6	3	3	0	1	0	3	2.0	3.5	Seller
\$100,000 - 124,999	13	0	0	2	3	2	6	2.2	3.3	Seller
\$125,000 - 149,999	22	8	2	8	6	8	9	2.4	3.6	Seller
\$150,000 - 174,999	36	10	10	8	5	7	7	5.1	6.2	Balanced
\$175,000 - 199,999	26	5	5	4	5	6	8	3.3	4.6	Slightly Seller
\$200,000 - 224,999	29	3	5	5	2	5	3	9.7	7.5	Slightly Buyer
\$225,000 - 249,999	30	3	4	1	0	2	4	7.5	17.0	Buyer
\$250,000 - 274,999	16	2	1	0	3	2	8	2.0	4.2	Slightly Seller
\$275,000 - 299,999	14	1	3	1	2	1	3	4.7	6.0	Balanced
\$300,000 - 349,999	6	0	0	1	0	1	1	6.0	16.5	Buyer
\$350,000 - 399,999	7	0	0	1	0	0	0	n/a	n/a	n/a
\$400,000 - 499,999	8	0	0	1	0	0	0	n/a	n/a	n/a
\$500,000 - 599,999	1	0	0	0	0	0	0	n/a	n/a	n/a
\$600,000 - 699,999	0	0	0	0	0	0	0	n/a	n/a	n/a
\$700,000 - 799,999	0	0	0	0	0	0	0	n/a	n/a	n/a
\$800,000 - 899,999	0	0	0	0	0	0	0	n/a	n/a	n/a
\$900,000 - 999,999	0	0	0	0	0	0	0	n/a	n/a	n/a
\$1,000,000 - and over	0	0	0	0	0	0	0	n/a	n/a	n/a
TOTAL	220	37	35	32	29	36	53	4.2	5.9	Balanced







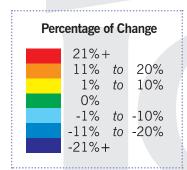
Stephen Woodall | (520) 818-4504 Stephen@TeamWoodall.com | TeamWoodall.com

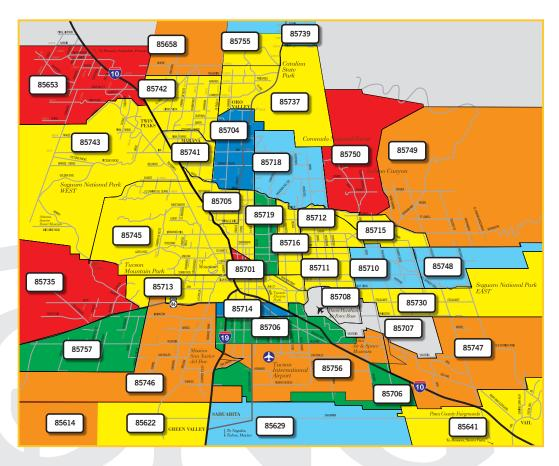
Sahuarita | April 2015

CHANGE IN MEDIAN SALES PRICE BY ZIP CODE

JAN 2014-MAR 2014 TO JAN 2015-MAR 2015

This heat map represents the percentage of change in Tucson metro median sales prices from January 2014-March 2014 to January 2015-March 2015 by zip code.

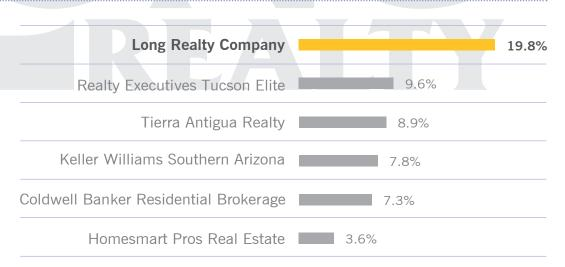




MARKET SHARE – SAHUARITA

Long Realty leads the market in successful real estate sales.

Data Obtained 04/03/2015 from TARMLS using BrokerMetrics software for all closed residential sales volume between 04/01/2014 – 03/31/2015 rounded to the nearest tenth of one percent and deemed to be correct.



The Sahuarita Housing Report is comprised of data for residential properties in the City of Sahuarita. Real Estate remains very localized and market conditions can vary greatly by not only geographic area but also by price range. Please feel free to contact me for a more in-depth analysis.