

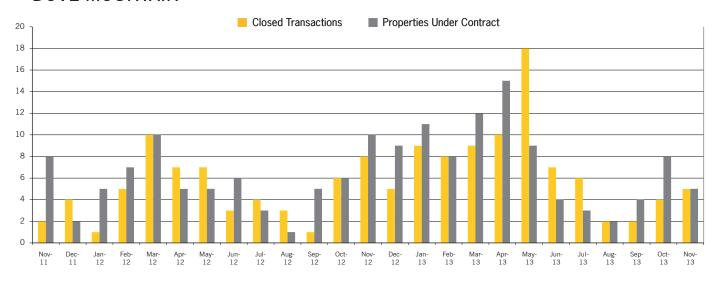


Stephen Woodall | (520) 818-4504 Stephen@TeamWoodall.com | TeamWoodall.com

#### The Highlands at Dove Mountain | December 2013

In the Highlands at Dove Mountain area, November 2013 active inventory was 36, a 29% decrease from November 2012. There were 5 closings in November 2013, a 38% decrease from November 2012. Months of Inventory was 7.2, up from 6.4 in November 2012. Median price of sold homes was \$248,000 for the month of November 2013, down 14% from November 2012. The Highlands at Dove Mountain area had 5 new properties under contract in November 2013, down 50% from November 2012.

### CLOSED SALES AND NEW PROPERTIES UNDER CONTRACT – THE HIGHLANDS AT DOVE MOUNTAIN



### ACTIVE LISTINGS AND MONTHS OF INVENTORY – THE HIGHLANDS AT DOVE MOUNTAIN



Properties under contract and Home Sales data is based on information obtained from the TARMLS using Brokermetrics software.

All data obtained 12/05/2013 is believed to be reliable, but not guaranteed.



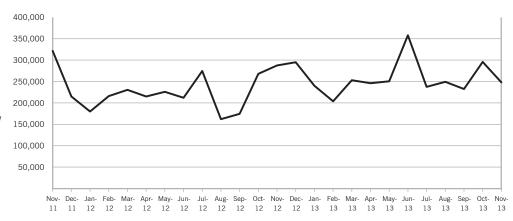


Stephen Woodall | (520) 818-4504 Stephen@TeamWoodall.com | TeamWoodall.com

#### The Highlands at Dove Mountain | December 2013

#### MEDIAN PRICE – THE HIGHLANDS AT DOVE MOUNTAIN

This graph represents the median sold home prices over the past two years.



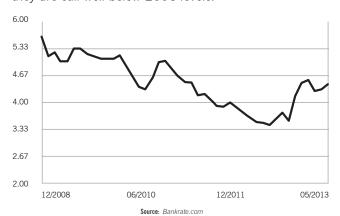
# MONTHLY PAYMENT ON A MEDIAN PRICED HOME – THE HIGHLANDS AT DOVE MOUNTAIN

Year	Median Price	Int. Rate	MO. Payment
2006	\$333,457	6.70%	\$2,076.41
2012	\$287,500	3.50%	\$1,226.45
2013	\$248,000	4.25%	\$1,159.01

**Source:** Residential median sales prices. Data obtained 12/05/2013 from TARMLS using Brokermetrics software. 2006 Monthly payments based on an FHA mortgage with a 3.5% down payment on a median priced home, 2012 and 2013 amounts based on 5% down payment. All data obtained is believed to be reliable, but not guaranteed.

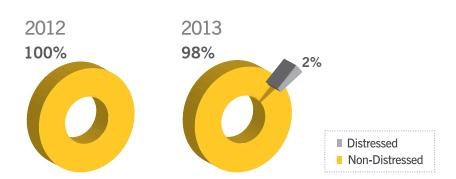
#### 30 YEAR FIXED MORTGAGE RATE

While mortgage rates have increased slightly recently, they are still well below 2008 levels.



#### DISTRESSED VS. NON-DISTRESSED SALES – THE HIGHLANDS AT DOVE MOUNTAIN

The percentage of property sales that are distressed, meaning bank owned or short sales, for the current year as compared to the same time period last year. A lower percentage of distressed sales can lead to improving market conditions.







Stephen Woodall | (520) 818-4504 Stephen@TeamWoodall.com | TeamWoodall.com

The Highlands at Dove Mountain | December 2013

#### MARKET CONDITIONS BY PRICE BAND - THE HIGHLANDS AT DOVE MOUNTAIN

	Active Listings	lun-13	lul-13	Close	Months d Sales Sep-13		Nov-13	Current Months of Inventory	Last 3 Month Trend Months of Inventory	Market Conditions
		Juli-13	Jui-13	Aug-13	Эср-13		1101-13		or inventory	
\$1 - 49,999	0	0	0	0	0	0	0	n/a	n/a	n/a
\$50,000 - 74,999	0	0	0	0	0	0	0	n/a	n/a	n/a
\$75,000 - 99,999	0	0	0	0	0	0	0	n/a	n/a	n/a
\$100,000 - 124,999	0	0	0	1	0	0	0	n/a	n/a	n/a
\$125,000 - 149,999	0	0	0	0	0	0	1	0.0	1.0	Seller
\$150,000 - 174,999	1	1	0	0	0	0	0	n/a	n/a	n/a
\$175,000 - 199,999	3	0	1	0	1	0	0	n/a	9.0	Buyer
\$200,000 - 224,999	4	0	1	1	0	1	1	4.0	4.5	Slightly Seller
\$225,000 - 249,999	5	1	2	0	0	1	1	5.0	7.0	Slightly Buyer
\$250,000 - 274,999	3	1	2	0	0	0	1	3.0	8.0	Slightly Buyer
\$275,000 - 299,999	11	0	0	1	1	0	0	n/a	20.0	Buyer
\$300,000 - 349,999	3	0	0	0	0	1	0	n/a	12.0	Buyer
\$350,000 - 399,999	3	3	0	0	0	1	0	n/a	4.0	Seller
\$400,000 - 499,999	2	1	0	0	0	0	0	n/a	n/a	n/a
\$500,000 - 599,999	1	0	0	0	0	0	1	1.0	1.0	Seller
\$600,000 - 699,999	0	0	0	0	0	0	0	n/a	n/a	n/a
\$700,000 - 799,999	0	0	0	0	0	0	0	n/a	n/a	n/a
\$800,000 - 899,999	0	0	0	0	0	0	0	n/a	n/a	n/a
\$900,000 - 999,999	0	0	0	0	0	0	0	n/a	n/a	n/a
\$1,000,000 - and over	0	0	0	0	0	0	0	n/a	n/a	n/a
TOTAL	36	7	6	3	2	4	5	7.2	7.5	Slightly Buyer







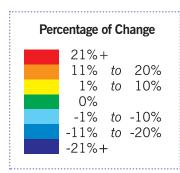
Stephen Woodall | (520) 818-4504 Stephen@TeamWoodall.com | TeamWoodall.com

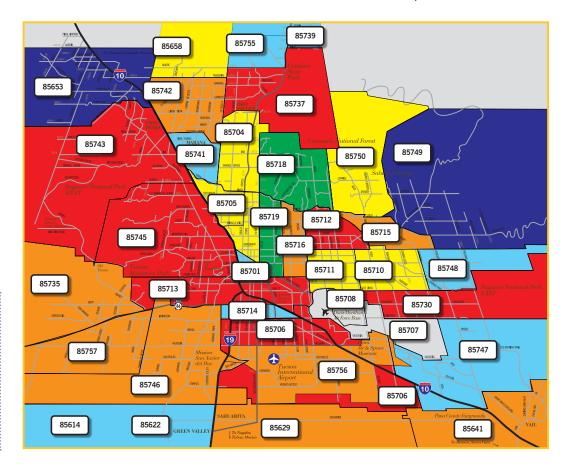
#### The Highlands at Dove Mountain | December 2013

# CHANGE IN MEDIAN SALES PRICE BY ZIP CODE

### NOVEMBER 2012 TO NOVEMBER 2013

This heat map represents the percentage of change in Tucson metro median sales prices from November 2012 to November 2013 by zip code.

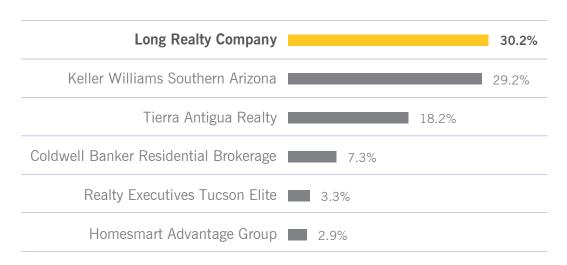




#### MARKET SHARE – TUCSON METRO

Long Realty leads the market in successful real estate sales.

Data Obtained 12/05/2013 from TARMLS using BrokerMetrics software for all closed residential sales volume between 12/01/2012 – 11/30/2013 rounded to the nearest tenth of one percent and deemed to be correct.



The Heritage Highlands Housing Report is comprised of data for residential properties in the subdivisions of Heritage Highlands in the Dove Mountain community. Real Estate remains very localized and market conditions can vary greatly by not only geographic area but also by price range. Please feel free to contact me for a more in-depth analysis.