



Stephen Woodall | (520) 818-4504 Stephen@TeamWoodall.com | TeamWoodall.com

The Highlands at Dove Mountain | January 2014

In the Highlands at Dove Mountain area, December 2013 active inventory was 46, a 2% increase from December 2012. There were 6 closings in December 2013, a 20% increase from December 2012. Months of Inventory was 7.7, down from 9.0 in December 2012. Median price of sold homes was \$288,250 for the month of December 2013, down 2% from December 2012. The Highlands at Dove Mountain area had 1 new property under contract in December 2013, down 89% from December 2012.

CLOSED SALES AND NEW PROPERTIES UNDER CONTRACT – THE HIGHLANDS AT DOVE MOUNTAIN



ACTIVE LISTINGS AND MONTHS OF INVENTORY – THE HIGHLANDS AT DOVE MOUNTAIN





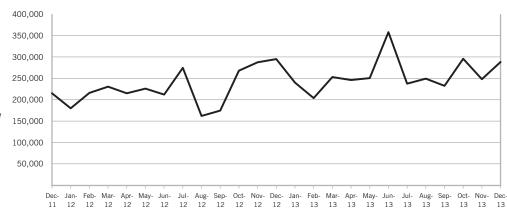


Stephen Woodall | (520) 818-4504 Stephen@TeamWoodall.com | TeamWoodall.com

The Highlands at Dove Mountain | January 2014

MEDIAN PRICE – THE HIGHLANDS AT DOVE MOUNTAIN

This graph represents the median sold home prices over the past two years.



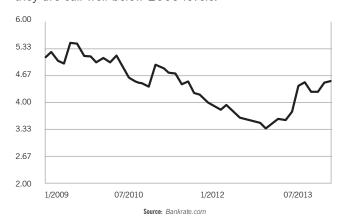
MONTHLY PAYMENT ON A MEDIAN PRICED HOME – THE HIGHLANDS AT DOVE MOUNTAIN

	MO Paymont	Int Data	Modian Price	Year				
2006 \$333.457 6.70%	vio. Payment	IIIL. Kale	ivieulali Frice	Teal				
2012 \$295,000 3.50% 2013 \$288,250 4.25%	\$2,076.41 \$1,258.45 \$1,347.12		. ,					

Source: Residential median sales prices. Data obtained 01/06/2014 from TARMLS using Brokermetrics software. 2006 Monthly payments based on an FHA mortgage with a 3.5% down payment on a median priced home, 2012 and 2013 amounts based on 5% down payment. All data obtained is believed to be reliable, but not guaranteed.

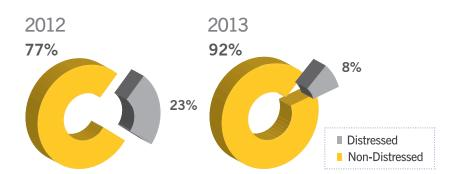
30 YEAR FIXED MORTGAGE RATE

While mortgage rates have increased slightly recently, they are still well below 2009 levels.



DISTRESSED VS. NON-DISTRESSED SALES – THE HIGHLANDS AT DOVE MOUNTAIN

The percentage of property sales that are distressed, meaning bank owned or short sales, for the current year as compared to the same time period last year. A lower percentage of distressed sales can lead to improving market conditions.







Stephen Woodall | (520) 818-4504 Stephen@TeamWoodall.com | TeamWoodall.com

The Highlands at Dove Mountain | January 2014

MARKET CONDITIONS BY PRICE BAND - THE HIGHLANDS AT DOVE MOUNTAIN

	Active Listings	Last 6 Months Closed Sales						Current Months of	Last 3 Month Trend Months	Market Conditions
	_	Jul-13	Aug-13				Dec-13	Inventory	of Inventory	Conditions
\$1 - 49,999	0	0	0	0	0	0	0	n/a	n/a	n/a
\$50,000 - 74,999	0	0	0	0	0	0	0	n/a	n/a	n/a
\$75,000 - 99,999	0	0	0	0	0	0	0	n/a	n/a	n/a
\$100,000 - 124,999	0	0	1	0	0	0	0	n/a	n/a	n/a
\$125,000 - 149,999	0	0	0	0	0	1	0	n/a	0.0	Seller
\$150,000 - 174,999	2	0	0	0	0	0	1	2.0	3.0	Seller
\$175,000 - 199,999	4	1	0	1	0	0	0	n/a	n/a	n/a
\$200,000 - 224,999	5	1	1	0	1	1	0	n/a	6.0	Balanced
\$225,000 - 249,999	6	2	0	0	1	1	0	n/a	7.5	Slightly Buyer
\$250,000 - 274,999	3	2	0	0	0	1	1	3.0	4.0	Seller
\$275,000 - 299,999	11	0	1	1	0	0	2	5.5	13.0	Buyer
\$300,000 - 349,999	5	0	0	0	1	0	1	5.0	6.0	Balanced
\$350,000 - 399,999	3	0	0	0	1	0	0	n/a	7.0	Slightly Buyer
\$400,000 - 499,999	6	0	0	0	0	0	1	6.0	10.0	Buyer
\$500,000 - 599,999	1	0	0	0	0	1	0	n/a	2.0	Seller
\$600,000 - 699,999	0	0	0	0	0	0	0	n/a	n/a	n/a
\$700,000 - 799,999	0	0	0	0	0	0	0	n/a	n/a	n/a
\$800,000 - 899,999	0	0	0	0	0	0	0	n/a	n/a	n/a
\$900,000 - 999,999	0	0	0	0	0	0	0	n/a	n/a	n/a
\$1,000,000 - and over	0	0	0	0	0	0	0	n/a	n/a	n/a
TOTAL	46	6	3	2	4	5	6	7.7	7.0	Slightly Buyer







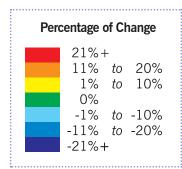
Stephen Woodall | (520) 818-4504 Stephen@TeamWoodall.com | TeamWoodall.com

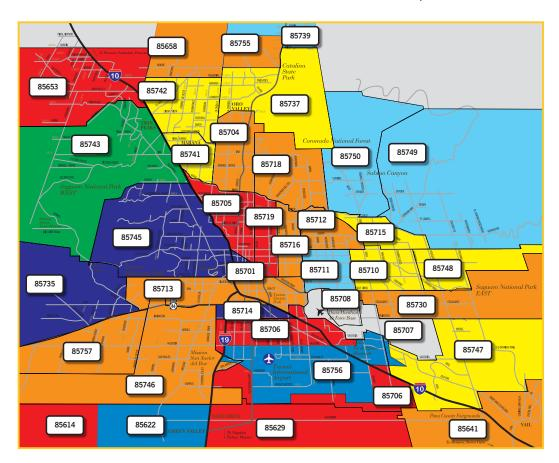
The Highlands at Dove Mountain | January 2014

CHANGE IN MEDIAN SALES PRICE BY ZIP CODE

DECEMBER 2012 TO DECEMBER 2013

This heat map represents the percentage of change in Tucson metro median sales prices from December 2012 to December 2013 by zip code.

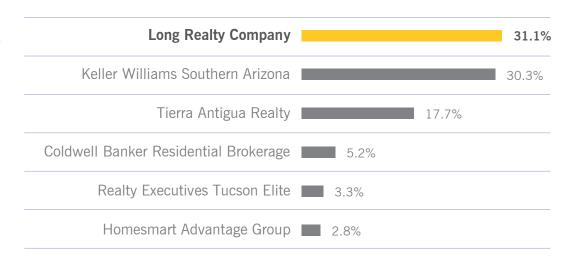




MARKET SHARE – THE HIGHLANDS AT DOVE MOUNTAIN

Long Realty leads the market in successful real estate sales.

Data Obtained 01/06/2014 from TARMLS using BrokerMetrics software for all closed residential sales volume between 01/01/2013 – 12/31/2013 rounded to the nearest tenth of one percent and deemed to be correct.



The Heritage Highlands Housing Report is comprised of data for residential properties in the subdivisions of Heritage Highlands in the Dove Mountain community. Real Estate remains very localized and market conditions can vary greatly by not only geographic area but also by price range. Please feel free to contact me for a more in-depth analysis.