

Stephen Woodall | (520) 818-4504 Stephen@TeamWoodall.com | TeamWoodall.com



Dove Mountain | March 2014

In the Dove Mountain area, February 2014 active inventory was 144, a 14% increase from February 2013. There were 5 closings in February 2014, a 71% decrease from February 2013. Months of Inventory was 28.8, up from 7.4 in February 2013. Median price of sold homes was \$251,000 for the month of February 2014, up 15% from February 2013. The Dove Mountain area had 25 new properties under contract in February 2014, up 47% from February 2013.

CLOSED SALES AND NEW PROPERTIES UNDER CONTRACT – DOVE MOUNTAIN



ACTIVE LISTINGS AND MONTHS OF INVENTORY - DOVE MOUNTAIN



Properties under contract and Home Sales data is based on information obtained from the TARMLS using Brokermetrics software. All data obtained 03/05/2014 is believed to be reliable, but not guaranteed.





Stephen Woodall | (520) 818-4504 Stephen@TeamWoodall.com | TeamWoodall.com

Dove Mountain | March 2014

MEDIAN SOLD PRICE AND MEDIAN LISTED PRICE – DOVE MOUNTAIN



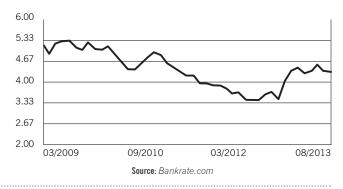
MONTHLY PAYMENT ON A MEDIAN PRICED HOME – DOVE MOUNTAIN

Year	Median Price	Int. Rate	MO. Payment
2006	\$249,591	6.14%	\$1,443.01
2013	\$218,000	3.50%	\$929.97
2014	\$251,000	4.25%	\$1,173.03

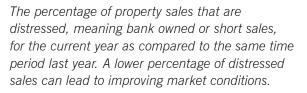
Source: Residential median sales prices. Data obtained 03/05/2014 from TARMLS using Brokermetrics software. Monthly payments based on a 5% down payment on a median priced home. All data obtained is believed to be reliable, but not guaranteed.

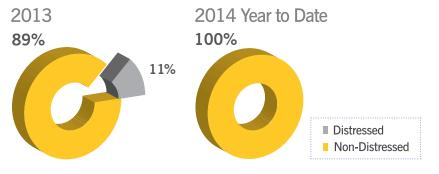
30 YEAR FIXED MORTGAGE RATE

While mortgage rates have increased slightly recently, they are still well below 2009 levels.



DISTRESSED VS. NON-DISTRESSED SALES – DOVE MOUNTAIN









Stephen Woodall | (520) 818-4504 Stephen@TeamWoodall.com | TeamWoodall.com

Dove Mountain | March 2014

MARKET CONDITIONS BY PRICE BAND - DOVE MOUNTAIN

	Active Listings	Last 6 Months Closed Sales						Last 3 Month Trend Months	Market Conditions	
			Sep-13	Oct-13	Nov-13	Dec-13	3 Jan-14 Feb-14 Inventor	Inventory	of Inventory	
\$1 - 49,999	0	0	0	0	0	0	0	n/a	n/a	n/a
\$50,000 - 74,999	0	0	0	0	0	0	0	n/a	n/a	n/a
\$75,000 - 99,999	0	0	0	0	0	0	0	n/a	n/a	n/a
\$100,000 - 124,999	0	0	0	0	0	0	0	n/a	n/a	n/a
\$125,000 - 149,999	1	0	0	1	0	0	0	n/a	n/a	n/a
\$150,000 - 174,999	4	2	0	1	5	0	0	n/a	2.2	Seller
\$175,000 - 199,999	10	1	0	2	0	1	0	n/a	23.0	Buyer
\$200,000 - 224,999	4	2	2	1	0	0	1	4.0	14.0	Buyer
\$225,000 - 249,999	16	3	3	2	5	3	1	16.0	6.0	Balanced
\$250,000 - 274,999	12	1	1	1	2	3	1	12.0	5.7	Balanced
\$275,000 - 299,999	20	2	1	0	3	0	2	10.0	11.8	Buyer
\$300,000 - 349,999	11	1	2	0	4	1	0	n/a	6.2	Balanced
\$350,000 - 399,999	8	0	4	2	0	0	0	n/a	n/a	n/a
\$400,000 - 499,999	13	1	1	1	2	2	0	n/a	9.0	Buyer
\$500,000 - 599,999	7	0	1	1	1	2	0	n/a	6.3	Balanced
\$600,000 - 699,999	4	0	1	0	2	0	0	n/a	7.0	Slightly Buyer
\$700,000 - 799,999	5	1	0	0	0	0	0	n/a	n/a	n/a
\$800,000 - 899,999	2	0	0	0	0	0	0	n/a	n/a	n/a
\$900,000 - 999,999	2	0	0	0	0	0	0	n/a	n/a	n/a
\$1,000,000 - and over	25	1	1	0	1	1	0	n/a	35.5	Buyer
TOTAL	144	15	17	12	25	13	5	28.8	9.6	Buyer

Seller's Market	Slight Seller's Market	Balanced Market	Slight Buyer's Market	Buyer's Market

Statistics based on information obtained from TARMLS and using Brokermetrics software on 03/05/2014.

3 month trend in months of inventory is the average of closed sales and active listing data from 12/01/2013 - 2/28/2014. Information is believed to be reliable, but not guaranteed.





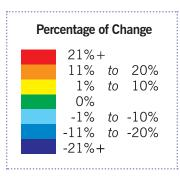
Stephen Woodall | (520) 818-4504 Stephen@TeamWoodall.com | TeamWoodall.com

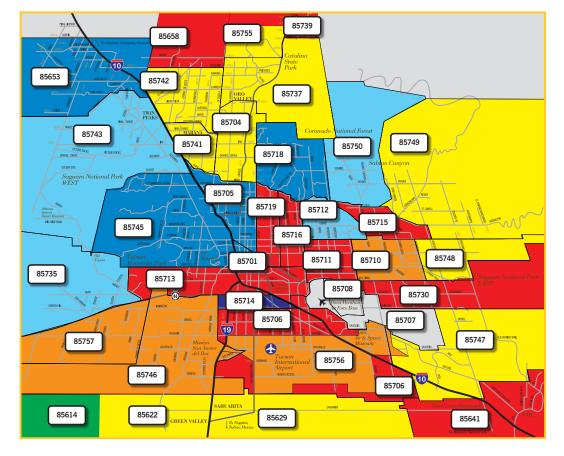
Dove Mountain | March 2014

CHANGE IN MEDIAN SALES PRICE BY ZIP CODE

FEBRUARY 2013 TO FEBRUARY 2014

This heat map represents the percentage of change in Tucson metro median sales prices from February 2013 to February 2014 by zip code.

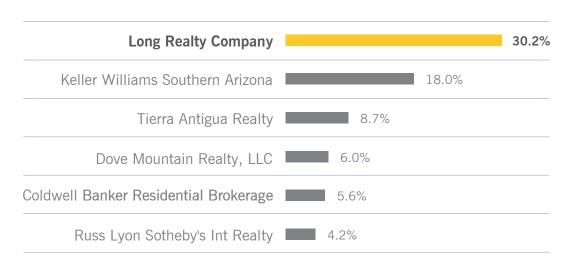




MARKET SHARE – DOVE MOUNTAIN

Long Realty leads the market in successful real estate sales.

Data Obtained 03/05/2014 from TARMLS using Broker/Metrics software for all closed residential sales volume between 03/01/2013 – 02/28/2014 rounded to the nearest tenth of one percent and deemed to be correct.



The Dove Mountain Housing Report is comprised of data for residential properties in the community of Dove Mountain. Real Estate remains very localized and market conditions can vary greatly by not only geographic area but also by price range. Please feel free to contact me for a more in-depth analysis.