



Stephen Woodall | (520) 818-4504 Stephen@TeamWoodall.com | TeamWoodall.com

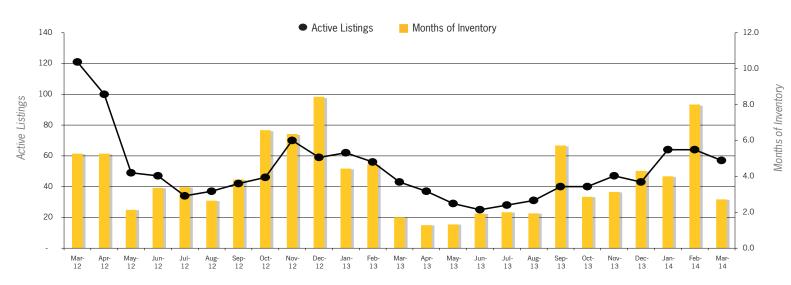
Sun City Oro Valley | April 2014

In the Sun City Oro Valley area, March 2014 active inventory was 57, a 33% increase from March 2013. There were 21 closings in March 2014, a 16% decrease from March 2013. Months of Inventory was 2.7, up from 1.7 in March 2013. Median price of sold homes was \$202,000 for the month of March 2014, up 9% from March 2013. The Sun City Oro Valley area had 20 new properties under contract in March 2014, down 41% from March 2013.

CLOSED SALES AND NEW PROPERTIES UNDER CONTRACT – SUN CITY ORO VALLEY



ACTIVE LISTINGS AND MONTHS OF INVENTORY - SUN CITY ORO VALLEY



Properties under contract and Home Sales data is based on information obtained from the TARMLS using Brokermetrics software.

All data obtained 04/03/2014 is believed to be reliable, but not guaranteed.





Stephen Woodall | (520) 818-4504 Stephen@TeamWoodall.com | TeamWoodall.com

Sun City Oro Valley | April 2014

MEDIAN SOLD PRICE AND MEDIAN LISTED PRICE - SUN CITY ORO VALLEY



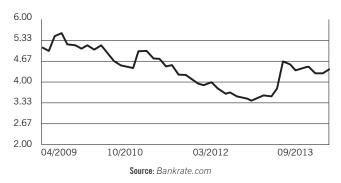
MONTHLY PAYMENT ON A MEDIAN PRICED HOME – SUN CITY ORO VALLEY

Year	Median Price	Int. Rate	MO. Payment
2006	\$331,200	6.14%	\$1,914.84
2013	\$185,000	3.75%	\$813.93
2014	\$202,000	4.50%	\$972.33

Source: Residential median sales prices. Data obtained 04/03/2014 from TARMLS using Brokermetrics software. Monthly payments based on a 5% down payment on a median priced home. All data obtained is believed to be reliable, but not guaranteed.

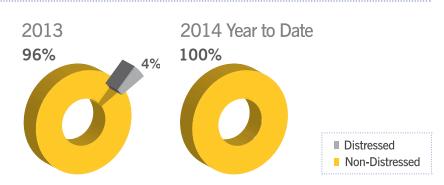
30 YEAR FIXED MORTGAGE RATE

While mortgage rates have increased slightly recently, they are still well below 2009 levels.



DISTRESSED VS. NON-DISTRESSED SALES – SUN CITY ORO VALLEY

The percentage of property sales that are distressed, meaning bank owned or short sales, for the current year as compared to the same time period last year. A lower percentage of distressed sales can lead to improving market conditions.







Stephen Woodall | (520) 818-4504 Stephen@TeamWoodall.com | TeamWoodall.com

Sun City Oro Valley | April 2014

MARKET CONDITIONS BY PRICE BAND - SUN CITY ORO VALLEY

	Active Listings	••••••	•		ast 6 Months Closed Sales			Current Months of Inventory	Last 3 Month Trend Months of Inventory	Market Conditions
	•	Oct-13	Nov-13				Mar-14			
\$1 - 49,999	0	0	0	0	0	0	0	n/a	n/a	n/a
\$50,000 - 74,999	0	0	0	0	0	0	0	n/a	n/a	n/a
\$75,000 - 99,999	0	0	0	0	0	0	0	n/a	n/a	n/a
\$100,000 - 124,999	0	0	0	0	0	0	0	n/a	n/a	n/a
\$125,000 - 149,999	0	0	0	0	0	0	2	n/a	n/a	Seller
\$150,000 - 174,999	6	0	3	1	1	2	1	6.0	4.3	Slightly Seller
\$175,000 - 199,999	18	4	1	2	4	3	7	2.6	3.7	Seller
\$200,000 - 224,999	18	0	2	5	4	1	5	3.6	5.9	Balanced
\$225,000 - 249,999	3	3	6	0	3	0	3	1.0	3.3	Seller
\$250,000 - 274,999	6	1	0	1	0	0	2	3.0	7.0	Slightly Buyer
\$275,000 - 299,999	3	4	1	0	1	0	0	n/a	12.0	Buyer
\$300,000 - 349,999	3	0	2	0	2	1	0	n/a	3.0	Seller
\$350,000 - 399,999	0	2	0	1	1	1	1	n/a	0.7	Seller
\$400,000 - 499,999	0	0	0	0	0	0	0	n/a	n/a	n/a
\$500,000 - 599,999	0	0	0	0	0	0	0	n/a	n/a	n/a
\$600,000 - 699,999	0	0	0	0	0	0	0	n/a	n/a	n/a
\$700,000 - 799,999	0	0	0	0	0	0	0	n/a	n/a	n/a
\$800,000 - 899,999	0	0	0	0	0	0	0	n/a	n/a	n/a
\$900,000 - 999,999	0	0	0	0	0	0	0	n/a	n/a	n/a
\$1,000,000 - and over	0	0	0	0	0	0	0	n/a	n/a	n/a
TOTAL	57	14	15	10	16	8	21	2.7	4.1	Slightly Seller







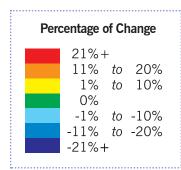
Stephen Woodall | (520) 818-4504 Stephen@TeamWoodall.com | TeamWoodall.com

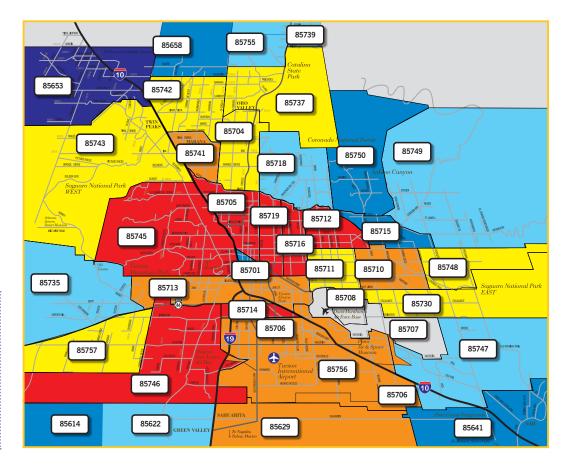
Sun City Oro Valley | April 2014

CHANGE IN MEDIAN SALES PRICE BY ZIP CODE

MARCH 2013 TO MARCH 2014

This heat map represents the percentage of change in Tucson metro median sales prices from March 2013 to March 2014 by zip code.

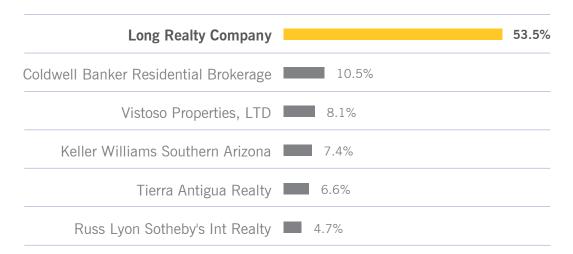




MARKET SHARE – SUN CITY ORO VALLEY

Long Realty leads the market in successful real estate sales.

Data Obtained 04/03/2014 from TARMLS using BrokerMetrics software for all closed residential sales volume between 04/01/2013 – 03/31/2014 rounded to the nearest tenth of one percent and deemed to be correct.



The Sun City Oro Valley Housing Report is comprised of data for residential properties in subdivisions of Sun City Vistoso in Oro Valley. Real Estate remains very localized and market conditions can vary greatly by not only geographic area but also by price range. Please feel free to contact me for a more in-depth analysis.