

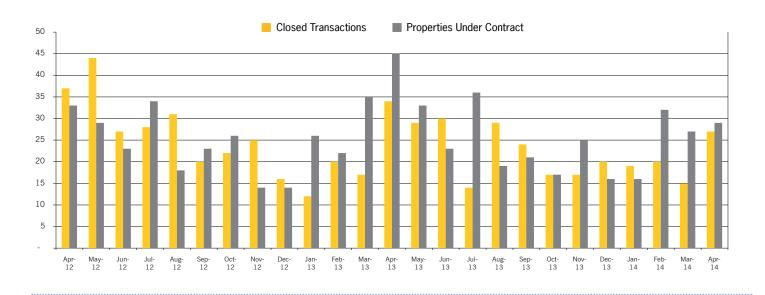


Stephen Woodall | (520) 818-4504 Stephen@TeamWoodall.com | TeamWoodall.com

#### Rancho Vistoso | May 2014

In the Rancho Vistoso area, April 2014 active inventory was 143, a 22% increase from April 2013. There were 27 closings in April 2014, a 21% decrease from April 2013. Months of Inventory was 5.3, up from 3.4 in April 2013. Median price of sold homes was \$271,695 for the month of April 2014, up 17% from April 2013. The Rancho Vistoso area had 29 new properties under contract in April 2014, down 36% from April 2013.

#### CLOSED SALES AND NEW PROPERTIES UNDER CONTRACT – RANCHO VISTOSO



#### ACTIVE LISTINGS AND MONTHS OF INVENTORY - RANCHO VISTOSO



Properties under contract and Home Sales data is based on information obtained from the TARMLS using Brokermetrics software.

All data obtained 05/05/2014 is believed to be reliable, but not guaranteed.





Stephen Woodall | (520) 818-4504 Stephen@TeamWoodall.com | TeamWoodall.com

Rancho Vistoso | May 2014

#### MEDIAN SOLD PRICE AND MEDIAN LISTED PRICE - RANCHO VISTOSO



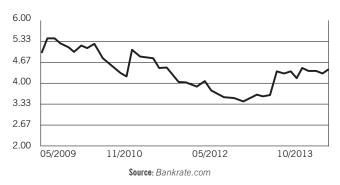
# MONTHLY PAYMENT ON A MEDIAN PRICED HOME – RANCHO VISTOSO

Year	Median Price	Int. Rate	MO. Payment
2006	\$375,000	6.140%	\$2,168.07
2013	\$231,700	3.500%	\$988.41
2014	\$271,695	4.375%	\$1,288.71

**Source:** Residential median sales prices. Data obtained 05/05/2014 from TARMLS using Brokermetrics software. Monthly payments based on a 5% down payment on a median priced home. All data obtained is believed to be reliable, but not guaranteed.

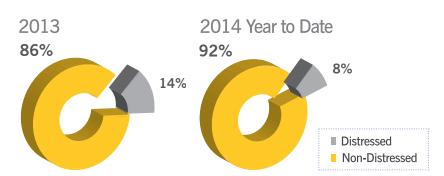
#### 30 YEAR FIXED MORTGAGE RATE

While mortgage rates have increased slightly recently, they are still well below 2009 levels.



#### DISTRESSED VS. NON-DISTRESSED SALES – RANCHO VISTOSO

The percentage of property sales that are distressed, meaning bank owned or short sales, for the current year as compared to the same time period last year. A lower percentage of distressed sales can lead to improving market conditions.







Stephen Woodall | (520) 818-4504 Stephen@TeamWoodall.com | TeamWoodall.com

Rancho Vistoso | May 2014

#### MARKET CONDITIONS BY PRICE BAND - RANCHO VISTOSO

	Active Listings			Close	Month d Sales		Current Months of Inventory	Last 3 Month Trend Months of Inventory	Market Conditions	
		Nov-13	Dec-13	Jan-14	Feb-14 Mar-14	Apr-14				
\$1 - 49,999	0	0	0	0	0	0	0	n/a	n/a	n/a
\$50,000 - 74,999	0	0	0	0	0	0	0	n/a	n/a	n/a
\$75,000 - 99,999	0	0	0	0	0	0	0	n/a	n/a	n/a
\$100,000 - 124,999	0	0	1	0	0	0	0	n/a	n/a	n/a
\$125,000 - 149,999	1	0	0	0	1	0	0	n/a	4.0	Seller
\$150,000 - 174,999	2	0	1	2	1	1	0	n/a	2.0	Seller
\$175,000 - 199,999	8	4	2	0	2	5	2	4.0	3.1	Seller
\$200,000 - 224,999	16	0	2	2	2	1	6	2.7	4.7	Slightly Seller
\$225,000 - 249,999	21	5	3	4	4	3	4	5.3	5.8	Balanced
\$250,000 - 274,999	8	3	1	3	3	3	3	2.7	2.9	Seller
\$275,000 - 299,999	13	3	4	1	2	1	3	4.3	5.8	Balanced
\$300,000 - 349,999	17	2	0	1	2	1	1	17.0	11.3	Buyer
\$350,000 - 399,999	11	1	0	2	0	1	1	11.0	16.5	Buyer
\$400,000 - 499,999	9	0	4	1	1	0	2	4.5	12.0	Buyer
\$500,000 - 599,999	6	0	1	2	2	0	0	n/a	8.0	Slightly Buyer
\$600,000 - 699,999	1	0	1	0	0	0	2	0.5	3.5	Seller
\$700,000 - 799,999	5	0	0	1	0	0	0	n/a	n/a	n/a
\$800,000 - 899,999	1	0	0	0	0	0	1	1.0	3.0	Seller
\$900,000 - 999,999	2	0	0	0	0	0	1	2.0	5.0	Balanced
\$1,000,000 - and over	22	0	0	0	1	0	1	22.0	36.5	Buyer
TOTAL	143	18	20	19	21	16	27	5.3	6.9	Slightly Buyer







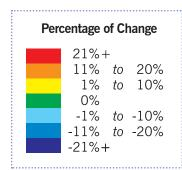
Stephen Woodall | (520) 818-4504 Stephen@TeamWoodall.com | TeamWoodall.com

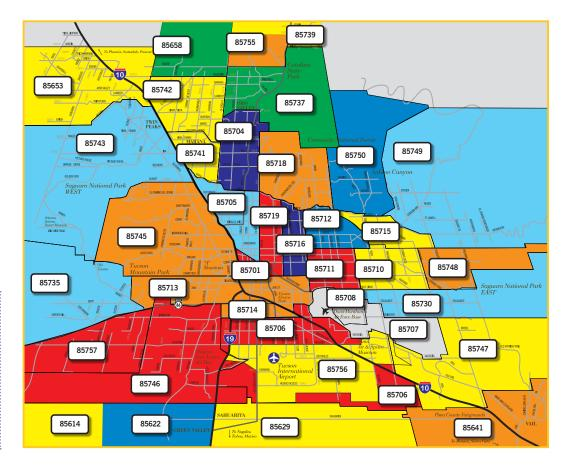
#### Rancho Vistoso | May 2014

# CHANGE IN MEDIAN SALES PRICE BY ZIP CODE

#### APRIL 2013 TO APRIL 2014

This heat map represents the percentage of change in Tucson metro median sales prices from April 2013 to April 2014 by zip code.

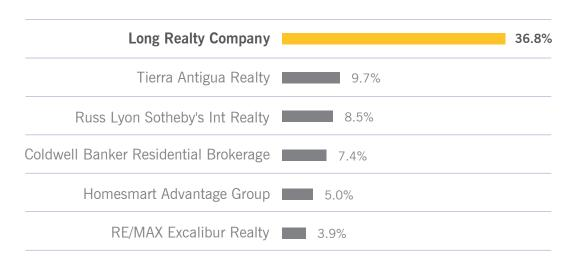




### MARKET SHARE – RANCHO VISTOSO

Long Realty leads the market in successful real estate sales.

Data Obtained 05/05/2014 from TARMLS using BrokerMetrics software for all closed residential sales volume between 05/01/2013 – 04/30/2014 rounded to the nearest tenth of one percent and deemed to be correct.



The Rancho Vistoso Housing Report is comprised of data for residential properties in the community of Rancho Vistoso in Oro Valley. Real Estate remains very localized and market conditions can vary greatly by not only geographic area but also by price range. Please feel free to contact me for a more in-depth analysis.