

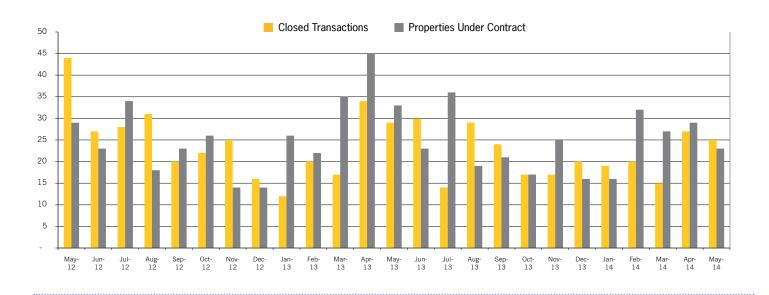


Stephen Woodall | (520) 818-4504 Stephen@TeamWoodall.com | TeamWoodall.com

Rancho Vistoso | June 2014

In the Rancho Vistoso area, May 2014 active inventory was 148, a 38% increase from May 2013. There were 25 closings in May 2014, a 14% decrease from May 2013. Months of Inventory was 5.9, up from 3.7 in May 2013. Median price of sold homes was \$267,000 for the month of May 2014, up 17% from May 2013. The Rancho Vistoso area had 23 new properties under contract in May 2014, down 30% from May 2013.

CLOSED SALES AND NEW PROPERTIES UNDER CONTRACT - RANCHO VISTOSO



ACTIVE LISTINGS AND MONTHS OF INVENTORY – RANCHO VISTOSO



Properties under contract and Home Sales data is based on information obtained from the TARMLS using Brokermetrics software.

All data obtained 06/04/2014 is believed to be reliable, but not guaranteed.





Stephen Woodall | (520) 818-4504 Stephen@TeamWoodall.com | TeamWoodall.com

Rancho Vistoso | June 2014

MEDIAN SOLD PRICE AND MEDIAN LISTED PRICE - RANCHO VISTOSO



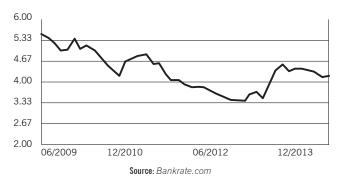
MONTHLY PAYMENT ON A MEDIAN PRICED HOME – RANCHO VISTOSO

Year	Median Price	Int. Rate	MO. Payment
2006	\$375,000	6.140%	\$2,168.07
2013	\$229,000	3.500%	\$976.90
2014	\$267,000	4.250%	\$1,247.81

Source: Residential median sales prices. Data obtained 06/04/2014 from TARMLS using Brokermetrics software. Monthly payments based on a 5% down payment on a median priced home. All data obtained is believed to be reliable, but not guaranteed.

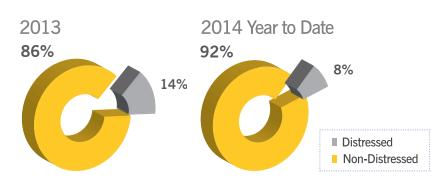
30 YEAR FIXED MORTGAGE RATE

While mortgage rates have increased slightly recently, they are still well below 2009 levels.



DISTRESSED VS. NON-DISTRESSED SALES – RANCHO VISTOSO

The percentage of property sales that are distressed, meaning bank owned or short sales, for the current year as compared to the same time period last year. A lower percentage of distressed sales can lead to improving market conditions.







Stephen Woodall | (520) 818-4504 Stephen@TeamWoodall.com | TeamWoodall.com

Rancho Vistoso | June 2014

MARKET CONDITIONS BY PRICE BAND - RANCHO VISTOSO

	Active Listings	Dec-13	lan₌1⊿	Close	Months d Sales Mar-14		May-14	Current Months of Inventory	Last 3 Month Trend Months of Inventory	Market Conditions
		DCC 10	Juli 14	TCD 14	Widi 14	πρι 14	iviay 14		or inventory	
\$1 - 49,999	0	0	0	0	0	0	0	n/a	n/a	n/a
\$50,000 - 74,999	0	0	0	0	0	0	0	n/a	n/a	n/a
\$75,000 - 99,999	0	0	0	0	0	0	0	n/a	n/a	n/a
\$100,000 - 124,999	0	1	0	0	0	0	0	n/a	n/a	n/a
\$125,000 - 149,999	2	0	0	1	0	1	0	n/a	5.0	Balanced
\$150,000 - 174,999	2	1	2	1	1	0	0	n/a	4.0	Seller
\$175,000 - 199,999	7	2	0	2	5	2	3	2.3	2.5	Seller
\$200,000 - 224,999	13	2	2	2	1	6	2	6.5	4.9	Slightly Seller
\$225,000 - 249,999	23	3	4	4	3	4	4	5.8	6.1	Balanced
\$250,000 - 274,999	12	1	3	3	3	3	5	2.4	2.6	Seller
\$275,000 - 299,999	10	4	1	2	1	3	2	5.0	5.5	Balanced
\$300,000 - 349,999	21	0	1	2	1	1	5	4.2	7.7	Slightly Buyer
\$350,000 - 399,999	14	0	2	0	1	1	1	14.0	13.0	Buyer
\$400,000 - 499,999	8	4	1	1	0	2	1	8.0	9.7	Buyer
\$500,000 - 599,999	5	1	2	2	0	0	1	5.0	16.0	Buyer
\$600,000 - 699,999	2	1	0	0	0	2	0	n/a	2.5	Seller
\$700,000 - 799,999	4	0	1	0	0	0	0	n/a	n/a	n/a
\$800,000 - 899,999	2	0	0	0	0	1	0	n/a	3.0	Seller
\$900,000 - 999,999	4	0	0	0	0	1	1	4.0	4.0	Seller
\$1,000,000 - and over	19	0	0	1	0	1	0	n/a	67.0	Buyer
TOTAL	148	20	19	21	16	28	25	5.9	6.4	Balanced







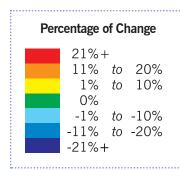
Stephen Woodall | (520) 818-4504 Stephen@TeamWoodall.com | TeamWoodall.com

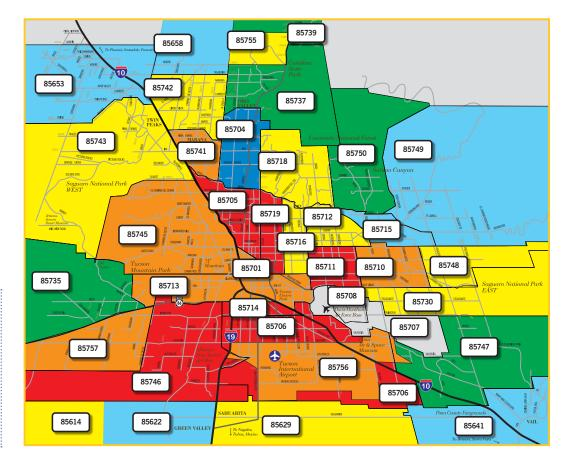
Rancho Vistoso | June 2014

CHANGE IN MEDIAN SALES PRICE BY ZIP CODE

MAR-MAY 2013 TO MAR-MAY 2014

This heat map represents the percentage of change in Tucson metro median sales prices from March-May 2013 to March-May 2014 by zip code.

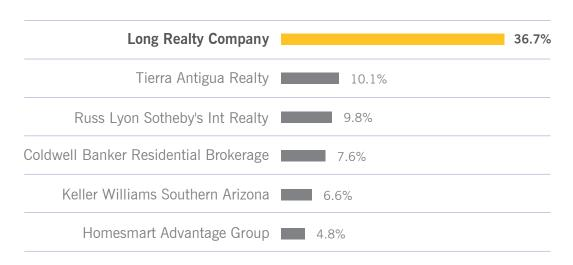




MARKET SHARE – RANCHO VISTOSO

Long Realty leads the market in successful real estate sales.

Data Obtained 06/04/2014 from TARMLS using BrokerMetrics software for all closed residential sales volume between 06/01/2013 – 05/31/2014 rounded to the nearest tenth of one percent and deemed to be correct.



The Rancho Vistoso Housing Report is comprised of data for residential properties in the community of Rancho Vistoso in Oro Valley. Real Estate remains very localized and market conditions can vary greatly by not only geographic area but also by price range. Please feel free to contact me for a more in-depth analysis.