



Stephen Woodall | (520) 818-4504 Stephen@TeamWoodall.com | TeamWoodall.com

Continental Ranch | July 2014

In the Continental Ranch area, June 2014 active inventory was 70, an 84% increase from June 2013. There were 16 closings in June 2014, a 50% decrease from June 2013. Months of Inventory was 4.4, up from 1.2 in June 2013. Median price of sold homes was \$172,000 for the month of June 2014, down 3% from June 2013. The Continental Ranch area had 22 new properties under contract in June 2014, down 21% from June 2013.

CLOSED SALES & NEW PROPERTIES UNDER CONTRACT – CONTINENTAL RANCH



ACTIVE LISTINGS AND MONTHS OF INVENTORY - CONTINENTAL RANCH



Properties under contract and Home Sales data is based on information obtained from the TARMLS using Brokermetrics software.

All data obtained 07/03/2014 is believed to be reliable, but not guaranteed.





Stephen Woodall | (520) 818-4504 Stephen@TeamWoodall.com | TeamWoodall.com

Continental Ranch | July 2014

MEDIAN SOLD PRICE AND MEDIAN LISTED PRICE – CONTINENTAL RANCH



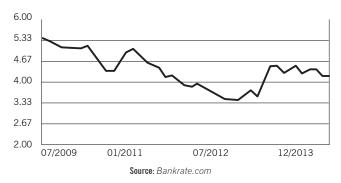
MONTHLY PAYMENT ON A MEDIAN PRICED HOME – CONTINENTAL RANCH

Year	Median Price	Int. Rate	MO. Payment
2006	\$230,000	6.140%	\$1,329.75
2013	\$176,750	4.125%	\$813.79
2014	\$172,000	4.250%	\$803.83

Source: Residential median sales prices. Data obtained 07/03/2014 from TARMLS using Brokermetrics software. Monthly payments based on a 5% down payment on a median priced home. All data obtained is believed to be reliable, but not guaranteed.

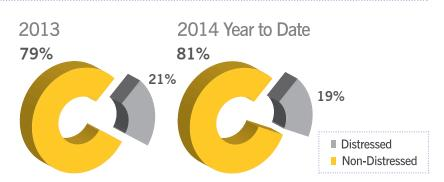
30 YEAR FIXED MORTGAGE RATE

While mortgage rates have increased slightly recently, they are still well below 2009 levels.



DISTRESSED VS. NON-DISTRESSED SALES – CONTINENTAL RANCH

The percentage of property sales that are distressed, meaning bank owned or short sales, for the current year as compared to the same time period last year. A lower percentage of distressed sales can lead to improving market conditions.







Stephen Woodall | (520) 818-4504 Stephen@TeamWoodall.com | TeamWoodall.com

Continental Ranch | July 2014

MARKET CONDITIONS BY PRICE BAND - CONTINENTAL RANCH

	Active Listings	lan-14	Feh-14	Close	Month d Sales		lun-14	Current Months of Inventory	Last 3 Month Trend Months of Inventory	Market Conditions
<u> </u>					, (p. 1)					
\$1 - 49,999	0	0	0	0	0	0	0	n/a	n/a	n/a
\$50,000 - 74,999	0	0	0	0	0	0	0	n/a	n/a	n/a
\$75,000 - 99,999	0	0	0	0	0	0	0	n/a	n/a	n/a
\$100,000 - 124,999	0	0	1	1	0	0	0	n/a	n/a	n/a
\$125,000 - 149,999	4	0	3	2	6	1	2	2.0	1.3	Seller
\$150,000 - 174,999	23	4	3	5	6	7	7	3.3	3.1	Seller
\$175,000 - 199,999	15	2	3	9	7	4	2	7.5	3.9	Seller
\$200,000 - 224,999	10	2	0	2	6	3	3	3.3	2.6	Seller
\$225,000 - 249,999	6	0	1	2	1	1	0	n/a	12.0	Buyer
\$250,000 - 274,999	5	0	3	1	1	2	1	5.0	3.5	Seller
\$275,000 - 299,999	7	0	1	1	4	0	1	7.0	3.2	Seller
\$300,000 - 349,999	0	0	0	0	0	0	0	n/a	n/a	n/a
\$350,000 - 399,999	0	0	0	0	0	0	0	n/a	n/a	n/a
\$400,000 - 499,999	0	0	0	0	0	0	0	n/a	n/a	n/a
\$500,000 - 599,999	0	0	0	0	0	0	0	n/a	n/a	n/a
\$600,000 - 699,999	0	0	0	0	0	0	0	n/a	n/a	n/a
\$700,000 - 799,999	0	0	0	0	0	0	0	n/a	n/a	n/a
\$800,000 - 899,999	0	0	0	0	0	0	0	n/a	n/a	n/a
\$900,000 - 999,999	0	0	0	0	0	0	0	n/a	n/a	n/a
\$1,000,000 - and over	0	0	0	0	0	0	0	n/a	n/a	n/a
TOTAL	70	8	15	23	31	18	16	4.4	3.2	Seller







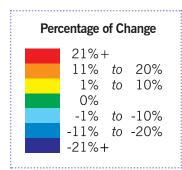
Stephen Woodall | (520) 818-4504 Stephen@TeamWoodall.com | TeamWoodall.com

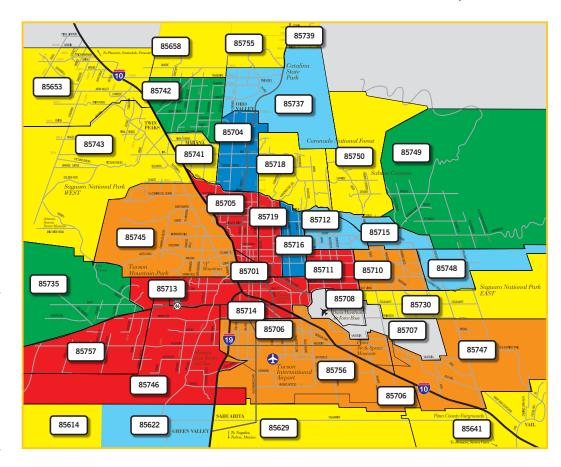
Continental Ranch | July 2014

CHANGE IN MEDIAN SALES PRICE BY ZIP CODE

APR-JUN 2013 TO APR-JUN 2014

This heat map represents the percentage of change in Tucson metro median sales prices from April-June 2013 to April-June 2014 by zip code.

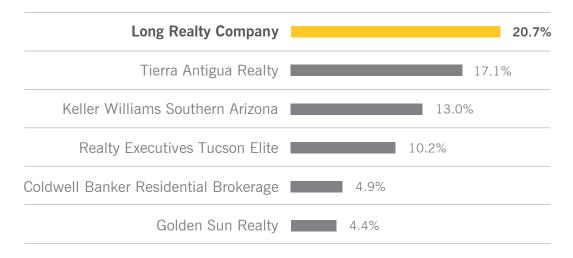




MARKET SHARE – CONTINENTAL RANCH

Long Realty leads the market in successful real estate sales.

Data Obtained 07/03/2014 from TARMLS using BrokerMetrics software for all closed residential sales volume between 07/01/2013 – 06/30/2014 rounded to the nearest tenth of one percent and deemed to be correct.



The Continental Ranch Housing Report is comprised of data for residential properties in the Community of Continental Ranch. Real Estate remains very localized and market conditions can vary greatly by not only geographic area but also by price range. Please feel free to contact me for a more in-depth analysis.