



Stephen Woodall | (520) 818-4504 Stephen@TeamWoodall.com | TeamWoodall.com

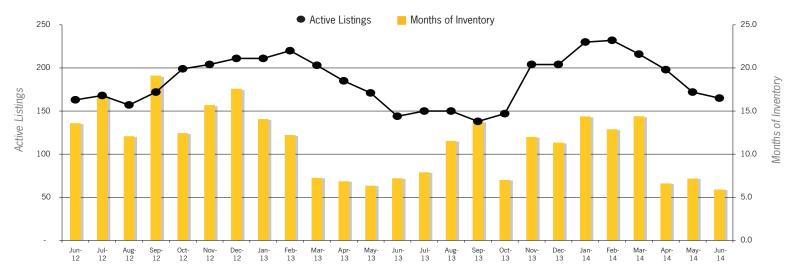
#### SaddleBrooke | July 2014

In the SaddleBrooke area, June 2014 active inventory was 165, a 15% increase from June 2013. There were 28 closings in June 2014, a 40% increase from June 2013. Months of Inventory was 5.9, down from 7.2 in June 2013. Median price of sold homes was \$304,500 for the month of June 2014, down 5% from June 2013. The SaddleBrooke area had 19 new properties under contract in June 2014, down 10% from June 2013.

#### CLOSED SALES AND NEW PROPERTIES UNDER CONTRACT - SADDLEBROOKE



#### ACTIVE LISTINGS AND MONTHS OF INVENTORY - SADDLEBROOKE



Properties under contract and Home Sales data is based on information obtained from the TARMLS using Brokermetrics software.

All data obtained 07/03/2014 is believed to be reliable, but not guaranteed.

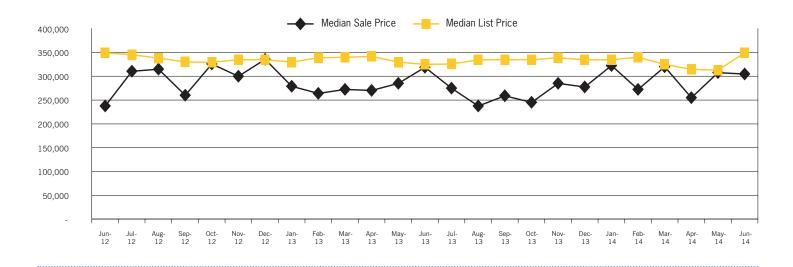




Stephen Woodall | (520) 818-4504 Stephen@TeamWoodall.com | TeamWoodall.com

SaddleBrooke | July 2014

#### MEDIAN SOLD PRICE AND MEDIAN LISTED PRICE - SADDLEBROOKE



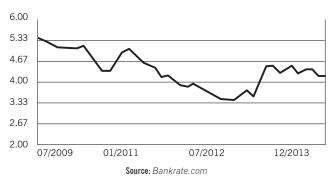
#### MONTHLY PAYMENT ON A MEDIAN PRICED HOME – SADDLEBROOKE

Year	Median Price	Int. Rate	MO. Payment
2006	\$187,900	6.140%	\$1,086.35
2013	\$319,000	4.125%	\$1,468.73
2014	\$304,500	4.250%	\$1,423.06

**Source:** Residential median sales prices. Data obtained 07/03/2014 from TARMLS using Brokermetrics software. Monthly payments based on a 5% down payment on a median priced home. All data obtained is believed to be reliable, but not guaranteed.

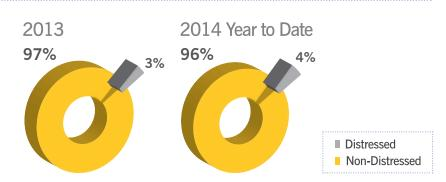
#### 30 YEAR FIXED MORTGAGE RATE

While mortgage rates have increased slightly recently, they are still well below 2009 levels.



#### DISTRESSED VS. NON-DISTRESSED SALES – SADDLEBROOKE

The percentage of property sales that are distressed, meaning bank owned or short sales, for the current year as compared to the same time period last year. A lower percentage of distressed sales can lead to improving market conditions.







Stephen Woodall | (520) 818-4504 Stephen@TeamWoodall.com | TeamWoodall.com

SaddleBrooke | July 2014

#### MARKET CONDITIONS BY PRICE BAND - SADDLEBROOKE

	Active Listings				Month d Sales		Лау-14 Jun-14	Current Months of Inventory	Last 3 Month Trend Months of Inventory	Market Conditions
		Jan-14	1 Feb-14	Mar-14	4 Apr-14	May-14				
\$1 - 49,999	0	0	0	0	0	0	0	n/a	n/a	n/a
\$50,000 - 74,999	0	0	0	0	0	0	0	n/a	n/a	n/a
\$75,000 - 99,999	0	0	0	0	0	0	0	n/a	n/a	n/a
\$100,000 - 124,999	0	0	0	0	0	0	0	n/a	n/a	n/a
\$125,000 - 149,999	0	0	0	0	0	0	0	n/a	n/a	n/a
\$150,000 - 174,999	3	1	1	1	1	2	1	3.0	2.0	Seller
\$175,000 - 199,999	16	0	0	2	3	0	5	3.2	6.1	Balanced
\$200,000 - 224,999	9	0	4	1	3	6	2	4.5	3.3	Seller
\$225,000 - 249,999	8	2	3	0	7	2	1	8.0	2.8	Seller
\$250,000 - 274,999	16	1	1	1	2	1	1	16.0	13.3	Buyer
\$275,000 - 299,999	14	2	3	2	2	2	3	4.7	6.6	Slightly Buyer
\$300,000 - 349,999	26	4	0	2	5	4	6	4.3	5.9	Balanced
\$350,000 - 399,999	20	4	0	2	1	4	2	10.0	9.3	Buyer
\$400,000 - 499,999	24	0	2	3	3	3	4	6.0	7.5	Slightly Buyer
\$500,000 - 599,999	17	2	2	0	3	0	1	17.0	13.3	Buyer
\$600,000 - 699,999	8	1	0	1	0	0	1	8.0	23.0	Buyer
\$700,000 - 799,999	2	1	0	0	0	1	0	n/a	4.0	Seller
\$800,000 - 899,999	2	0	2	0	0	0	1	2.0	6.0	Balanced
\$900,000 - 999,999	0	0	0	0	0	0	0	n/a	n/a	n/a
\$1,000,000 - and over	0	0	0	0	0	0	0	n/a	n/a	n/a
TOTAL	165	18	18	15	30	25	28	5.9	6.4	Balanced







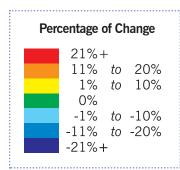
Stephen Woodall | (520) 818-4504 Stephen@TeamWoodall.com | TeamWoodall.com

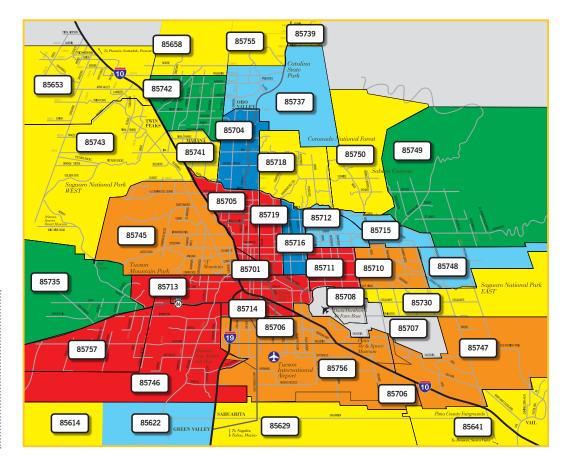
#### SaddleBrooke | July 2014

# CHANGE IN MEDIAN SALES PRICE BY ZIP CODE

#### APR-JUN 2013 TO APR-JUN 2014

This heat map represents the percentage of change in Tucson metro median sales prices from April-June 2013 to April-June 2014 by zip code.






### MARKET SHARE – SADDLEBROOKE

Long Realty leads the market in successful real estate sales.

Data Obtained 07/03/2014 from TARMLS using BrokerMetrics software for all closed residential sales volume between 07/01/2013 – 06/30/2014 rounded to the nearest tenth of one percent and deemed to be correct.



The SaddleBrooke Housing Report is comprised of data for residential properties in the subdivision of SaddleBrooke. Real Estate remains very localized and market conditions can vary greatly by not only geographic area but also by price range. Please feel free to contact me for a more in-depth analysis.