

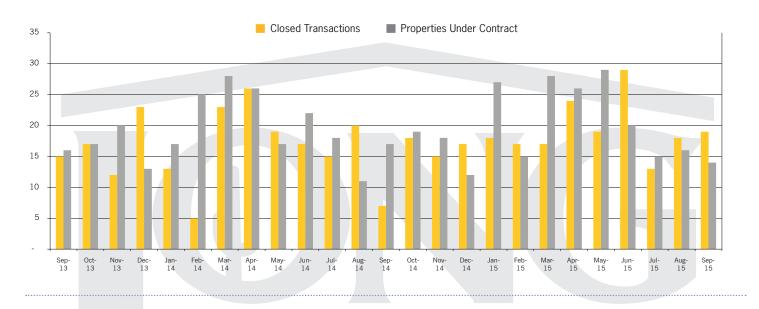


Stephen Woodall | (520) 818-4504 Stephen@TeamWoodall.com | TeamWoodall.com

#### Dove Mountain | October 2015

In the Dove Mountain area, September 2015 active inventory was 97, a 27% decrease from September 2014. There were 19 closings in September 2015, a 171% increase from September 2014. Year-to-date 2015 there were 184 closings, a 19% increase from year-to-date 2014. Months of Inventory was 5.1, down from 19.0 in September 2014. Median price of sold homes was \$277,500 for the month of September 2015, down 15% from September 2014. The Dove Mountain area had 14 new properties under contract in September 2015, down 18% from September 2014.

#### CLOSED SALES AND NEW PROPERTIES UNDER CONTRACT – DOVE MOUNTAIN



### ACTIVE LISTINGS AND MONTHS OF INVENTORY - DOVE MOUNTAIN







Stephen Woodall | (520) 818-4504 Stephen@TeamWoodall.com | TeamWoodall.com

Dove Mountain | October 2015

#### MEDIAN SOLD PRICE AND MEDIAN LISTED PRICE - DOVE MOUNTAIN



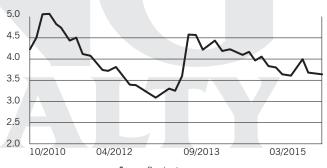
# MONTHLY PAYMENT ON A MEDIAN PRICED HOME – DOVE MOUNTAIN

Year	Median Price	Int. Rate	MO. Payment
2006	\$249,591	6.140%	\$1,443.01
2014	\$326,000	4.125%	\$1,500.96
2015	\$277,500	4.000%	\$1,258.59

**Source:** Residential median sales prices. Data obtained 10/05/2015 from TARMLS using Brokermetrics software. Monthly payments based on a 5% down payment on a median priced home. All data obtained is believed to be reliable, but not guaranteed.

### 30 YEAR FIXED MORTGAGE RATE

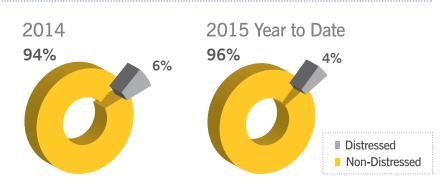
While mortgage rates have increased slightly recently, they are still well below 2010 levels.



Source: Bankrate.com

## DISTRESSED VS. NON-DISTRESSED SALES – DOVE MOUNTAIN

The percentage of property sales that are distressed, meaning bank owned or short sales, for the current year as compared to the same time period last year. A lower percentage of distressed sales can lead to improving market conditions.







Stephen Woodall | (520) 818-4504 Stephen@TeamWoodall.com | TeamWoodall.com

Dove Mountain | October 2015

### MARKET CONDITIONS BY PRICE BAND - DOVE MOUNTAIN

	Active Listings	Last 6 Months Closed Sales						Current Months of	Last 3 Month Trend Months	Market Conditions
		Apr-15	May-15				Sep-15	Inventory	of Inventory	
\$1 - 49,999	0	0	0	0	0	0	0	n/a	n/a	n/a
\$50,000 - 74,999	0	0	0	0	0	0	0	n/a	n/a	n/a
\$75,000 - 99,999	0	0	0	0	0	0	0	n/a	n/a	n/a
\$100,000 - 124,999	0	0	0	0	0	0	0	n/a	n/a	n/a
\$125,000 - 149,999	0	0	1	1	0	0	0	n/a	n/a	n/a
\$150,000 - 174,999	0	1	1	2	0	1	3	0.0	1.0	Seller
\$175,000 - 199,999	6	3	1	0	2	2	2	3.0	3.7	Seller
\$200,000 - 224,999	2	0	1	1	2	0	0	n/a	4.0	Seller
\$225,000 - 249,999	7	2	4	4	3	2	2	3.5	2.9	Seller
\$250,000 - 274,999	5	5	6	4	2	1	2	2.5	2.8	Seller
\$275,000 - 299,999	12	3	2	5	1	4	5	2.4	2.5	Seller
\$300,000 - 349,999	7	5	1	6	2	4	0	n/a	4.2	Slightly Seller
\$350,000 - 399,999	9	1	2	2	0	0	2	4.5	12.5	Buyer
\$400,000 - 499,999	12	3	0	3	2	1	0	n/a	10.7	Buyer
\$500,000 - 599,999	7	1	0	0	1	2	1	7.0	4.5	Slightly Seller
\$600,000 - 699,999	6	0	0	1	0	0	0	n/a	n/a	n/a
\$700,000 - 799,999	8	0	0	0	0	0	0	n/a	n/a	n/a
\$800,000 - 899,999	4	0	0	0	0	0	0	n/a	n/a	n/a
\$900,000 - 999,999	0	0	0	0	0	0	0	n/a	n/a	n/a
\$1,000,000 - and over	12	1	1	3	0	1	2	6.0	11.3	Buyer
TOTAL	97	25	20	32	15	18	19	5.1	5.3	Balanced







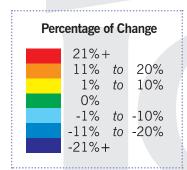
Stephen Woodall | (520) 818-4504 Stephen@TeamWoodall.com | TeamWoodall.com

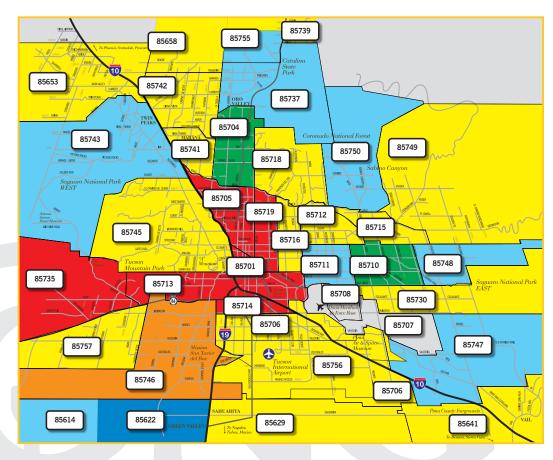
#### Dove Mountain | October 2015

## CHANGE IN MEDIAN SALES PRICE BY ZIP CODE

#### JUL 2014-SEP 2014 TO JUL 2015-SEP 2015

This heat map represents the percentage of change in Tucson metro median sales prices from July 2014-September 2014 to July 2015-September 2015 by zip code.

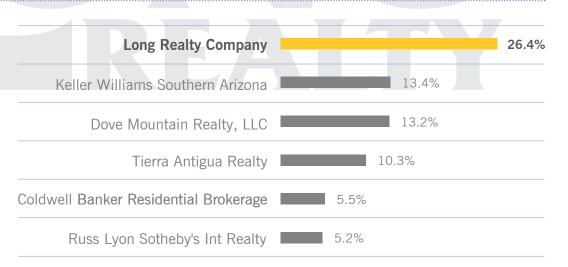




### MARKET SHARE – DOVE MOUNTAIN

Long Realty leads the market in successful real estate sales.

Data Obtained 10/05/2015 from TARMLS using BrokerMetrics software for all closed residential sales volume between 10/01/2014 – 09/30/2015 rounded to the nearest tenth of one percent and deemed to be correct.



The Dove Mountain Housing Report is comprised of data for residential properties in the community of Dove Mountain. Real Estate remains very localized and market conditions can vary greatly by not only geographic area but also by price range. Please feel free to contact me for a more in-depth analysis.