



Stephen Woodall | (520) 818-4504 Stephen@TeamWoodall.com | TeamWoodall.com

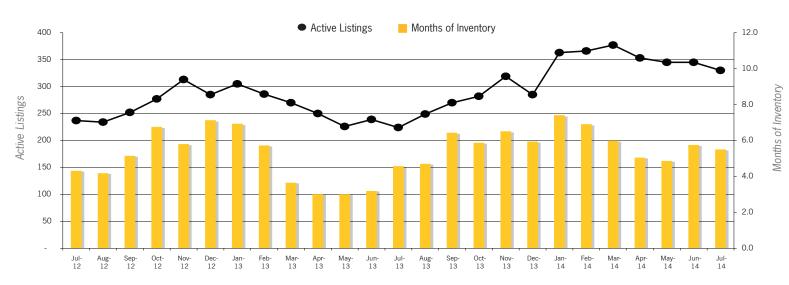
Oro Valley | August 2014

In the Oro Valley area, July 2014 active inventory was 330, a 47% increase from July 2013. There were 60 closings in July 2014, a 22% increase from July 2013. Months of Inventory was 5.5, up from 4.6 in July 2013. Median price of sold homes was \$251,000 for the month of July 2014, up 12% from July 2013. The Oro Valley area had 62 new properties under contract in July 2014, down 10% from July 2013.

CLOSED SALES AND NEW PROPERTIES UNDER CONTRACT – ORO VALLEY



ACTIVE LISTINGS AND MONTHS OF INVENTORY - ORO VALLEY



Properties under contract and Home Sales data is based on information obtained from the TARMLS using Brokermetrics software.

All data obtained 08/05/2014 is believed to be reliable, but not guaranteed.





Stephen Woodall | (520) 818-4504 Stephen@TeamWoodall.com | TeamWoodall.com

Oro Valley | August 2014

MEDIAN SOLD PRICE AND MEDIAN LISTED PRICE - ORO VALLEY



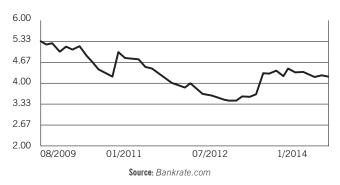
MONTHLY PAYMENT ON A MEDIAN PRICED HOME – ORO VALLEY

Year	Median Price	Int. Rate	MO. Payment
2006	\$327,500	6.140%	\$1,893.45
2013	\$224,500	4.500%	\$1,080.63
2014	\$251,000	4.250%	\$1,173.03

Source: Residential median sales prices. Data obtained 08/05/2014 from TARMLS using Brokermetrics software. Monthly payments based on a 5% down payment on a median priced home. All data obtained is believed to be reliable, but not guaranteed.

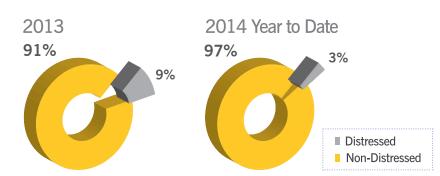
30 YEAR FIXED MORTGAGE RATE

While mortgage rates have increased slightly recently, they are still well below 2009 levels.



DISTRESSED VS. NON-DISTRESSED SALES – ORO VALLEY

The percentage of property sales that are distressed, meaning bank owned or short sales, for the current year as compared to the same time period last year. A lower percentage of distressed sales can lead to improving market conditions.







Stephen Woodall | (520) 818-4504 Stephen@TeamWoodall.com | TeamWoodall.com

Oro Valley | August 2014

MARKET CONDITIONS BY PRICE BAND - ORO VALLEY

	Active Listings				Month d Sales		Jun-14 Ju1-14	Current Months of Inventory	Last 3 Month Trend Months of Inventory	Market Conditions
		Feb-14	Mar-14 Apr-1	Apr-14	May-14	Jun-14				
\$1 - 49,999	0	1	0	0	0	0	0	n/a	n/a	n/a
\$50,000 - 74,999	1	0	0	1	1	0	0	n/a	3.0	Seller
\$75,000 - 99,999	8	1	1	0	0	1	0	n/a	22.0	Buyer
\$100,000 - 124,999	2	1	0	0	0	1	0	n/a	9.0	Buyer
\$125,000 - 149,999	0	1	2	1	2	1	2	0.0	1.2	Seller
\$150,000 - 174,999	16	5	4	5	7	3	3	5.3	2.8	Seller
\$175,000 - 199,999	24	5	15	6	11	9	4	6.0	2.9	Seller
\$200,000 - 224,999	28	6	6	9	7	4	7	4.0	5.2	Balanced
\$225,000 - 249,999	23	5	10	11	10	8	14	1.6	2.5	Seller
\$250,000 - 274,999	24	2	9	7	9	11	2	12.0	3.3	Seller
\$275,000 - 299,999	25	5	4	8	4	3	5	5.0	5.9	Balanced
\$300,000 - 349,999	53	5	7	6	8	4	6	8.8	8.1	Slightly Buyer
\$350,000 - 399,999	30	2	4	2	6	5	2	15.0	7.5	Slightly Buyer
\$400,000 - 499,999	22	6	1	5	4	5	3	7.3	5.3	Balanced
\$500,000 - 599,999	23	6	1	1	5	1	4	5.8	6.7	Slightly Buyer
\$600,000 - 699,999	11	1	0	5	0	1	4	2.8	9.0	Buyer
\$700,000 - 799,999	8	2	1	1	0	1	2	4.0	9.7	Buyer
\$800,000 - 899,999	5	0	0	1	0	2	0	n/a	7.5	Slightly Buyer
\$900,000 - 999,999	6	1	0	1	1	0	0	n/a	20.0	Buyer
\$1,000,000 - and over	21	1	0	1	0	0	2	10.5	38.0	Buyer
TOTAL	330	56	65	71	75	60	60	5.5	5.2	Balanced







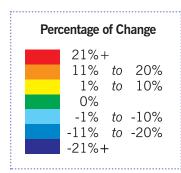
Stephen Woodall | (520) 818-4504 Stephen@TeamWoodall.com | TeamWoodall.com

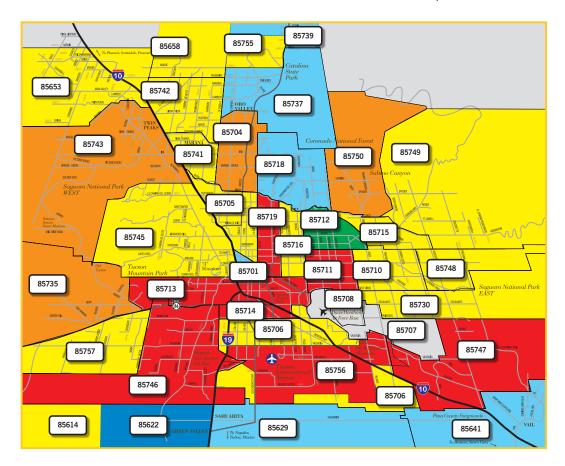
Oro Valley | August 2014

CHANGE IN MEDIAN SALES PRICE BY ZIP CODE

MAY-JUL 2013 TO MAY-JUL 2014

This heat map represents the percentage of change in Tucson metro median sales prices from May-July 2013 to May-July 2014 by zip code.

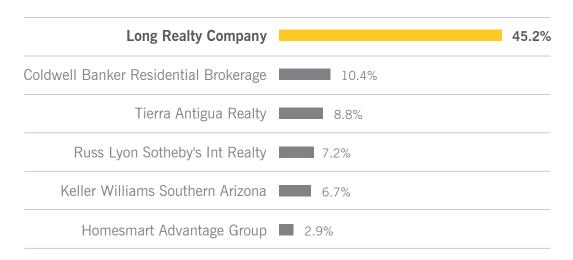




MARKET SHARE – ORO VALLEY

Long Realty leads the market in successful real estate sales.

Data Obtained 08/05/2014 from TARMLS using BrokerMetrics software for all closed residential sales volume between 08/01/2013 – 07/31/2014 rounded to the nearest tenth of one percent and deemed to be correct.



The Oro Valley Housing Report is comprised of data for residential properties in the City of Oro Valley. Real Estate remains very localized and market conditions can vary greatly by not only geographic area but also by price range. Please feel free to contact me for a more in-depth analysis.