

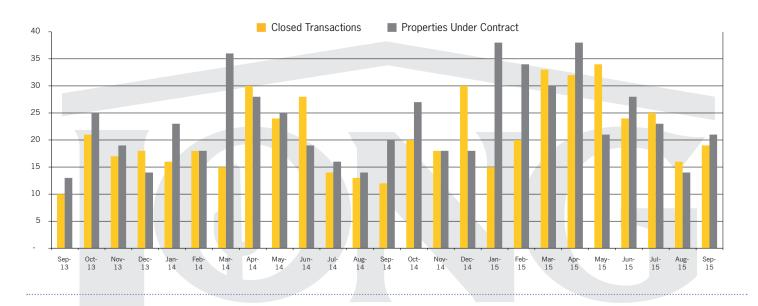


Stephen Woodall | (520) 818-4504 Stephen@TeamWoodall.com | TeamWoodall.com

SaddleBrooke | October 2015

In the SaddleBrooke area, September 2015 active inventory was 155, a 7% decrease from September 2014. There were 19 closings in September 2015, a 58% increase from September 2014. Year-to-date 2015 there were 223 closings, a 27% increase from year-to-date 2014. Months of Inventory was 8.2, down from 13.9 in September 2014. Median price of sold homes was \$343,000 for the month of September 2015, up 1% from September 2014. The SaddleBrooke area had 21 new properties under contract in September 2015, up 5% from September 2014.

CLOSED SALES AND NEW PROPERTIES UNDER CONTRACT – SADDLEBROOKE



ACTIVE LISTINGS AND MONTHS OF INVENTORY - SADDLEBROOKE



Properties under contract and Home Sales data is based on information obtained from the TARMLS using Brokermetrics software.

All data obtained 10/05/2015 is believed to be reliable, but not guaranteed.





Stephen Woodall | (520) 818-4504 Stephen@TeamWoodall.com | TeamWoodall.com

SaddleBrooke | October 2015

MEDIAN SOLD PRICE AND MEDIAN LISTED PRICE - SADDLEBROOKE



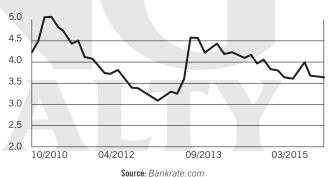
MONTHLY PAYMENT ON A MEDIAN PRICED HOME – SADDLEBROOKE

Year	Median Price	Int. Rate	MO. Payment
2006	\$187,900	6.140%	\$1,086.35
2014	\$338,750	4.125%	\$1,559.66
2015	\$343,000	4.000%	\$1,555.66

Source: Residential median sales prices. Data obtained 10/05/2015 from TARMLS using Brokermetrics software. Monthly payments based on a 5% down payment on a median priced home. All data obtained is believed to be reliable, but not guaranteed.

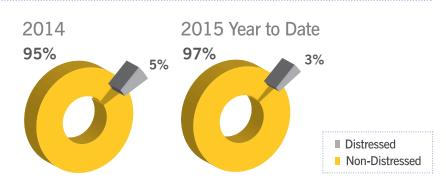
30 YEAR FIXED MORTGAGE RATE

While mortgage rates have increased slightly recently, they are still well below 2010 levels.



DISTRESSED VS. NON-DISTRESSED SALES – SADDLEBROOKE

The percentage of property sales that are distressed, meaning bank owned or short sales, for the current year as compared to the same time period last year. A lower percentage of distressed sales can lead to improving market conditions.







Stephen Woodall | (520) 818-4504 Stephen@TeamWoodall.com | TeamWoodall.com

SaddleBrooke | October 2015

MARKET CONDITIONS BY PRICE BAND - SADDLEBROOKE

	Active Listings		Last 6 Months Closed Sales					Current Months of	Last 3 Month Trend Months	Market Conditions
		Apr-15	May-15				Sep-15	Inventory	of Inventory	
\$1 - 49,999	0	0	0	0	0	0	0	n/a	n/a	n/a
\$50,000 - 74,999	0	0	0	0	0	0	0	n/a	n/a	n/a
\$75,000 - 99,999	0	0	0	0	0	0	0	n/a	n/a	n/a
\$100,000 - 124,999	0	0	0	0	0	0	0	n/a	n/a	n/a
\$125,000 - 149,999	0	1	0	0	0	0	0	n/a	n/a	n/a
\$150,000 - 174,999	1	1	2	2	1	1	0	n/a	1.5	Seller
\$175,000 - 199,999	9	0	5	1	5	1	4	2.3	2.2	Seller
\$200,000 - 224,999	4	2	2	3	3	1	0	n/a	4.0	Seller
\$225,000 - 249,999	9	6	5	4	3	5	1	9.0	2.8	Seller
\$250,000 - 274,999	6	2	4	2	3	1	1	6.0	3.6	Seller
\$275,000 - 299,999	13	1	2	4	2	1	3	4.3	7.5	Slightly Buyer
\$300,000 - 349,999	37	8	4	4	4	2	1	37.0	15.6	Buyer
\$350,000 - 399,999	24	5	3	2	3	0	4	6.0	10.0	Buyer
\$400,000 - 499,999	23	2	3	2	2	3	4	5.8	7.9	Slightly Buyer
\$500,000 - 599,999	18	1	2	1	0	1	0	n/a	51.0	Buyer
\$600,000 - 699,999	8	1	0	0	0	0	0	n/a	n/a	n/a
\$700,000 - 799,999	2	1	1	0	0	0	1	2.0	6.0	Balanced
\$800,000 - 899,999	1	1	0	0	0	0	0	n/a	n/a	n/a
\$900,000 - 999,999	0	0	1	0	0	0	0	n/a	n/a	n/a
\$1,000,000 - and over	0	0	0	0	0	0	0	n/a	n/a	n/a
TOTAL	155	32	34	25	26	16	19	8.2	7.5	Slightly Buyer







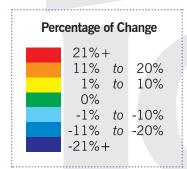
Stephen Woodall | (520) 818-4504 Stephen@TeamWoodall.com | TeamWoodall.com

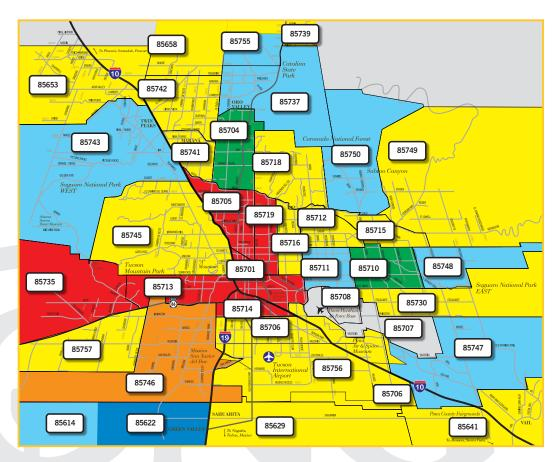
SaddleBrooke | October 2015

CHANGE IN MEDIAN SALES PRICE BY ZIP CODE

JUL 2014-SEP 2014 TO JUL 2015-SEP 2015

This heat map represents the percentage of change in Tucson metro median sales prices from July 2014-September 2014 to July 2015-September 2015 by zip code.

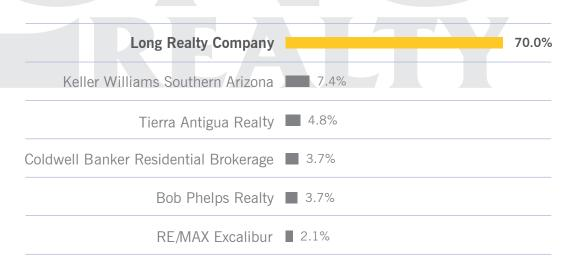




MARKET SHARE – SADDLEBROOKE

Long Realty leads the market in successful real estate sales.

Data Obtained 10/05/2015 from TARMLS using BrokerMetrics software for all closed residential sales volume between 10/01/2014 – 09/30/2015 rounded to the nearest tenth of one percent and deemed to be correct.



The SaddleBrooke Housing Report is comprised of data for residential properties in the subdivision of SaddleBrooke. Real Estate remains very localized and market conditions can vary greatly by not only geographic area but also by price range. Please feel free to contact me for a more in-depth analysis.