

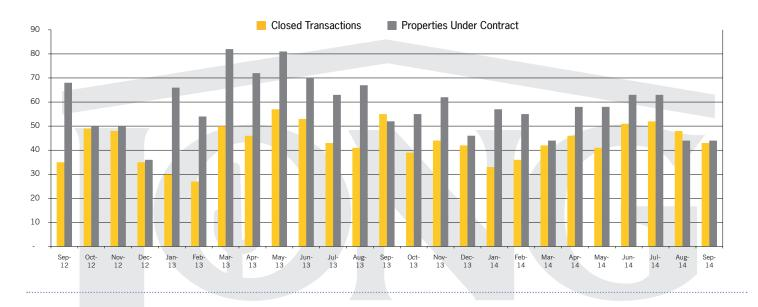


Stephen Woodall | (520) 818-4504 Stephen@TeamWoodall.com | TeamWoodall.com

Sahuarita | October 2014

In the Sahuarita area, September 2014 active inventory was 221, a 43% increase from September 2013. There were 43 closings in September 2014, a 22% decrease from September 2013. Months of Inventory was 5.1, up from 2.8 in September 2013. Median price of sold homes was \$175,650 for the month of September 2014, up 4% from September 2013. The Sahuarita area had 44 new properties under contract in September 2014, down 15% from September 2013.

CLOSED SALES AND NEW PROPERTIES UNDER CONTRACT – SAHUARITA



ACTIVE LISTINGS AND MONTHS OF INVENTORY - SAHUARITA



Properties under contract and Home Sales data is based on information obtained from the TARMLS using Brokermetrics software.

All data obtained 10/03/2014 is believed to be reliable, but not guaranteed.





Stephen Woodall | (520) 818-4504 Stephen@TeamWoodall.com | TeamWoodall.com

Sahuarita | October 2014

MEDIAN SOLD PRICE AND MEDIAN LISTED PRICE - SAHUARITA



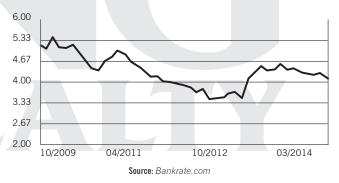
MONTHLY PAYMENT ON A MEDIAN PRICED HOME – SAHUARITA

Year	Median Price	Int. Rate	MO. Payment
2006	\$217,200	6.140%	\$1,255.75
2013	\$168,725	4.500%	\$812.16
2014	\$175,650	4.250%	\$820.89

Source: Residential median sales prices. Data obtained 10/03/2014 from TARMLS using Brokermetrics software. Monthly payments based on a 5% down payment on a median priced home. All data obtained is believed to be reliable, but not guaranteed.

30 YEAR FIXED MORTGAGE RATE

While mortgage rates have increased slightly recently, they are still well below 2009 levels.



DISTRESSED VS. NON-DISTRESSED SALES – SAHUARITA

The percentage of property sales that are distressed, meaning bank owned or short sales, for the current year as compared to the same time period last year. A lower percentage of distressed sales can lead to improving market conditions.







Stephen Woodall | (520) 818-4504 Stephen@TeamWoodall.com | TeamWoodall.com

Sahuarita | October 2014

MARKET CONDITIONS BY PRICE BAND - SAHUARITA

	Active Listings		Last 6 Months Closed Sales					Current Months of	Last 3 Month Trend Months	Market Conditions
		Apr-14	May-14				Sep-14	Inventory	of Inventory	
\$1 - 49,999	1	0	2	0	0	0	0	n/a	n/a	n/a
\$50,000 - 74,999	5	1	0	0	2	1	0	n/a	4.3	Slightly Seller
\$75,000 - 99,999	4	1	2	0	1	1	1	4.0	4.0	Seller
\$100,000 - 124,999	9	5	3	3	7	3	3	3.0	1.7	Seller
\$125,000 - 149,999	35	10	12	11	8	13	7	5.0	3.3	Seller
\$150,000 - 174,999	34	12	6	14	13	9	10	3.4	3.2	Seller
\$175,000 - 199,999	34	9	7	7	11	9	11	3.1	3.5	Seller
\$200,000 - 224,999	26	5	5	9	4	2	4	6.5	6.6	Slightly Buyer
\$225,000 - 249,999	26	3	5	6	7	7	1	26.0	5.4	Balanced
\$250,000 - 274,999	16	0	2	1	2	1	3	5.3	8.5	Buyer
\$275,000 - 299,999	11	2	0	2	0	2	3	3.7	7.4	Slightly Buyer
\$300,000 - 349,999	13	0	0	3	1	0	0	n/a	34.0	Buyer
\$350,000 - 399,999	4	0	0	0	0	0	0	n/a	n/a	n/a
\$400,000 - 499,999	3	0	0	0	0	0	0	n/a	n/a	n/a
\$500,000 - 599,999	0	0	0	0	0	0	0	n/a	n/a	n/a
\$600,000 - 699,999	0	0	0	0	0	0	0	n/a	n/a	n/a
\$700,000 - 799,999	0	0	0	0	0	0	0	n/a	n/a	n/a
\$800,000 - 899,999	0	0	0	0	0	0	0	n/a	n/a	n/a
\$900,000 - 999,999	0	0	0	0	0	0	0	n/a	n/a	n/a
\$1,000,000 - and over	0	0	0	0	0	0	0	n/a	n/a	n/a
TOTAL	221	48	44	56	56	48	43	5.1	4.4	Slightly Seller







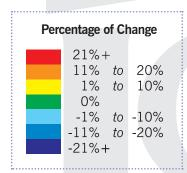
Stephen Woodall | (520) 818-4504 Stephen@TeamWoodall.com | TeamWoodall.com

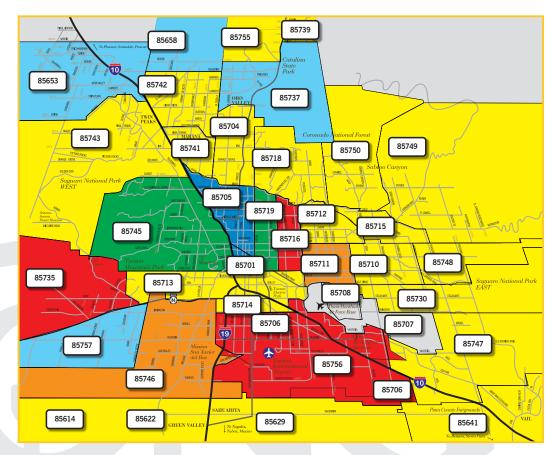
Sahuarita | October 2014

CHANGE IN MEDIAN SALES PRICE BY ZIP CODE

JUL-SEP 2013 TO JUL-SEP 2014

This heat map represents the percentage of change in Tucson metro median sales prices from July-September 2013 to July-September 2014 by zip code.

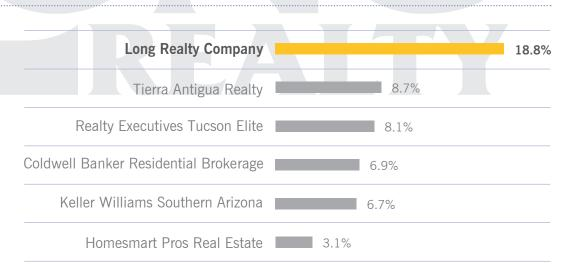




MARKET SHARE – SAHUARITA

Long Realty leads the market in successful real estate sales.

Data Obtained 10/03/2014 from TARMLS using BrokerMetrics software for all closed residential sales volume between 10/01/2013 – 09/30/2014 rounded to the nearest tenth of one percent and deemed to be correct.



The Sahuarita Housing Report is comprised of data for residential properties in the City of Sahuarita. Real Estate remains very localized and market conditions can vary greatly by not only geographic area but also by price range. Please feel free to contact me for a more in-depth analysis.