

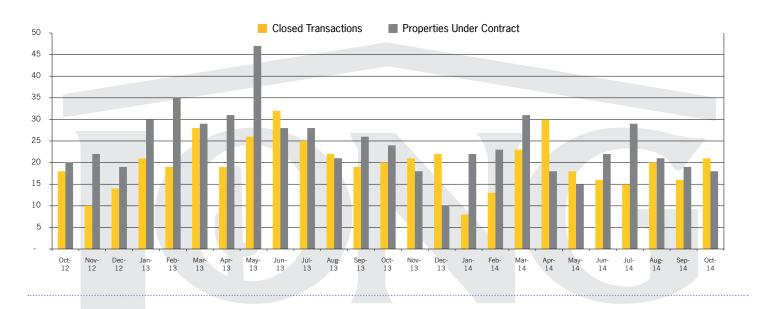


Stephen Woodall | (520) 818-4504 Stephen@TeamWoodall.com | TeamWoodall.com

#### Continental Ranch | November 2014

In the Continental Ranch area, October 2014 active inventory was 85, a 60% increase from October 2013. There were 21 closings in October 2014, a 5% increase from October 2013. Months of Inventory was 4.0, up from 2.7 in October 2013. Median price of sold homes was \$174,000 for the month of October 2014, up 3% from October 2013. The Continental Ranch area had 18 new properties under contract in October 2014, down 25% from October 2013.

#### CLOSED SALES & NEW PROPERTIES UNDER CONTRACT – CONTINENTAL RANCH



#### ACTIVE LISTINGS AND MONTHS OF INVENTORY - CONTINENTAL RANCH



Properties under contract and Home Sales data is based on information obtained from the TARMLS using Brokermetrics software.

All data obtained 11/05/2014 is believed to be reliable, but not guaranteed.





Stephen Woodall | (520) 818-4504 Stephen@TeamWoodall.com | TeamWoodall.com

Continental Ranch | November 2014

#### MEDIAN SOLD PRICE AND MEDIAN LISTED PRICE - CONTINENTAL RANCH



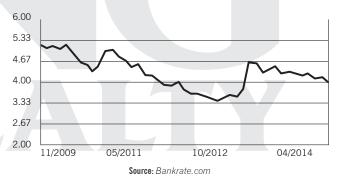
# MONTHLY PAYMENT ON A MEDIAN PRICED HOME – CONTINENTAL RANCH

Year	Median Price	Int. Rate	MO. Payment
2006	\$230,000	6.140%	\$1,329.75
2013	\$168,500	4.250%	\$787.47
2014	\$174,000	4.000%	\$789.17

**Source:** Residential median sales prices. Data obtained 11/05/2014 from TARMLS using Brokermetrics software. Monthly payments based on a 5% down payment on a median priced home. All data obtained is believed to be reliable, but not guaranteed.

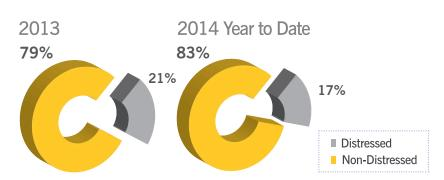
#### 30 YEAR FIXED MORTGAGE RATE

While mortgage rates have increased slightly recently, they are still well below 2009 levels.



## DISTRESSED VS. NON-DISTRESSED SALES – CONTINENTAL RANCH

The percentage of property sales that are distressed, meaning bank owned or short sales, for the current year as compared to the same time period last year. A lower percentage of distressed sales can lead to improving market conditions.







Stephen Woodall | (520) 818-4504 Stephen@TeamWoodall.com | TeamWoodall.com

Continental Ranch | November 2014

### MARKET CONDITIONS BY PRICE BAND - CONTINENTAL RANCH

	Active Listings	•••••	•		Month d Sales		Sep-14 Oct-14	Current Months of Inventory	Last 3 Month Trend Months of Inventory	Market Conditions
	Listings	May-14								
\$1 - 49,999	0	0	0	0	0	0	0	n/a	n/a	n/a
\$50,000 - 74,999	0	0	0	0	0	0	0	n/a	n/a	n/a
\$75,000 - 99,999	0	0	0	0	0	0	0	n/a	n/a	n/a
\$100,000 - 124,999	1	0	0	0	0	0	1	n/a	1.0	Seller
\$125,000 - 149,999	3	1	2	3	4	2	3	1.0	1.0	Seller
\$150,000 - 174,999	29	7	9	4	4	5	7	4.1	4.8	Slightly Seller
\$175,000 - 199,999	18	4	3	5	7	1	5	3.6	3.5	Seller
\$200,000 - 224,999	12	3	3	3	4	5	2	6.0	2.5	Seller
\$225,000 - 249,999	12	1	0	2	0	2	1	12.0	9.7	Buyer
\$250,000 - 274,999	7	2	1	0	1	1	2	3.5	4.3	Slightly Seller
\$275,000 - 299,999	3	0	1	0	1	0	0	n/a	13.0	Buyer
\$300,000 - 349,999	0	0	0	0	0	0	0	n/a	n/a	n/a
\$350,000 - 399,999	0	0	0	0	0	0	0	n/a	n/a	n/a
\$400,000 - 499,999	0	0	0	0	0	0	0	n/a	n/a	n/a
\$500,000 - 599,999	0	0	0	0	0	0	0	n/a	n/a	n/a
\$600,000 - 699,999	0	0	0	0	0	0	0	n/a	n/a	n/a
\$700,000 - 799,999	0	0	0	0	0	0	0	n/a	n/a	n/a
\$800,000 - 899,999	0	0	0	0	0	0	0	n/a	n/a	n/a
\$900,000 - 999,999	0	0	0	0	0	0	0	n/a	n/a	n/a
\$1,000,000 - and over	0	0	0	0	0	0	0	n/a	n/a	n/a
TOTAL	85	18	19	17	21	16	21	4.0	3.8	Seller







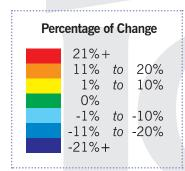
Stephen Woodall | (520) 818-4504 Stephen@TeamWoodall.com | TeamWoodall.com

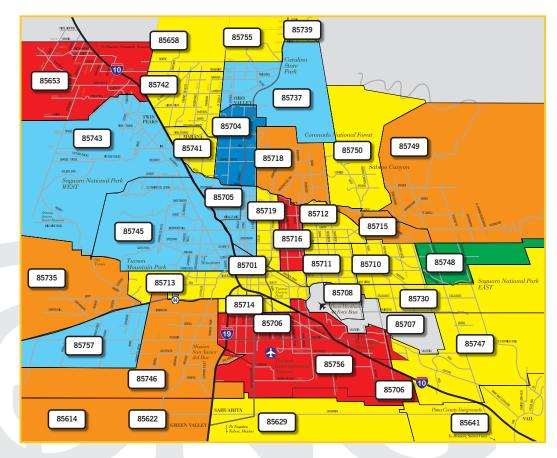
#### Continental Ranch | November 2014

### CHANGE IN MEDIAN SALES PRICE BY ZIP CODE

### AUG-OCT 2013 TO AUG-OCT 2014

This heat map represents the percentage of change in Tucson metro median sales prices from August-October 2013 to August-October 2014 by zip code.

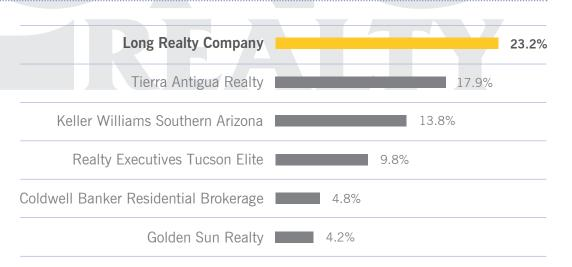




## MARKET SHARE – CONTINENTAL RANCH

Long Realty leads the market in successful real estate sales.

Data Obtained 11/05/2014 from TARMLS using BrokerMetrics software for all closed residential sales volume between 11/01/2013 – 10/31/2014 rounded to the nearest tenth of one percent and deemed to be correct.



The Continental Ranch Housing Report is comprised of data for residential properties in the Community of Continental Ranch. Real Estate remains very localized and market conditions can vary greatly by not only geographic area but also by price range. Please feel free to contact me for a more in-depth analysis.