

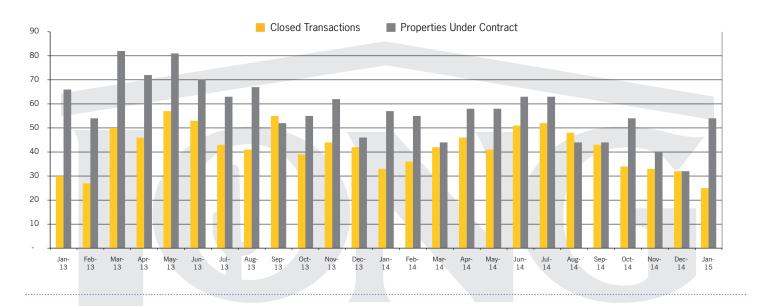


Stephen Woodall | (520) 818-4504 Stephen@TeamWoodall.com | TeamWoodall.com

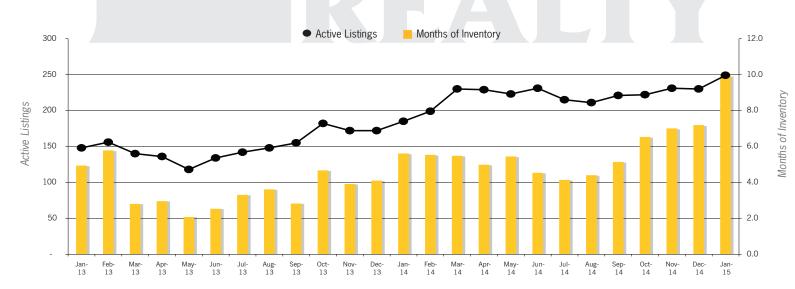
Sahuarita | February 2015

In the Sahuarita area, January 2015 active inventory was 249, a 35% increase from January 2014. There were 25 closings in January 2015, a 24% decrease from January 2014. Months of Inventory was 10.0, up from 5.6 in January 2014. Median price of sold homes was \$160,500 for the month of January 2015, down 8% from January 2014. The Sahuarita area had 54 new properties under contract in January 2015, down 5% from January 2014.

CLOSED SALES AND NEW PROPERTIES UNDER CONTRACT – SAHUARITA



ACTIVE LISTINGS AND MONTHS OF INVENTORY - SAHUARITA



Properties under contract and Home Sales data is based on information obtained from the TARMLS using Brokermetrics software.

All data obtained 02/04/2015 is believed to be reliable, but not guaranteed.





Stephen Woodall | (520) 818-4504 Stephen@TeamWoodall.com | TeamWoodall.com

Sahuarita | February 2015

MEDIAN SOLD PRICE AND MEDIAN LISTED PRICE - SAHUARITA



MONTHLY PAYMENT ON A MEDIAN PRICED HOME – SAHUARITA

Year	Median Price	Int. Rate	MO. Payment
2006	\$217,200	6.140%	\$1,255.75
2014	\$175,000	4.375%	\$830.06
2015	\$160,500	3.625%	\$695.36

Source: Residential median sales prices. Data obtained 02/04/2015 from TARMLS using Brokermetrics software. Monthly payments based on a 5% down payment on a median priced home. All data obtained is believed to be reliable, but not guaranteed.

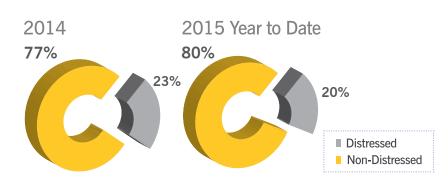
30 YEAR FIXED MORTGAGE RATE

While mortgage rates have increased slightly recently, they are still well below 2010 levels.



DISTRESSED VS. NON-DISTRESSED SALES – SAHUARITA

The percentage of property sales that are distressed, meaning bank owned or short sales, for the current year as compared to the same time period last year. A lower percentage of distressed sales can lead to improving market conditions.







Stephen Woodall | (520) 818-4504 Stephen@TeamWoodall.com | TeamWoodall.com

Sahuarita | February 2015

MARKET CONDITIONS BY PRICE BAND - SAHUARITA

	Active Listings		•	Last 6 Months Closed Sales				Current Months of	Last 3 Month Trend Months	Market Conditions
		Aug-14	Sep-14 Oct-14	Oct-14	Nov-14	Dec-14	Jan-15	Inventory	of Inventory	
\$1 - 49,999	0	0	0	2	0	0	0	n/a	n/a	n/a
\$50,000 - 74,999	7	1	0	0	2	0	2	3.5	4.3	Slightly Seller
\$75,000 - 99,999	4	1	1	3	3	0	1	4.0	3.8	Seller
\$100,000 - 124,999	10	3	3	0	0	2	2	5.0	8.5	Buyer
\$125,000 - 149,999	33	13	8	8	2	8	5	6.6	5.9	Balanced
\$150,000 - 174,999	43	9	10	10	10	8	5	8.6	5.4	Balanced
\$175,000 - 199,999	32	9	12	5	5	4	4	8.0	7.3	Slightly Buyer
\$200,000 - 224,999	25	2	4	3	5	5	2	12.5	5.3	Balanced
\$225,000 - 249,999	38	7	1	3	4	1	0	n/a	18.0	Buyer
\$250,000 - 274,999	24	1	4	2	1	0	2	12.0	25.7	Buyer
\$275,000 - 299,999	8	2	3	1	3	1	2	4.0	6.0	Balanced
\$300,000 - 349,999	14	0	0	0	0	1	0	n/a	38.0	Buyer
\$350,000 - 399,999	3	0	0	0	0	1	0	n/a	7.0	Slightly Buyer
\$400,000 - 499,999	7	0	0	0	0	1	0	n/a	22.0	Buyer
\$500,000 - 599,999	1	0	0	0	0	0	0	n/a	n/a	n/a
\$600,000 - 699,999	0	0	0	0	0	0	0	n/a	n/a	n/a
\$700,000 - 799,999	0	0	0	0	0	0	0	n/a	n/a	n/a
\$800,000 - 899,999	0	0	0	0	0	0	0	n/a	n/a	n/a
\$900,000 - 999,999	0	0	0	0	0	0	0	n/a	n/a	n/a
\$1,000,000 - and over	0	0	0	0	0	0	0	n/a	n/a	n/a
TOTAL	249	48	46	37	35	32	25	10.0	7.7	Slightly Buyer







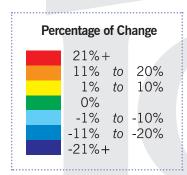
Stephen Woodall | (520) 818-4504 Stephen@TeamWoodall.com | TeamWoodall.com

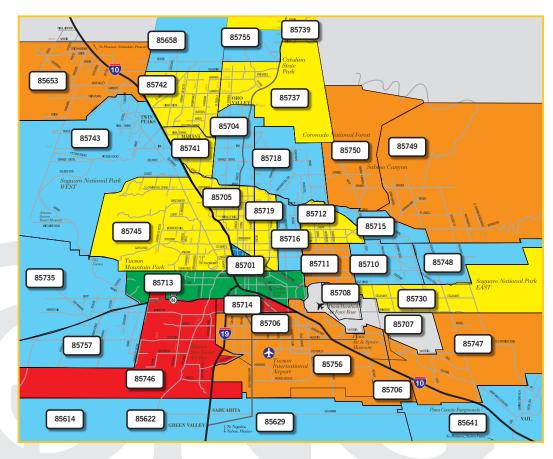
Sahuarita | February 2015

CHANGE IN MEDIAN SALES PRICE BY ZIP CODE

NOV 2013-JAN 2014 TO NOV 2014-JAN 2015

This heat map represents the percentage of change in Tucson metro median sales prices from November 2013-January 2014 to November 2014-January 2015 by zip code.

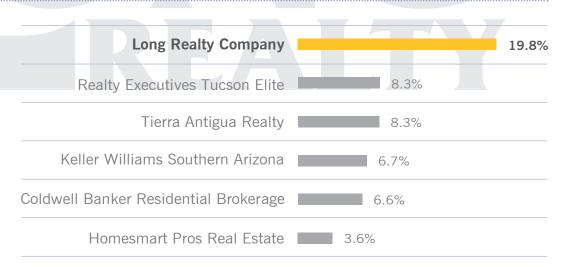




MARKET SHARE – SAHUARITA

Long Realty leads the market in successful real estate sales.

Data Obtained 02/04/2015 from TARMLS using BrokerMetrics software for all closed residential sales volume between 02/01/2014 – 01/31/2015 rounded to the nearest tenth of one percent and deemed to be correct.



The Sahuarita Housing Report is comprised of data for residential properties in the City of Sahuarita. Real Estate remains very localized and market conditions can vary greatly by not only geographic area but also by price range. Please feel free to contact me for a more in-depth analysis.