

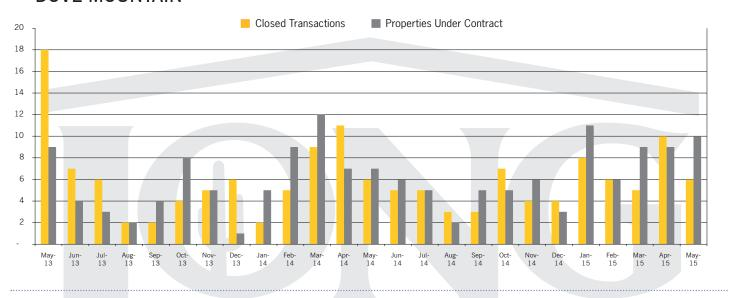


Stephen Woodall | (520) 818-4504 Stephen@TeamWoodall.com | TeamWoodall.com

The Highlands at Dove Mountain | June 2015

In the Highlands at Dove Mountain area, May 2015 active inventory was 35, a 17% increase from May 2014. There were 6 closings in May 2015, virtually unchanged from May 2014. Year-to-date 2015 there were 35 closings, a 6% increase from year-to-date 2014. Months of Inventory was 5.8, up from 5.0 in May 2014. Median price of sold homes was \$256,700 for the month of May 2015, up 22% from May 2014. The Highlands at Dove Mountain area had 10 new properties under contract in May 2015, up 43% from May 2014.

CLOSED SALES AND NEW PROPERTIES UNDER CONTRACT – THE HIGHLANDS AT DOVE MOUNTAIN



ACTIVE LISTINGS AND MONTHS OF INVENTORY – THE HIGHLANDS AT DOVE MOUNTAIN



Properties under contract and Home Sales data is based on information obtained from the TARMLS using Brokermetrics software.

All data obtained 06/03/2015 is believed to be reliable, but not guaranteed.





Stephen Woodall | (520) 818-4504 Stephen@TeamWoodall.com | TeamWoodall.com

The Highlands at Dove Mountain | June 2015

MEDIAN SOLD PRICE AND MEDIAN LISTED PRICE – THE HIGHLANDS AT DOVE MOUNTAIN



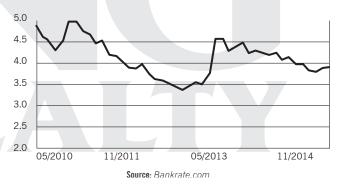
MONTHLY PAYMENT ON A MEDIAN PRICED HOME – THE HIGHLANDS AT DOVE MOUNTAIN

Year	Median Price	Int. Rate	MO. Payment
2006	\$367,507	6.140%	\$2,124.75
2014	\$211,250	4.250%	\$987.26
2015	\$256,700	3.800%	\$1,136.31

Source: Residential median sales prices. Data obtained 06/03/2015 from TARMLS using Brokermetrics software. Monthly payments based on a 5% down payment on a median priced home. All data obtained is believed to be reliable, but not guaranteed.

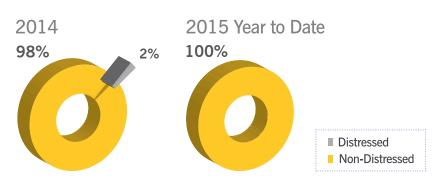
30 YEAR FIXED MORTGAGE RATE

While mortgage rates have increased slightly recently, they are still well below 2010 levels.



DISTRESSED VS. NON-DISTRESSED SALES – THE HIGHLANDS AT DOVE MOUNTAIN

The percentage of property sales that are distressed, meaning bank owned or short sales, for the current year as compared to the same time period last year. A lower percentage of distressed sales can lead to improving market conditions.







Stephen Woodall | (520) 818-4504 Stephen@TeamWoodall.com | TeamWoodall.com

The Highlands at Dove Mountain | June 2015

MARKET CONDITIONS BY PRICE BAND - THE HIGHLANDS AT DOVE MOUNTAIN

	Active Listings				Month d Sales		Current Months of	Last 3 Month Trend Months	Market Conditions	
		Dec-14	Jan-15 Feb-	Feb-15	5 Mar-15		May-15	Inventory	of Inventory	
\$1 - 49,999	0	0	0	0	0	0	0	n/a	n/a	n/a
\$50,000 - 74,999	0	0	0	0	0	0	0	n/a	n/a	n/a
\$75,000 - 99,999	0	0	0	0	0	0	0	n/a	n/a	n/a
\$100,000 - 124,999	0	0	0	0	0	0	0	n/a	n/a	n/a
\$125,000 - 149,999	0	0	0	0	0	0	0	n/a	n/a	n/a
\$150,000 - 174,999	0	2	0	0	1	1	0	n/a	0.0	Seller
\$175,000 - 199,999	1	0	1	0	0	1	0	n/a	3.0	Seller
\$200,000 - 224,999	4	0	2	1	0	0	0	n/a	n/a	n/a
\$225,000 - 249,999	3	0	0	0	1	1	2	1.5	4.5	Slightly Seller
\$250,000 - 274,999	3	0	1	1	0	2	3	1.0	4.0	Seller
\$275,000 - 299,999	9	2	2	2	1	1	0	n/a	15.0	Buyer
\$300,000 - 349,999	6	0	1	0	2	3	1	6.0	3.8	Seller
\$350,000 - 399,999	5	0	0	1	0	0	0	n/a	n/a	n/a
\$400,000 - 499,999	3	0	1	1	0	1	0	n/a	8.0	Slightly Buyer
\$500,000 - 599,999	1	0	0	0	0	0	0	n/a	n/a	n/a
\$600,000 - 699,999	0	0	0	0	0	0	0	n/a	n/a	n/a
\$700,000 - 799,999	0	0	0	0	0	0	0	n/a	n/a	n/a
\$800,000 - 899,999	0	0	0	0	0	0	0	n/a	n/a	n/a
\$900,000 - 999,999	0	0	0	0	0	0	0	n/a	n/a	n/a
\$1,000,000 - and over	0	0	0	0	0	0	0	n/a	n/a	n/a
TOTAL	35	4	8	6	5	10	6	5.8	6.1	Balanced







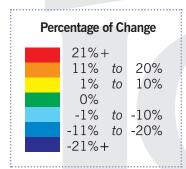
Stephen Woodall | (520) 818-4504 Stephen@TeamWoodall.com | TeamWoodall.com

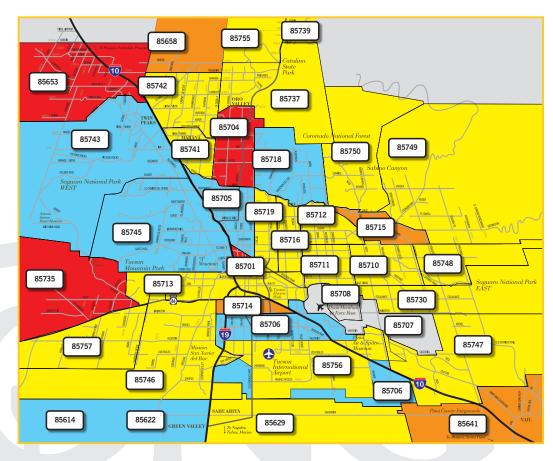
The Highlands at Dove Mountain | June 2015

CHANGE IN MEDIAN SALES PRICE BY ZIP CODE

MAR 2014-MAY 2014 TO MAR 2015-MAY 2015

This heat map represents the percentage of change in Tucson metro median sales prices from March 2014-May 2014 to March 2015-May 2015 by zip code.

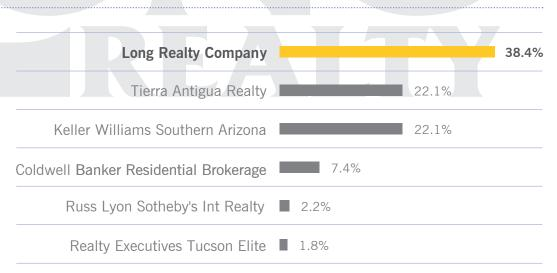




MARKET SHARE – THE HIGHLANDS AT DOVE MOUNTAIN

Long Realty leads the market in successful real estate sales.

Data Obtained 06/03/2015 from TARMLS using BrokerMetrics software for all closed residential sales volume between 06/01/2014 – 05/31/2015 rounded to the nearest tenth of one percent and deemed to be correct.



The Heritage Highlands Housing Report is comprised of data for residential properties in the subdivisions of Heritage Highlands in the Dove Mountain community. Real Estate remains very localized and market conditions can vary greatly by not only geographic area but also by price range. Please feel free to contact me for a more in-depth analysis.