

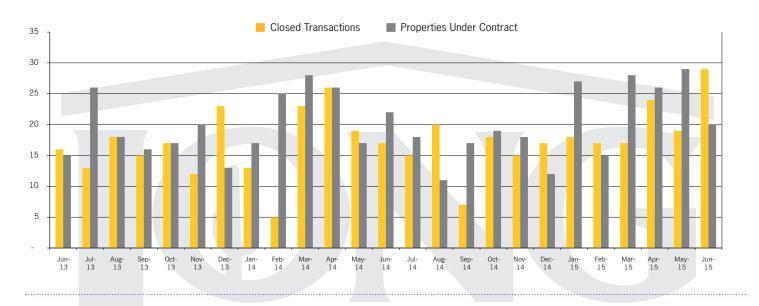


Stephen Woodall | (520) 818-4504 Stephen@TeamWoodall.com | TeamWoodall.com

Dove Mountain | July 2015

In the Dove Mountain area, June 2015 active inventory was 101, a 2% increase from June 2014. There were 29 closings in June 2015, a 71% increase from June 2014. Year-to-date 2015 there were 129 closings, an 18% increase from year-to-date 2014. Months of Inventory was 3.5, down from 5.8 in June 2014. Median price of sold homes was \$295,000 for the month of June 2015, up 14% from June 2014. The Dove Mountain area had 20 new properties under contract in June 2015, down 9% from June 2014.

#### CLOSED SALES AND NEW PROPERTIES UNDER CONTRACT – DOVE MOUNTAIN



### ACTIVE LISTINGS AND MONTHS OF INVENTORY - DOVE MOUNTAIN



Properties under contract and Home Sales data is based on information obtained from the TARMLS using Brokermetrics software.

All data obtained 07/06/2015 is believed to be reliable, but not guaranteed.





Stephen Woodall | (520) 818-4504 Stephen@TeamWoodall.com | TeamWoodall.com

Dove Mountain | July 2015

#### MEDIAN SOLD PRICE AND MEDIAN LISTED PRICE - DOVE MOUNTAIN



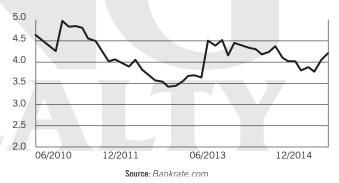
# MONTHLY PAYMENT ON A MEDIAN PRICED HOME – DOVE MOUNTAIN

Year	Median Price	Int. Rate	MO. Payment
2006	\$249,591	6.140%	\$1,443.01
2014	\$260,000	4.250%	\$1,215.09
2015	\$295,000	4.080%	\$1,350.91

**Source:** Residential median sales prices. Data obtained 07/06/2015 from TARMLS using Brokermetrics software. Monthly payments based on a 5% down payment on a median priced home. All data obtained is believed to be reliable, but not guaranteed.

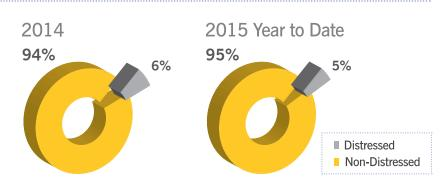
### 30 YEAR FIXED MORTGAGE RATE

While mortgage rates have increased slightly recently, they are still well below 2010 levels.



### DISTRESSED VS. NON-DISTRESSED SALES – DOVE MOUNTAIN

The percentage of property sales that are distressed, meaning bank owned or short sales, for the current year as compared to the same time period last year. A lower percentage of distressed sales can lead to improving market conditions.







Stephen Woodall | (520) 818-4504 Stephen@TeamWoodall.com | TeamWoodall.com

Dove Mountain | July 2015

#### MARKET CONDITIONS BY PRICE BAND - DOVE MOUNTAIN

	Active Listings				Month d Sales		Current Months of	Last 3 Month Trend Months	Market Conditions	
		Jan-15	Feb-15	Mar-15	Apr-15	May-15	Jun-15	Inventory	of Inventory	
\$1 - 49,999	0	0	0	0	0	0	0	n/a	n/a	n/a
\$50,000 - 74,999	0	0	0	0	0	0	0	n/a	n/a	n/a
\$75,000 - 99,999	0	0	0	0	0	0	0	n/a	n/a	n/a
\$100,000 - 124,999	0	0	0	0	0	0	0	n/a	n/a	n/a
\$125,000 - 149,999	0	0	1	0	0	1	0	n/a	2.0	Seller
\$150,000 - 174,999	4	1	2	1	1	1	2	2.0	2.8	Seller
\$175,000 - 199,999	7	1	3	0	3	1	0	n/a	6.3	Balanced
\$200,000 - 224,999	4	3	1	0	0	1	1	4.0	6.0	Balanced
\$225,000 - 249,999	8	0	0	1	2	4	4	2.0	2.9	Seller
\$250,000 - 274,999	5	4	1	2	5	6	4	1.3	1.5	Seller
\$275,000 - 299,999	10	2	2	3	3	2	4	2.5	4.2	Slightly Seller
\$300,000 - 349,999	12	1	0	4	5	1	5	2.4	3.6	Seller
\$350,000 - 399,999	9	0	3	3	1	2	2	4.5	5.2	Balanced
\$400,000 - 499,999	8	3	1	1	3	0	3	2.7	4.3	Slightly Seller
\$500,000 - 599,999	8	1	2	1	1	0	0	n/a	19.0	Buyer
\$600,000 - 699,999	4	1	1	0	0	0	1	4.0	10.0	Buyer
\$700,000 - 799,999	6	0	1	0	0	0	0	n/a	n/a	n/a
\$800,000 - 899,999	2	0	0	0	0	0	0	n/a	n/a	n/a
\$900,000 - 999,999	2	1	0	0	0	0	0	n/a	n/a	n/a
\$1,000,000 - and over	12	0	1	2	1	1	3	4.0	9.4	Buyer
TOTAL	101	18	19	18	25	20	29	3.5	4.6	Slightly Seller







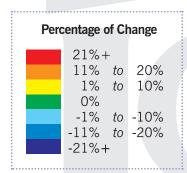
Stephen Woodall | (520) 818-4504 Stephen@TeamWoodall.com | TeamWoodall.com

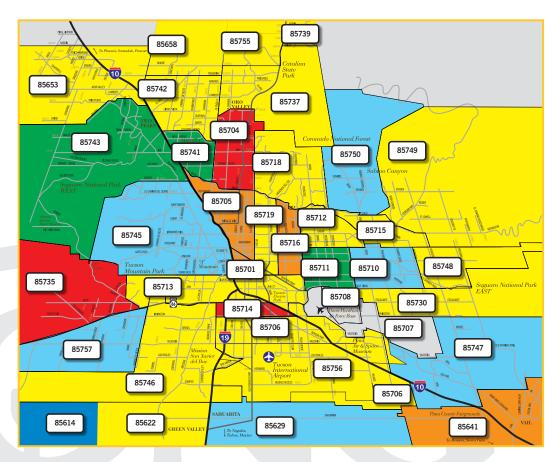
#### Dove Mountain | July 2015

### CHANGE IN MEDIAN SALES PRICE BY ZIP CODE

### APR 2014-JUN 2014 TO APR 2015-JUN 2015

This heat map represents the percentage of change in Tucson metro median sales prices from April 2014-June 2014 to April 2015-June 2015 by zip code.

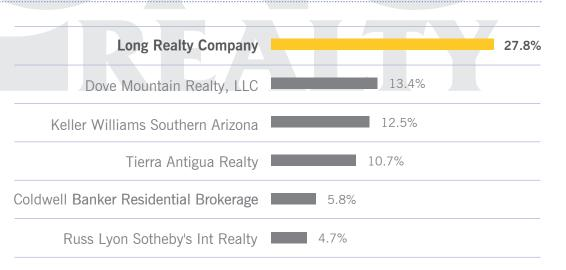




### MARKET SHARE – DOVE MOUNTAIN

Long Realty leads the market in successful real estate sales.

Data Obtained 07/06/2015 from TARMLS using BrokerMetrics software for all closed residential sales volume between 07/01/2014 – 06/30/2015 rounded to the nearest tenth of one percent and deemed to be correct.



The Dove Mountain Housing Report is comprised of data for residential properties in the community of Dove Mountain. Real Estate remains very localized and market conditions can vary greatly by not only geographic area but also by price range. Please feel free to contact me for a more in-depth analysis.