

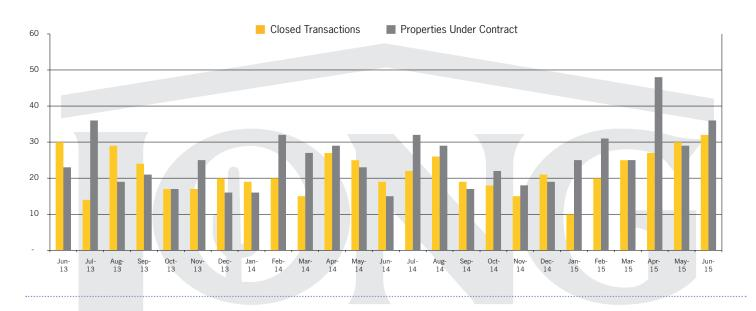


Stephen Woodall | (520) 818-4504 Stephen@TeamWoodall.com | TeamWoodall.com

Rancho Vistoso | July 2015

In the Rancho Vistoso area, June 2015 active inventory was 147, a 1% increase from June 2014. There were 32 closings in June 2015, a 68% increase from June 2014. Year-to-date 2015 there were 149 closings, a 15% increase from year-to-date 2014. Months of Inventory was 4.6, down from 7.7 in June 2014. Median price of sold homes was \$289,500 for the month of June 2015, up 14% from June 2014. The Rancho Vistoso area had 36 new properties under contract in June 2015, up 140% from June 2014.

CLOSED SALES AND NEW PROPERTIES UNDER CONTRACT – RANCHO VISTOSO



ACTIVE LISTINGS AND MONTHS OF INVENTORY - RANCHO VISTOSO



Properties under contract and Home Sales data is based on information obtained from the TARMLS using Brokermetrics software.

All data obtained 07/06/2015 is believed to be reliable, but not guaranteed.





Stephen Woodall | (520) 818-4504 Stephen@TeamWoodall.com | TeamWoodall.com

Rancho Vistoso | July 2015

MEDIAN SOLD PRICE AND MEDIAN LISTED PRICE - RANCHO VISTOSO



MONTHLY PAYMENT ON A MEDIAN PRICED HOME -RANCHO VISTOSO

Year	Median Price	Int. Rate	MO. Payment
2006	\$375,000	6.140%	\$2,168.07
2014	\$254,554	4.250%	\$1,189.64
2015	\$289,500	4.080%	\$1,325.73

Source: Residential median sales prices. Data obtained 07/06/2015 from TARMLS using Brokermetrics software. Monthly payments based on a 5% down payment on a median priced home. All data obtained is believed to be reliable, but not guaranteed.

30 YEAR FIXED MORTGAGE RATE

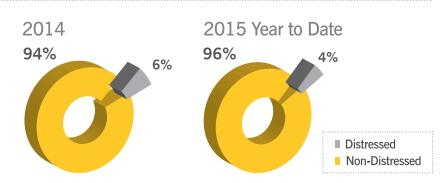
While mortgage rates have increased slightly recently, they are still well below 2010 levels.



Source: Bankrate.com

DISTRESSED VS. NON-**DISTRESSED SALES -**RANCHO VISTOSO

The percentage of property sales that are distressed, meaning bank owned or short sales, for the current year as compared to the same time period last year. A lower percentage of distressed sales can lead to improving market conditions.







Stephen Woodall | (520) 818-4504 Stephen@TeamWoodall.com | TeamWoodall.com

Rancho Vistoso | July 2015

MARKET CONDITIONS BY PRICE BAND - RANCHO VISTOSO

	Active Listings			Last 6 Months Closed Sales				Current Months of	Last 3 Month Trend Months	Market Conditions
		Jan-15	Feb-15	Mar-15	Apr-15	May-15	Jun-15	Inventory	of Inventory	
\$1 - 49,999	0	0	0	0	0	0	0	n/a	n/a	n/a
\$50,000 - 74,999	0	0	0	0	0	0	0	n/a	n/a	n/a
\$75,000 - 99,999	0	0	0	0	0	0	0	n/a	n/a	n/a
\$100,000 - 124,999	0	0	0	0	0	0	0	n/a	n/a	n/a
\$125,000 - 149,999	3	0	0	0	0	1	0	n/a	9.0	Buyer
\$150,000 - 174,999	6	1	0	0	1	2	2	3.0	4.8	Slightly Seller
\$175,000 - 199,999	16	0	3	2	1	1	3	5.3	11.6	Buyer
\$200,000 - 224,999	13	1	1	2	6	2	4	3.3	3.5	Seller
\$225,000 - 249,999	18	3	2	9	5	2	5	3.6	5.2	Balanced
\$250,000 - 274,999	7	3	3	4	3	3	1	7.0	5.6	Balanced
\$275,000 - 299,999	14	2	4	2	3	5	3	4.7	3.0	Seller
\$300,000 - 349,999	19	0	1	0	2	3	8	2.4	4.8	Slightly Seller
\$350,000 - 399,999	8	0	3	3	1	3	2	4.0	5.3	Balanced
\$400,000 - 499,999	13	0	0	1	0	3	0	n/a	11.3	Buyer
\$500,000 - 599,999	6	1	1	0	1	1	2	3.0	4.5	Slightly Seller
\$600,000 - 699,999	2	0	1	1	2	2	1	2.0	1.4	Seller
\$700,000 - 799,999	1	0	1	1	0	1	0	n/a	2.0	Seller
\$800,000 - 899,999	1	0	0	0	0	1	0	n/a	6.0	Balanced
\$900,000 - 999,999	6	0	0	2	1	1	0	n/a	9.0	Buyer
\$1,000,000 - and over	14	0	1	0	1	0	1	14.0	20.5	Buyer
TOTAL	147	11	21	27	27	31	32	4.6	5.4	Balanced







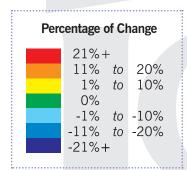
Stephen Woodall | (520) 818-4504 Stephen@TeamWoodall.com | TeamWoodall.com

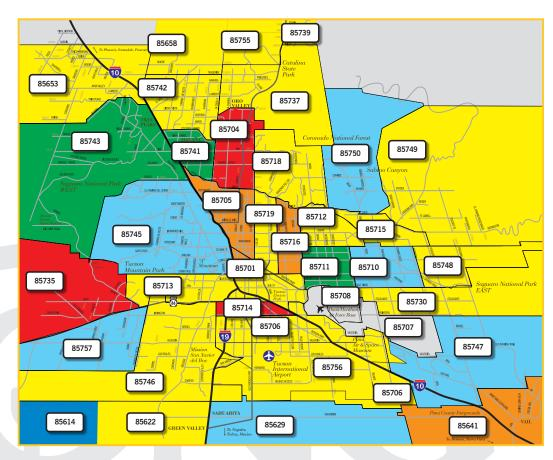
Rancho Vistoso | July 2015

CHANGE IN MEDIAN SALES PRICE BY ZIP CODE

APR 2014-JUN 2014 TO APR 2015-JUN 2015

This heat map represents the percentage of change in Tucson metro median sales prices from April 2014-June 2014 to April 2015-June 2015 by zip code.

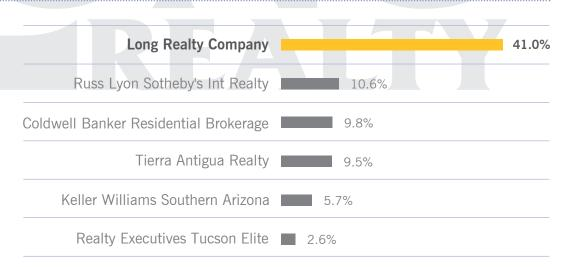




MARKET SHARE – RANCHO VISTOSO

Long Realty leads the market in successful real estate sales.

Data Obtained 07/06/2015 from TARMLS using BrokerMetrics software for all closed residential sales volume between 07/01/2014 – 06/30/2015 rounded to the nearest tenth of one percent and deemed to be correct.



The Rancho Vistoso Housing Report is comprised of data for residential properties in the community of Rancho Vistoso in Oro Valley. Real Estate remains very localized and market conditions can vary greatly by not only geographic area but also by price range. Please feel free to contact me for a more in-depth analysis.