

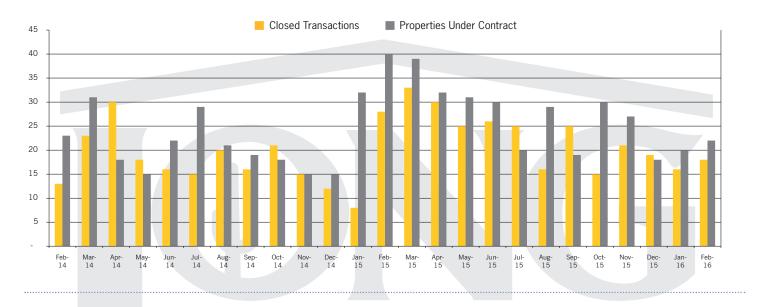


Stephen Woodall | (520) 818-4504 Stephen@TeamWoodall.com | TeamWoodall.com

Continental Ranch | March 2016

In the Continental Ranch area, February 2016 active inventory was 40, a 46% decrease from February 2015. There were 18 closings in February 2016, a 36% decrease from February 2015. Year-to-date 2016 there were 35 closings, a 5% decrease from year-to-date 2015. Months of Inventory was 2.2, down from 2.6 in February 2015. Median price of sold homes was \$189,750 for the month of February 2016, down 6% from February 2015. The Continental Ranch area had 22 new properties under contract in February 2016, down 45% from February 2015.

CLOSED SALES & NEW PROPERTIES UNDER CONTRACT – CONTINENTAL RANCH



ACTIVE LISTINGS AND MONTHS OF INVENTORY - CONTINENTAL RANCH







Stephen Woodall | (520) 818-4504 Stephen@TeamWoodall.com | TeamWoodall.com

Continental Ranch | March 2016

MEDIAN SOLD PRICE AND MEDIAN LISTED PRICE - CONTINENTAL RANCH



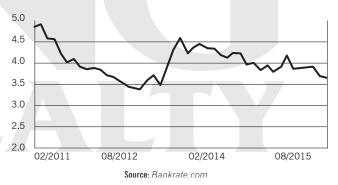
MONTHLY PAYMENT ON A MEDIAN PRICED HOME – CONTINENTAL RANCH

Year	Median Price	Int. Rate	MO. Payment
2006	\$230,000	6.140%	\$1,329.75
2015	\$201,000	3.750%	\$884.32
2016	\$189,750	3.630%	\$822.60

Source: Residential median sales prices. Data obtained 03/03/2016 from TARMLS using Brokermetrics software. Monthly payments based on a 5% down payment on a median priced home. All data obtained is believed to be reliable, but not guaranteed.

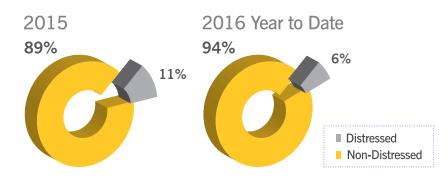
30 YEAR FIXED MORTGAGE RATE

While mortgage rates have increased slightly recently, they are still well below 2011 levels.



DISTRESSED VS. NON-DISTRESSED SALES – CONTINENTAL RANCH

The percentage of property sales that are distressed, meaning bank owned or short sales, for the current year as compared to the same time period last year. A lower percentage of distressed sales can lead to improving market conditions.







Stephen Woodall | (520) 818-4504 Stephen@TeamWoodall.com | TeamWoodall.com

Continental Ranch | March 2016

MARKET CONDITIONS BY PRICE BAND - CONTINENTAL RANCH

	Active Listings			Close	Month d Sales		Current Months of	Last 3 Month Trend Months	Market Conditions	
		Sep-15	Oct-15	Nov-15	Dec-15		Feb-16	Inventory	of Inventory	
\$1 - 49,999	0	0	0	0	0	0	0	n/a	n/a	n/a
\$50,000 - 74,999	0	0	0	0	0	0	0	n/a	n/a	n/a
\$75,000 - 99,999	0	0	1	0	0	0	0	n/a	n/a	n/a
\$100,000 - 124,999	0	0	0	0	0	0	0	n/a	n/a	n/a
\$125,000 - 149,999	1	5	3	2	3	1	1	1.0	0.2	Seller
\$150,000 - 174,999	10	4	4	4	4	2	5	2.0	2.5	Seller
\$175,000 - 199,999	8	5	5	4	5	5	7	1.1	1.9	Seller
\$200,000 - 224,999	6	3	1	3	2	4	3	2.0	2.0	Seller
\$225,000 - 249,999	7	6	0	5	4	1	0	n/a	4.8	Slightly Seller
\$250,000 - 274,999	5	0	1	2	3	0	1	5.0	3.0	Seller
\$275,000 - 299,999	0	0	0	1	0	2	1	0.0	1.0	Seller
\$300,000 - 349,999	2	2	1	0	0	1	0	n/a	6.0	Balanced
\$350,000 - 399,999	1	1	0	1	0	0	0	n/a	n/a	n/a
\$400,000 - 499,999	0	0	0	0	0	0	0	n/a	n/a	n/a
\$500,000 - 599,999	0	0	0	0	0	0	0	n/a	n/a	n/a
\$600,000 - 699,999	0	0	0	0	0	0	0	n/a	n/a	n/a
\$700,000 - 799,999	0	0	0	0	0	0	0	n/a	n/a	n/a
\$800,000 - 899,999	0	0	0	0	0	0	0	n/a	n/a	n/a
\$900,000 - 999,999	0	0	0	0	0	0	0	n/a	n/a	n/a
\$1,000,000 - and over	0	0	0	0	0	0	0	n/a	n/a	n/a
TOTAL	40	26	16	22	21	16	18	2.2	2.3	Seller







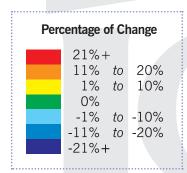
Stephen Woodall | (520) 818-4504 Stephen@TeamWoodall.com | TeamWoodall.com

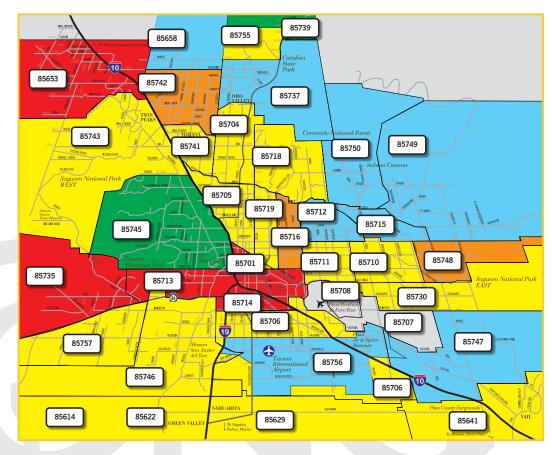
Continental Ranch | March 2016

CHANGE IN MEDIAN SALES PRICE BY ZIP CODE

DEC 2014-FEB 2015 TO DEC 2015-FEB 2016

This heat map represents the percentage of change in Tucson metro median sales prices from December 2014-February 2015 to December 2015-February 2016 by zip code.

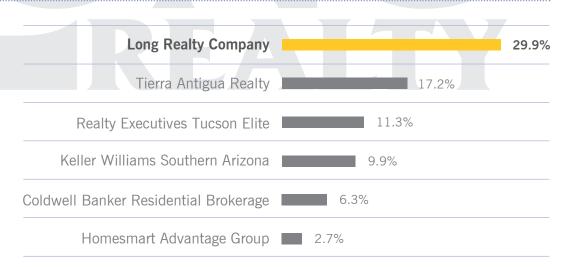




MARKET SHARE – CONTINENTAL RANCH

Long Realty leads the market in successful real estate sales.

Data Obtained 03/03/2016 from TARMLS using BrokerMetrics software for all closed residential sales volume between 03/01/2015 – 02/29/2016 rounded to the nearest tenth of one percent and deemed to be correct.



The Continental Ranch Housing Report is comprised of data for residential properties in the Community of Continental Ranch. Real Estate remains very localized and market conditions can vary greatly by not only geographic area but also by price range. Please feel free to contact me for a more in-depth analysis.