

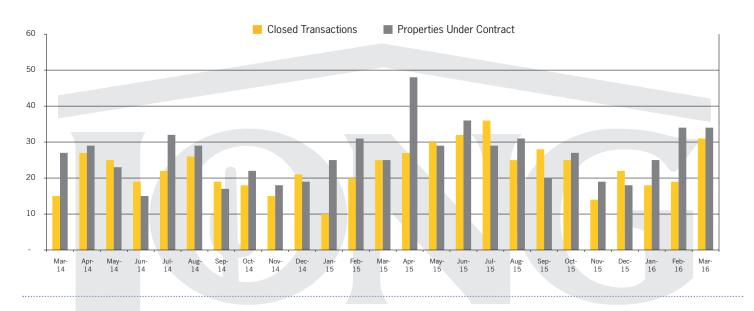


Stephen Woodall | (520) 818-4504 Stephen@TeamWoodall.com | TeamWoodall.com

#### Rancho Vistoso | April 2016

In the Rancho Vistoso area, March 2016 active inventory was 151, a 21% decrease from March 2015. There were 31 closings in March 2016, a 24% increase from March 2015. Year-to-date 2016 there were 68 closings, a 13% increase from year-to-date 201. Months of Inventory was 4.9, down from 7.6 in March 2015. Median price of sold homes was \$295,000 for the month of March 2016, up 12% from March 2015. The Rancho Vistoso area had 34 new properties under contract in March 2016, up 36% from March 2015.

#### CLOSED SALES AND NEW PROPERTIES UNDER CONTRACT – RANCHO VISTOSO



#### ACTIVE LISTINGS AND MONTHS OF INVENTORY - RANCHO VISTOSO







Stephen Woodall | (520) 818-4504 Stephen@TeamWoodall.com | TeamWoodall.com

Rancho Vistoso | April 2016

#### MEDIAN SOLD PRICE AND MEDIAN LISTED PRICE - RANCHO VISTOSO



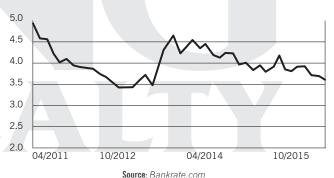
# MONTHLY PAYMENT ON A MEDIAN PRICED HOME – RANCHO VISTOSO

Year	Median Price	Int. Rate	MO. Payment
2006	\$375,000	6.140%	\$2,168.07
2015	\$263,000	3.875%	\$1,174.89
2016	\$295,000	3.625%	\$1,278.08

**Source:** Residential median sales prices. Data obtained 04/05/2016 from TARMLS using Brokermetrics software. Monthly payments based on a 5% down payment on a median priced home. All data obtained is believed to be reliable, but not guaranteed.

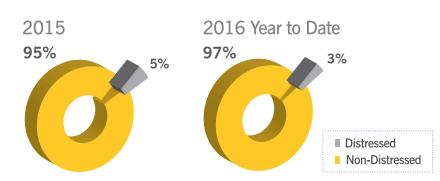
#### 30 YEAR FIXED MORTGAGE RATE

While mortgage rates have increased slightly recently, they are still well below 2011 levels.



#### DISTRESSED VS. NON-DISTRESSED SALES – RANCHO VISTOSO

The percentage of property sales that are distressed, meaning bank owned or short sales, for the current year as compared to the same time period last year. A lower percentage of distressed sales can lead to improving market conditions.







Stephen Woodall | (520) 818-4504 Stephen@TeamWoodall.com | TeamWoodall.com

Rancho Vistoso | April 2016

#### MARKET CONDITIONS BY PRICE BAND - RANCHO VISTOSO

	Active Listings			Month d Sales	Months I Sales		Current Months of Inventory	Last 3 Month Trend Months of Inventory	Market Conditions	
			Nov-15 Dec-15	Jan-16 Fe	Feb-16					
\$1 - 49,999	0	0	0	0	0	0	0	n/a	n/a	n/a
\$50,000 - 74,999	0	0	0	0	0	0	0	n/a	n/a	n/a
\$75,000 - 99,999	0	0	0	0	0	0	0	n/a	n/a	n/a
\$100,000 - 124,999	0	0	0	0	0	0	0	n/a	n/a	n/a
\$125,000 - 149,999	0	1	0	0	0	1	0	n/a	1.0	Seller
\$150,000 - 174,999	8	0	2	0	0	3	0	n/a	7.3	Slightly Buyer
\$175,000 - 199,999	17	3	1	4	1	2	4	4.3	6.7	Slightly Buyer
\$200,000 - 224,999	11	3	1	1	2	1	4	2.8	5.7	Balanced
\$225,000 - 249,999	17	3	1	5	5	1	4	4.3	5.7	Balanced
\$250,000 - 274,999	14	4	2	7	2	2	3	4.7	4.3	Slightly Seller
\$275,000 - 299,999	17	2	1	1	0	2	1	17.0	17.3	Buyer
\$300,000 - 349,999	11	3	2	2	3	3	5	2.2	3.3	Seller
\$350,000 - 399,999	5	1	1	2	0	2	2	2.5	5.3	Balanced
\$400,000 - 499,999	14	1	2	1	1	0	2	7.0	13.3	Buyer
\$500,000 - 599,999	7	2	0	0	1	1	2	3.5	19.7	Buyer
\$600,000 - 699,999	3	1	0	0	0	0	0	n/a	n/a	n/a
\$700,000 - 799,999	4	0	1	0	0	0	1	4.0	11.0	Buyer
\$800,000 - 899,999	3	0	0	0	1	0	1	3.0	5.5	Balanced
\$900,000 - 999,999	3	1	0	0	0	0	1	3.0	10.0	Buyer
\$1,000,000 - and over	17	0	0	0	2	1	1	17.0	11.8	Buyer
TOTAL	151	25	14	23	18	19	31	4.9	6.6	Slightly Buyer







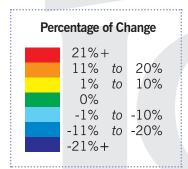
Stephen Woodall | (520) 818-4504 Stephen@TeamWoodall.com | TeamWoodall.com

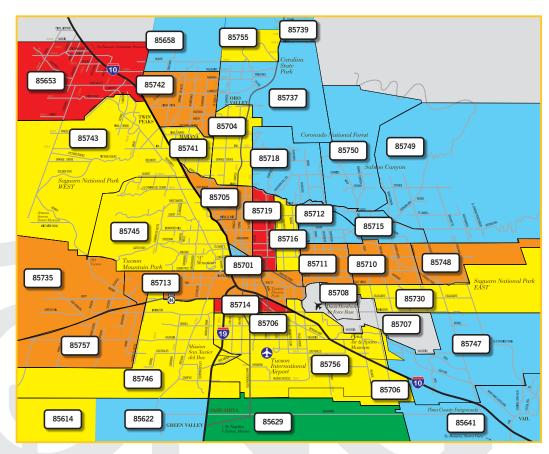
#### Rancho Vistoso | April 2016

# CHANGE IN MEDIAN SALES PRICE BY ZIP CODE

#### JAN 2015-MAR 2015 TO JAN 2016-MAR 2016

This heat map represents the percentage of change in Tucson metro median sales prices from January 2015-March 2015 to January 2016-March 2016 by zip code.

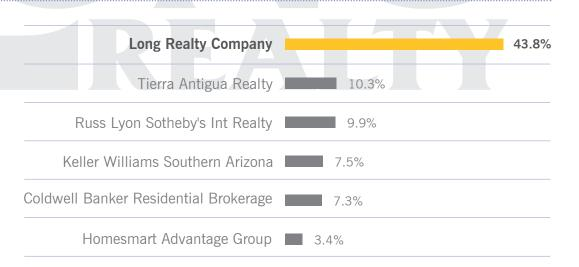




### MARKET SHARE – RANCHO VISTOSO

Long Realty leads the market in successful real estate sales.

Data Obtained 04/05/2016 from TARMLS using BrokerMetrics software for all closed residential sales volume between 04/01/2015 – 03/31/2016 rounded to the nearest tenth of one percent and deemed to be correct.



The Rancho Vistoso Housing Report is comprised of data for residential properties in the community of Rancho Vistoso in Oro Valley. Real Estate remains very localized and market conditions can vary greatly by not only geographic area but also by price range. Please feel free to contact me for a more in-depth analysis.