

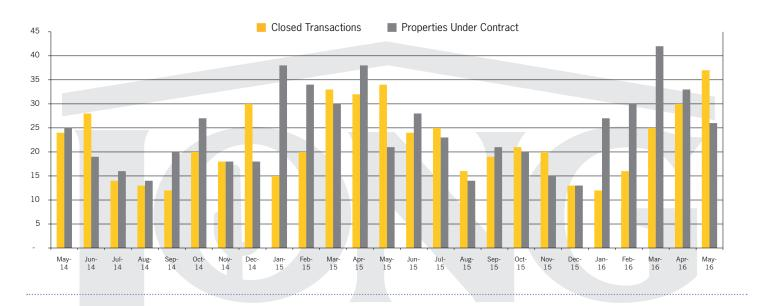


Stephen Woodall | (520) 818-4504 Stephen@TeamWoodall.com | TeamWoodall.com

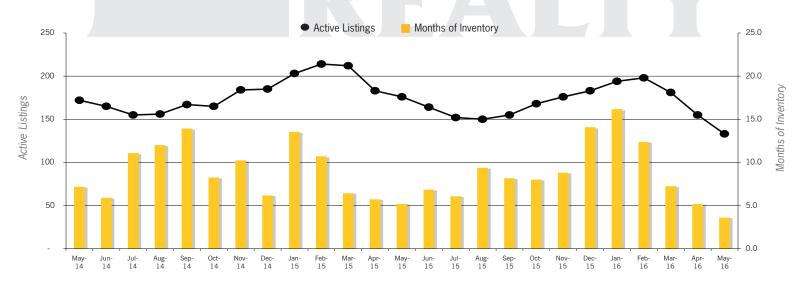
SaddleBrooke | June 2016

In the SaddleBrooke area, May 2016 active inventory was 133, a 24% decrease from May 2015. There were 37 closings in May 2016, a 9% increase from May 2015. Year-to-date 2016 there were 125 closings, a 9% decrease from year-to-date 2015. Months of Inventory was 3.6, down from 5.2 in May 2015. Median price of sold homes was \$250,000 for the month of May 2016, down 8% from May 2015. The SaddleBrooke area had 26 new properties under contract in May 2016, up 24% from May 2015.

#### CLOSED SALES AND NEW PROPERTIES UNDER CONTRACT – SADDLEBROOKE



### ACTIVE LISTINGS AND MONTHS OF INVENTORY - SADDLEBROOKE







Stephen Woodall | (520) 818-4504 Stephen@TeamWoodall.com | TeamWoodall.com

SaddleBrooke | June 2016

#### MEDIAN SOLD PRICE AND MEDIAN LISTED PRICE - SADDLEBROOKE

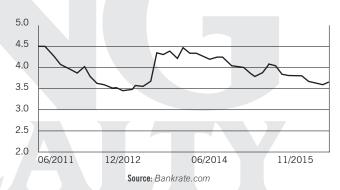


# MONTHLY PAYMENT ON A MEDIAN PRICED HOME – SADDLEBROOKE

Year	Median Price	Int. Rate	MO. Payment
2006	\$187,900	6.140%	\$1,086.35
2015	\$271,000	3.800%	\$1,199.61
2016	\$250,000	3.600%	\$1,079.78

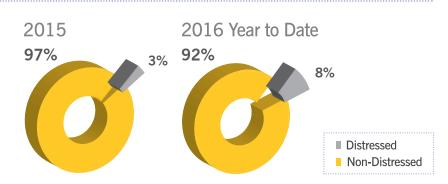
**Source:** Residential median sales prices. Data obtained 06/03/2016 from MLSSAZ using Brokermetrics software. Monthly payments based on a 5% down payment on a median priced home. All data obtained is believed to be reliable, but not guaranteed.

### 30 YEAR FIXED MORTGAGE RATE



### DISTRESSED VS. NON-DISTRESSED SALES – SADDLEBROOKE

The percentage of property sales that are distressed, meaning bank owned or short sales, for the current year as compared to the same time period last year. A lower percentage of distressed sales can lead to improving market conditions.







Stephen Woodall | (520) 818-4504 Stephen@TeamWoodall.com | TeamWoodall.com

SaddleBrooke | June 2016

#### MARKET CONDITIONS BY PRICE BAND - SADDLEBROOKE

	Active Listings	•••••	•••••	Last 6 Months Closed Sales		5		Current Months of	Last 3 Month Trend Months	Market Conditions
			Jan-16 Feb-1			Apr-16 I	May-16	Inventory	of Inventory	201131110110
\$1 - 49,999	0	0	0	0	0	0	0	n/a	n/a	n/a
\$50,000 - 74,999	0	0	0	0	0	0	0	n/a	n/a	n/a
\$75,000 - 99,999	0	0	0	0	0	0	0	n/a	n/a	n/a
\$100,000 - 124,999	0	0	0	0	0	0	0	n/a	n/a	n/a
\$125,000 - 149,999	0	0	0	0	1	2	0	n/a	0.0	Seller
\$150,000 - 174,999	1	0	2	0	1	2	3	0.3	0.8	Seller
\$175,000 - 199,999	8	1	0	3	1	0	8	1.0	2.6	Seller
\$200,000 - 224,999	5	0	0	0	2	5	4	1.3	1.9	Seller
\$225,000 - 249,999	12	2	1	3	6	3	3	4.0	2.8	Seller
\$250,000 - 274,999	12	1	1	0	2	5	3	4.0	4.3	Slightly Seller
\$275,000 - 299,999	10	2	2	2	2	2	7	1.4	3.5	Seller
\$300,000 - 349,999	25	2	1	3	2	5	4	6.3	8.5	Buyer
\$350,000 - 399,999	22	4	1	2	3	4	3	7.3	6.7	Slightly Buyer
\$400,000 - 499,999	20	2	2	1	2	6	1	20.0	7.7	Slightly Buyer
\$500,000 - 599,999	12	0	3	2	3	0	1	12.0	12.5	Buyer
\$600,000 - 699,999	3	0	0	0	0	0	0	n/a	n/a	n/a
\$700,000 - 799,999	3	0	0	0	0	0	0	n/a	n/a	n/a
\$800,000 - 899,999	0	0	0	0	0	0	0	n/a	n/a	n/a
\$900,000 - 999,999	0	0	0	0	0	0	0	n/a	n/a	n/a
\$1,000,000 - and over	0	0	0	0	0	0	0	n/a	n/a	n/a
TOTAL	133	14	13	16	25	34	37	3.6	4.9	Slightly Seller







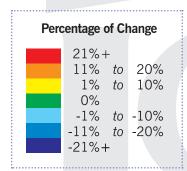
Stephen Woodall | (520) 818-4504 Stephen@TeamWoodall.com | TeamWoodall.com

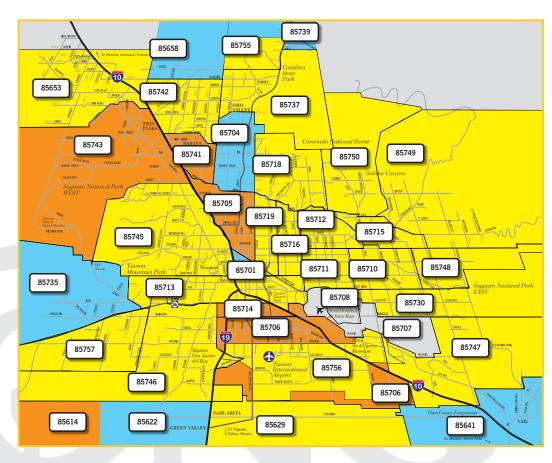
#### SaddleBrooke | June 2016

# CHANGE IN MEDIAN SALES PRICE BY ZIP CODE

### MAR 2015-MAY 2015 TO MAR 2016-MAY 2016

This heat map represents the percentage of change in Tucson metro median sales prices from March 2015-May 2015 to March 2016-May 2016 by zip code.

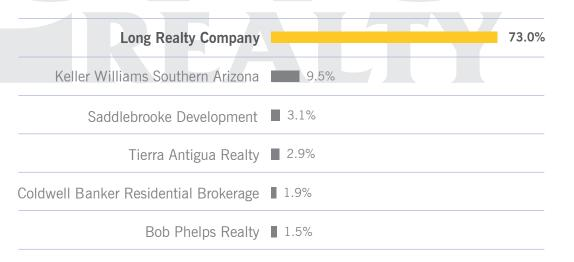




### MARKET SHARE – SADDLEBROOKE

Long Realty leads the market in successful real estate sales.

Data Obtained 06/03/2016 from MLSSAZ using BrokerMetrics software for all closed residential sales volume between 06/01/2015 – 05/31/2016 rounded to the nearest tenth of one percent and deemed to be correct.



The SaddleBrooke Housing Report is comprised of data for residential properties in the subdivision of SaddleBrooke. Real Estate remains very localized and market conditions can vary greatly by not only geographic area but also by price range. Please feel free to contact me for a more in-depth analysis.