

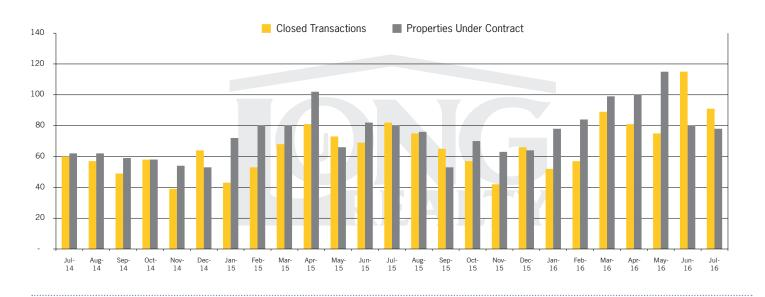


Stephen Woodall | (520) 818-4504 Stephen@TeamWoodall.com | TeamWoodall.com

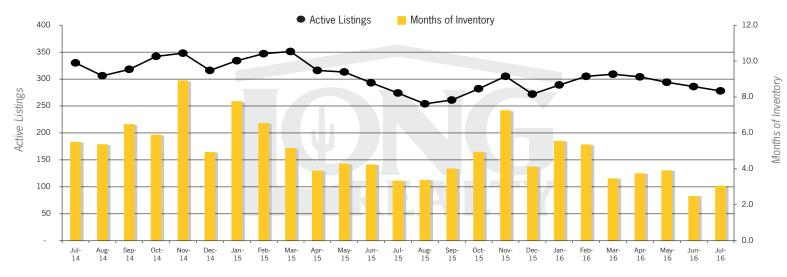
Oro Valley | August 2016

In the Oro Valley area, July 2016 active inventory was 278, a 1% increase from July 2015. There were 91 closings in July 2016, an 11% increase from July 2015. Year-to-date 2016 there were 564 closings, a 17% increase from year-to-date 2015. Months of Inventory was 3.1, down from 3.3 in July 2015. Median price of sold homes was \$276,000 for the month of July 2016, up 8% from July 2015. The Oro Valley area had 78 new properties under contract in July 2016, down 3% from July 2015.

CLOSED SALES AND NEW PROPERTIES UNDER CONTRACT – ORO VALLEY



ACTIVE LISTINGS AND MONTHS OF INVENTORY - ORO VALLEY



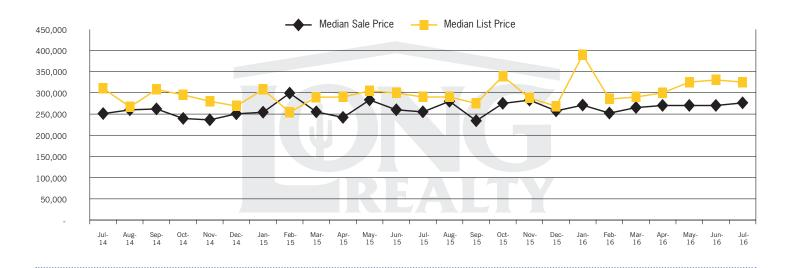




Stephen Woodall | (520) 818-4504 Stephen@TeamWoodall.com | TeamWoodall.com

Oro Valley | August 2016

MEDIAN SOLD PRICE AND MEDIAN LISTED PRICE - ORO VALLEY

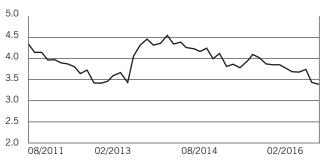


MONTHLY PAYMENT ON A MEDIAN PRICED HOME – ORO VALLEY

Year	Median Price	Int. Rate	MO. Payment
2006	\$327,500	6.140%	\$1,893.45
2015	\$255,000	4.000%	\$1,156.54
2016	\$276,000	3.375%	\$1,159.18

Source: Residential median sales prices. Data obtained 08/03/2016 from MLSSAZ using Brokermetrics software. Monthly payments based on a 5% down payment on a median priced home. All data obtained is believed to be reliable, but not guaranteed.

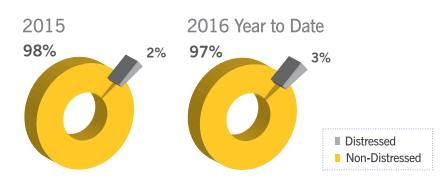
30 YEAR FIXED MORTGAGE RATE



Source: Bankrate.com

DISTRESSED VS. NON-DISTRESSED SALES – ORO VALLEY

The percentage of property sales that are distressed, meaning bank owned or short sales, for the current year as compared to the same time period last year. A lower percentage of distressed sales can lead to improving market conditions.







Stephen Woodall | (520) 818-4504 Stephen@TeamWoodall.com | TeamWoodall.com

Oro Valley | August 2016

MARKET CONDITIONS BY PRICE BAND - ORO VALLEY

	Active Listings	F. L. 1.C.	NA 16	Close	5 Months ed Sales 5 May-16 Jun-16		Jul-16	Current Months of Inventory	Last 3 Month Trend Months of Inventory	Market Conditions
		Feb-16	Mar-16	Apr-16		Jun-16				
\$1 - 49,999	1	0	0	0	0	0	0	n/a	n/a	n/a
\$50,000 - 74,999	0	0	1	0	0	1	0	n/a	0.0	Seller
\$75,000 - 99,999	3	1	1	1	1	0	0	n/a	10.0	Buyer
\$100,000 - 124,999	0	1	1	0	1	0	0	n/a	1.0	Seller
\$125,000 - 149,999	1	1	0	1	1	6	1	1.0	0.5	Seller
\$150,000 - 174,999	10	7	2	6	4	6	2	5.0	2.5	Seller
\$175,000 - 199,999	12	5	10	10	5	12	8	1.5	1.6	Seller
\$200,000 - 224,999	18	9	7	5	8	9	8	2.3	2.5	Seller
\$225,000 - 249,999	23	4	13	10	10	13	17	1.4	2.0	Seller
\$250,000 - 274,999	17	4	11	10	11	15	8	2.1	1.6	Seller
\$275,000 - 299,999	25	4	5	9	10	7	5	5.0	3.3	Seller
\$300,000 - 349,999	31	8	14	10	11	19	10	3.1	2.1	Seller
\$350,000 - 399,999	27	7	6	4	3	7	10	2.7	4.1	Slightly Seller
\$400,000 - 499,999	21	1	4	5	3	7	13	1.6	3.1	Seller
\$500,000 - 599,999	24	2	5	3	4	3	4	6.0	6.8	Slightly Buyer
\$600,000 - 699,999	15	1	4	4	1	4	3	5.0	5.9	Balanced
\$700,000 - 799,999	13	1	2	0	0	1	0	n/a	42.0	Buyer
\$800,000 - 899,999	7	0	1	0	2	2	0	n/a	4.8	Slightly Seller
\$900,000 - 999,999	4	0	2	1	0	0	0	n/a	n/a	n/a
\$1,000,000 - and over	26	1	1	3	0	3	2	13.0	13.8	Buyer
TOTAL	278	57	90	82	75	115	91	3.1	3.1	Seller







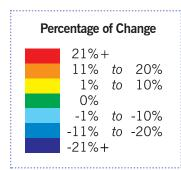
Stephen Woodall | (520) 818-4504 Stephen@TeamWoodall.com | TeamWoodall.com

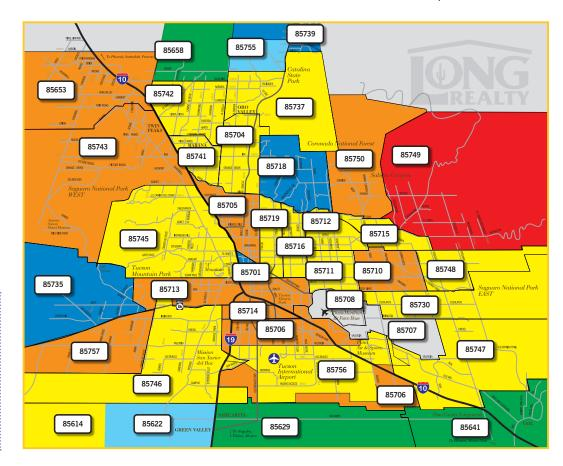
Oro Valley | August 2016

CHANGE IN MEDIAN SALES PRICE BY ZIP CODE

MAY 2015-JUL 2015 TO MAY 2016-JUL 2016

This heat map represents the percentage of change in Tucson metro median sales prices from May 2015-July 2015 to May 2016-July 2016 by zip code.

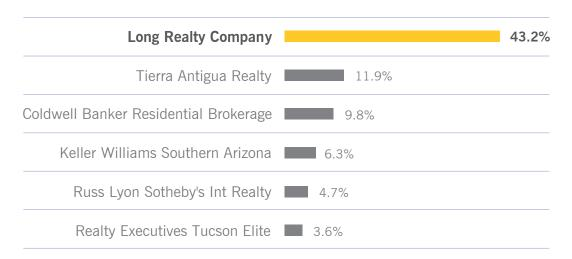




MARKET SHARE – ORO VALLEY

Long Realty leads the market in successful real estate sales.

Data Obtained 08/03/2016 from MLSSAZ using BrokerMetrics software for all closed residential sales volume between 08/01/2015 – 07/31/2016 rounded to the nearest tenth of one percent and deemed to be correct.



The Oro Valley Housing Report is comprised of data for residential properties in the City of Oro Valley. Real Estate remains very localized and market conditions can vary greatly by not only geographic area but also by price range. Please feel free to contact me for a more in-depth analysis.