

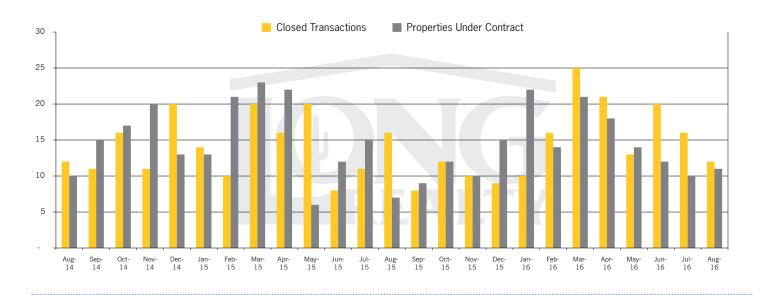


Stephen Woodall | (520) 818-4504 Stephen@TeamWoodall.com | TeamWoodall.com

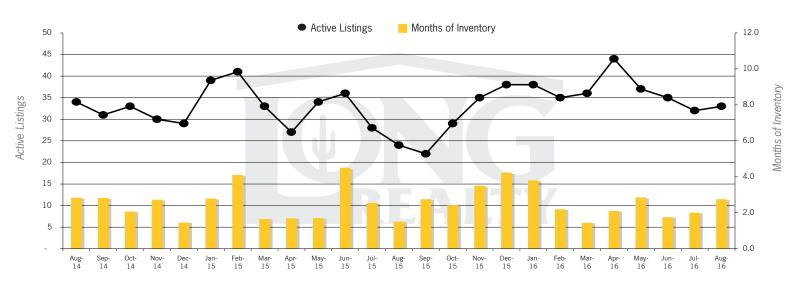
### Sun City Oro Valley | September 2016

In the Sun City Oro Valley area, August 2016 active inventory was 33, a 38% increase from August 2015. There were 12 closings in August 2016, a 25% decrease from August 2015. Year-to-date 2016 there were 139 closings, a 12% increase from year-to-date 2015. Months of Inventory was 2.8, up from 1.5 in August 2015. Median price of sold homes was \$205,000 for the month of August 2016, down 10% from August 2015. The Sun City Oro Valley area had 11 new properties under contract in August 2016, up 57% from August 2015.

#### CLOSED SALES AND NEW PROPERTIES UNDER CONTRACT – SUN CITY ORO VALLEY



#### ACTIVE LISTINGS AND MONTHS OF INVENTORY - SUN CITY ORO VALLEY



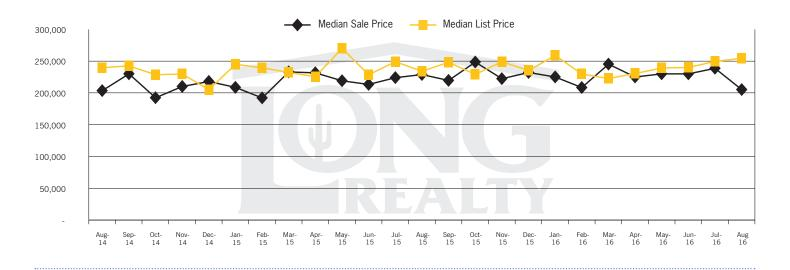




Stephen Woodall | (520) 818-4504 Stephen@TeamWoodall.com | TeamWoodall.com

Sun City Oro Valley | September 2016

#### MEDIAN SOLD PRICE AND MEDIAN LISTED PRICE - SUN CITY ORO VALLEY

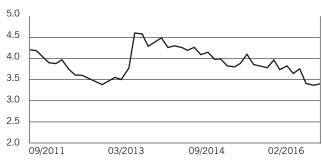


# MONTHLY PAYMENT ON A MEDIAN PRICED HOME – SUN CITY ORO VALLEY

Year	Median Price	Int. Rate	MO. Payment
2006	\$331,200	6.14%	\$1,914.84
2015	\$228,750	3.88%	\$1,021.88
2016	\$205,000	3.375%	\$860.98

**Source:** Residential median sales prices. Data obtained 09/06/2016 from MLSSAZ using Brokermetrics software. Monthly payments based on a 5% down payment on a median priced home. All data obtained is believed to be reliable, but not guaranteed.

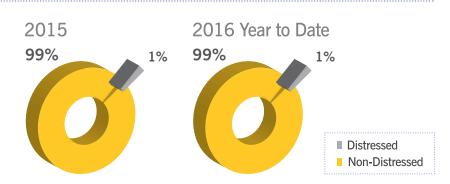
### 30 YEAR FIXED MORTGAGE RATE



Source: Bankrate.com

# DISTRESSED VS. NON-DISTRESSED SALES – SUN CITY ORO VALLEY

The percentage of property sales that are distressed, meaning bank owned or short sales, for the current year as compared to the same time period last year. A lower percentage of distressed sales can lead to improving market conditions.







Stephen Woodall | (520) 818-4504 Stephen@TeamWoodall.com | TeamWoodall.com

Sun City Oro Valley | September 2016

### MARKET CONDITIONS BY PRICE BAND - SUN CITY ORO VALLEY

	Active Listings	•••••	•••••	Last 6 Months Closed Sales May-16 Jun-16			Current Months of	Last 3 Month Trend Months	Market Conditions	
		Mar-16	-16 Apr-16		Jun-16	Jul-16	Aug-16	Inventory	of Inventory	
\$1 - 49,999	0	0	0	0	0	0	0	n/a	n/a	n/a
\$50,000 - 74,999	0	0	0	0	0	0	0	n/a	n/a	n/a
\$75,000 - 99,999	0	0	0	0	0	0	0	n/a	n/a	n/a
\$100,000 - 124,999	0	0	0	0	0	0	0	n/a	n/a	n/a
\$125,000 - 149,999	0	0	1	0	0	0	1	0.0	0.0	Seller
\$150,000 - 174,999	1	2	1	2	2	0	0	n/a	3.5	Seller
\$175,000 - 199,999	3	4	6	1	3	1	1	3.0	1.6	Seller
\$200,000 - 224,999	7	2	3	3	4	4	3	2.3	1.6	Seller
\$225,000 - 249,999	5	6	4	4	6	6	2	2.5	1.4	Seller
\$250,000 - 274,999	6	5	1	1	2	1	2	3.0	3.0	Seller
\$275,000 - 299,999	2	1	1	0	0	1	2	1.0	2.7	Seller
\$300,000 - 349,999	4	6	2	2	1	2	0	n/a	3.3	Seller
\$350,000 - 399,999	3	0	1	0	1		0	n/a	3.5	Seller
\$400,000 - 499,999	2	0	1	0	1	0	1	2.0	3.0	Seller
\$500,000 - 599,999	0	1	0	0	0	0	0	n/a	n/a	n/a
\$600,000 - 699,999	0	0	0	0	0	0	0	n/a	n/a	n/a
\$700,000 - 799,999	0	0	0	0	0	0	0	n/a	n/a	n/a
\$800,000 - 899,999	0	0	0	0	0	0	0	n/a	n/a	n/a
\$900,000 - 999,999	0	0	0	0	0	0	0	n/a	n/a	n/a
\$1,000,000 - and over	0	0	0	0	0	0	0	n/a	n/a	n/a
TOTAL	33	27	21	13	20	16	12	2.8	2.1	Seller







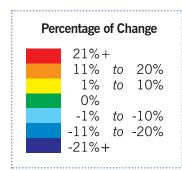
Stephen Woodall | (520) 818-4504 Stephen@TeamWoodall.com | TeamWoodall.com

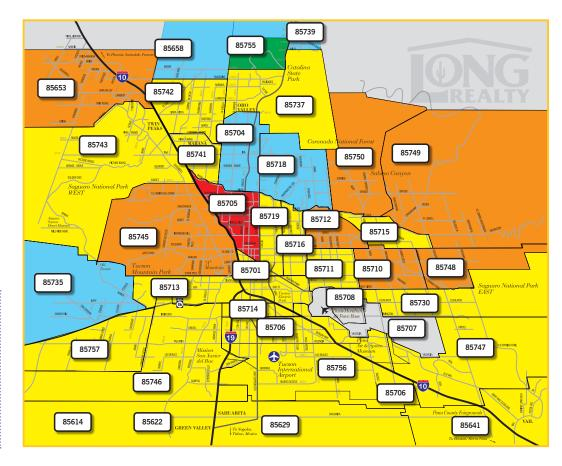
### Sun City Oro Valley | September 2016

# CHANGE IN MEDIAN SALES PRICE BY ZIP CODE

### JUN 2015-AUG 2015 TO JUN 2016-AUG 2016

This heat map represents the percentage of change in Tucson metro median sales prices from June 2015-August 2015 to June 2016-August 2016 by zip code.

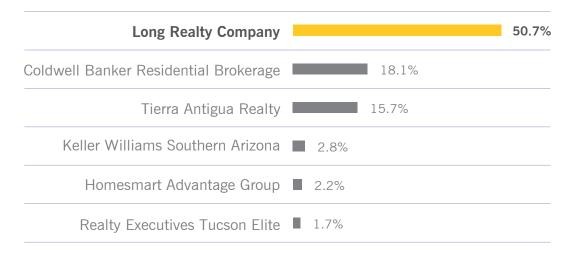




# MARKET SHARE – SUN CITY ORO VALLEY

Long Realty leads the market in successful real estate sales.

Data Obtained 09/06/2016 from MLSSAZ using BrokerMetrics software for all closed residential sales volume between 09/01/2015 – 08/31/2016 rounded to the nearest tenth of one percent and deemed to be correct.



The Sun City Oro Valley Housing Report is comprised of data for residential properties in subdivisions of Sun City Vistoso in Oro Valley. Real Estate remains very localized and market conditions can vary greatly by not only geographic area but also by price range. Please feel free to contact me for a more in-depth analysis.