



Stephen Woodall | (520) 818-4504 Stephen@TeamWoodall.com | TeamWoodall.com

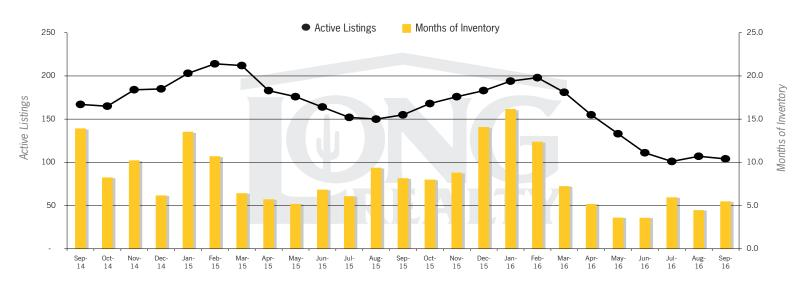
SaddleBrooke | October 2016

In the SaddleBrooke area, September 2016 active inventory was 104, a 33% decrease from September 2015. There were 19 closings in September 2016, virtually unchanged from September 2015. Year-to-date 2016 there were 218 closings, a 2% decrease from year-to-date 2015. Months of Inventory was 5.5, down from 8.2 in September 2015. Median price of sold homes was \$307,000 for the month of September 2016, down 11% from September 2015. The SaddleBrooke area had 28 new properties under contract in September 2016, up 33% from September 2015.

CLOSED SALES AND NEW PROPERTIES UNDER CONTRACT – SADDLEBROOKE



ACTIVE LISTINGS AND MONTHS OF INVENTORY - SADDLEBROOKE



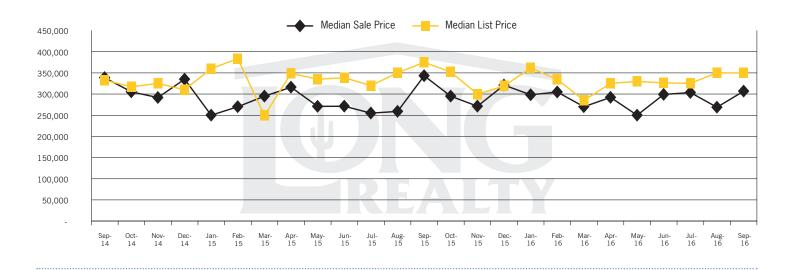




Stephen Woodall | (520) 818-4504 Stephen@TeamWoodall.com | TeamWoodall.com

SaddleBrooke | October 2016

MEDIAN SOLD PRICE AND MEDIAN LISTED PRICE - SADDLEBROOKE

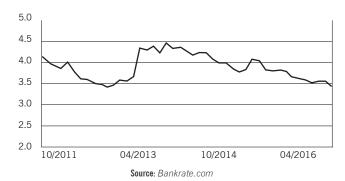


MONTHLY PAYMENT ON A MEDIAN PRICED HOME – SADDLEBROOKE

Year	Median Price	Int. Rate	MO. Payment
2006	\$187,900	6.140%	\$1,086.35
2015	\$343,000	3.875%	\$1,532.27
2016	\$307,000	3.375%	\$1,289.37

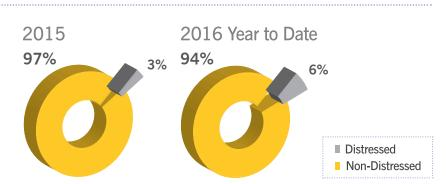
Source: Residential median sales prices. Data obtained 10/05/2016 from MLSSAZ using Brokermetrics software. Monthly payments based on a 5% down payment on a median priced home. All data obtained is believed to be reliable, but not guaranteed.

30 YEAR FIXED MORTGAGE RATE



DISTRESSED VS. NON-DISTRESSED SALES – SADDLEBROOKE

The percentage of property sales that are distressed, meaning bank owned or short sales, for the current year as compared to the same time period last year. A lower percentage of distressed sales can lead to improving market conditions.







Stephen Woodall | (520) 818-4504 Stephen@TeamWoodall.com | TeamWoodall.com

SaddleBrooke | October 2016

MARKET CONDITIONS BY PRICE BAND - SADDLEBROOKE

	Active Listings	•	•		st 6 Months osed Sales	••••	Current Months of	Last 3 Month Trend Months	Market Conditions	
	•	Apr-16	May-16				Sep-16	Inventory	of Inventory	
\$1 - 49,999	0	0	0	0	0	0	0	n/a	n/a	n/a
\$50,000 - 74,999	0	0	0	0	0	0	0	n/a	n/a	n/a
\$75,000 - 99,999	0	0	0	0	0	0	0	n/a	n/a	n/a
\$100,000 - 124,999	0	0	0	0	0	0	0	n/a	n/a	n/a
\$125,000 - 149,999	0	2	0	0	0	0	0	n/a	n/a	n/a
\$150,000 - 174,999	0	2	3	1	1	0	0	n/a	2.0	Seller
\$175,000 - 199,999	4	0	8	2	1	1	1	4.0	4.7	Slightly Seller
\$200,000 - 224,999	5	5	4	6	1	3	1	5.0	3.6	Seller
\$225,000 - 249,999	11	3	3	4	5	4	2	5.5	2.9	Seller
\$250,000 - 274,999	6	5	3	2	0	4	3	2.0	2.4	Seller
\$275,000 - 299,999	10	2	7	2	0	4	0	n/a	7.3	Slightly Buyer
\$300,000 - 349,999	17	5	4	6	4	4	6	2.8	3.4	Seller
\$350,000 - 399,999	15	4	3	7	2	1/	3	5.0	8.7	Buyer
\$400,000 - 499,999	23	6	1	1	3	1	2	11.5	10.8	Buyer
\$500,000 - 599,999	11	0	1	2	0	2	1	11.0	9.0	Buyer
\$600,000 - 699,999	2	0	0	0	0	0	0	n/a	n/a	n/a
\$700,000 - 799,999	0	0	0	0	0	0	0	n/a	n/a	n/a
\$800,000 - 899,999	0	0	0	0	0	0	0	n/a	n/a	n/a
\$900,000 - 999,999	0	0	0	0	0	0	0	n/a	n/a	n/a
\$1,000,000 - and over	0	0	0	0	0	0	0	n/a	n/a	n/a
TOTAL	104	34	37	33	17	24	19	5.5	5.2	Balanced







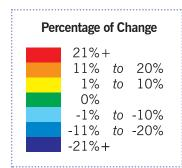
Stephen Woodall | (520) 818-4504 Stephen@TeamWoodall.com | TeamWoodall.com

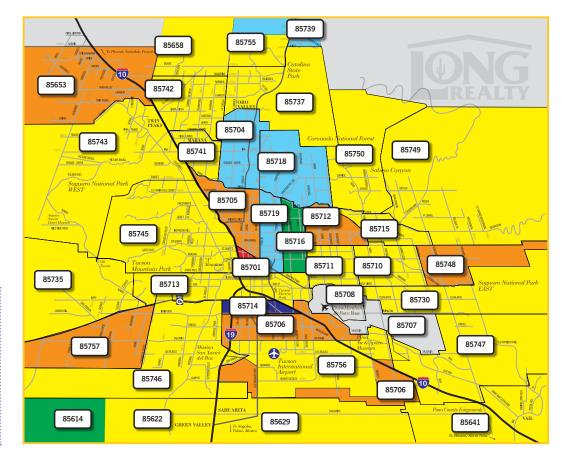
SaddleBrooke | October 2016

CHANGE IN MEDIAN SALES PRICE BY ZIP CODE

JUL 2015-SEP 2015 TO JUL 2016-SEP 2016

This heat map represents the percentage of change in Tucson metro median sales prices from July 2015-September 2015 to July 2016-September 2016 by zip code.

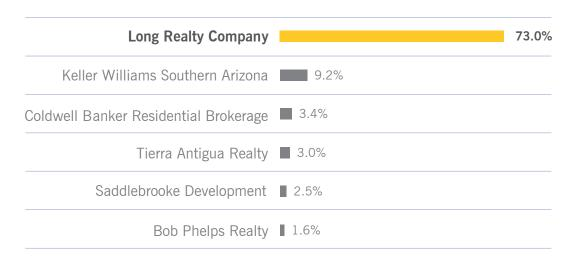




MARKET SHARE – SADDLEBROOKE

Long Realty leads the market in successful real estate sales.

Data Obtained 10/05/2016 from MLSSAZ using BrokerMetrics software for all closed residential sales volume between 10/01/2015 – 09/30/2016 rounded to the nearest tenth of one percent and deemed to be correct.



The SaddleBrooke Housing Report is comprised of data for residential properties in the subdivision of SaddleBrooke. Real Estate remains very localized and market conditions can vary greatly by not only geographic area but also by price range. Please feel free to contact me for a more in-depth analysis.