

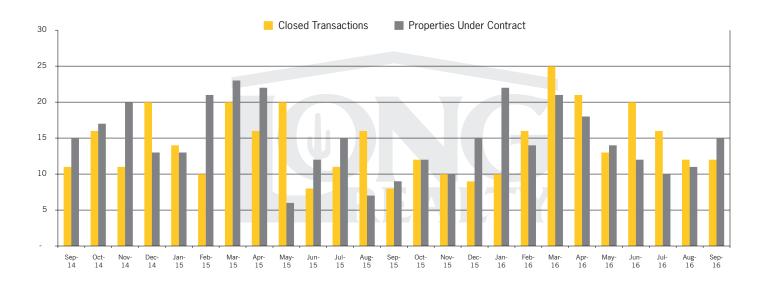


Stephen Woodall | (520) 818-4504 Stephen@TeamWoodall.com | TeamWoodall.com

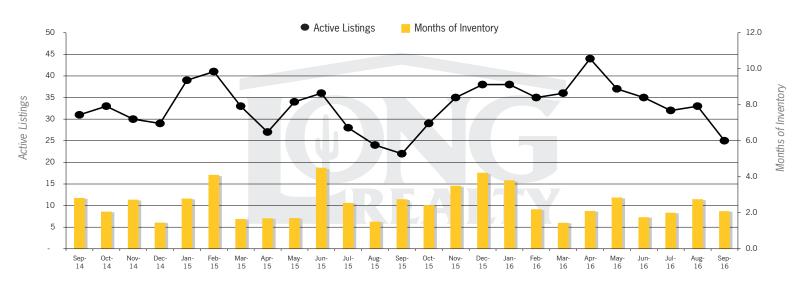
### Sun City Oro Valley | October 2016

In the Sahuarita area, September 2016 active inventory was 185, a 7% decrease from September 2015. There were 60 closings in September 2016, a 67% increase from September 2015. Year-to-date 2016 there were 548 closings, a 21% increase from year-to-date 2015. Months of Inventory was 3.1, down from 5.5 in September 2015. Median price of sold homes was \$184,500 for the month of September 2016, up 14% from September 2015. The Sahuarita area had 55 new properties under contract in September 2016, up 4% from September 2015.

#### CLOSED SALES AND NEW PROPERTIES UNDER CONTRACT – SUN CITY ORO VALLEY



#### ACTIVE LISTINGS AND MONTHS OF INVENTORY - SUN CITY ORO VALLEY



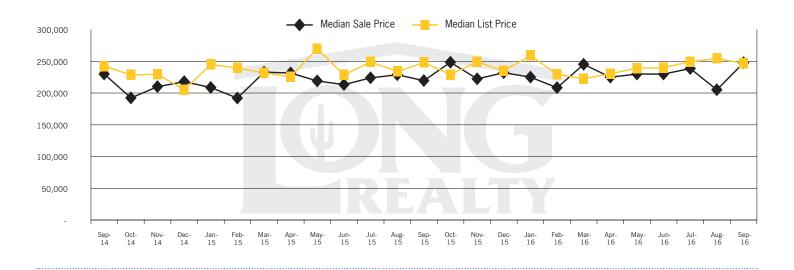




Stephen Woodall | (520) 818-4504 Stephen@TeamWoodall.com | TeamWoodall.com

Sun City Oro Valley | October 2016

#### MEDIAN SOLD PRICE AND MEDIAN LISTED PRICE – SUN CITY ORO VALLEY

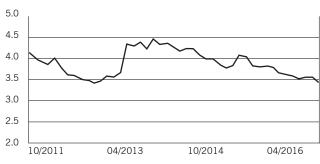


# MONTHLY PAYMENT ON A MEDIAN PRICED HOME – SUN CITY ORO VALLEY

Year	Median Price	Int. Rate	MO. Payment
2006	\$331,200	6.14%	\$1,914.84
2015	\$219,500	3.88%	\$980.56
2016	\$247,500	3.375%	\$1,039.48

**Source:** Residential median sales prices. Data obtained 10/05/2016 from MLSSAZ using Brokermetrics software. Monthly payments based on a 5% down payment on a median priced home. All data obtained is believed to be reliable, but not guaranteed.

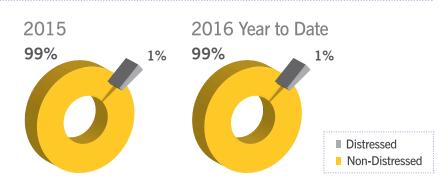
### 30 YEAR FIXED MORTGAGE RATE



Source: Bankrate.com

# DISTRESSED VS. NON-DISTRESSED SALES – SUN CITY ORO VALLEY

The percentage of property sales that are distressed, meaning bank owned or short sales, for the current year as compared to the same time period last year. A lower percentage of distressed sales can lead to improving market conditions.







Stephen Woodall | (520) 818-4504 Stephen@TeamWoodall.com | TeamWoodall.com

Sun City Oro Valley | October 2016

#### MARKET CONDITIONS BY PRICE BAND - SUN CITY ORO VALLEY

	Active Listings		•		Months d Sales		Current Months of	Last 3 Month Trend Months	Market Conditions	
		Apr-16	May-16				Sep-16	Inventory	of Inventory	
\$1 - 49,999	0	0	0	0	0	0	0	n/a	n/a	n/a
\$50,000 - 74,999	0	0	0	0	0	0	0	n/a	n/a	n/a
\$75,000 - 99,999	0	0	0	0	0	0	0	n/a	n/a	n/a
\$100,000 - 124,999	0	0	0	0	0	0	0	n/a	n/a	n/a
\$125,000 - 149,999	0	1	0	0	0	1	1	0.0	31.5	Buyer
\$150,000 - 174,999	0	1	2	2	0	0	1	0.0	76.0	Buyer
\$175,000 - 199,999	3	6	1	3	1	1	1	3.0	44.3	Buyer
\$200,000 - 224,999	3	3	3	4	4	3	1	3.0	16.3	Buyer
\$225,000 - 249,999	6	4	4	6	6	2	3	2.0	11.4	Buyer
\$250,000 - 274,999	3	1	1	2	1	2	2	1.5	16.2	Buyer
\$275,000 - 299,999	2	1	0	0	1	2	1	2.0	23.5	Buyer
\$300,000 - 349,999	4	2	2	1	2	0	1	4.0	37.0	Buyer
\$350,000 - 399,999	2	1	0	1	1	0	1	n/a	26.5	Buyer
\$400,000 - 499,999	2	1	0	1	0	1	0	n/a	47.0	Buyer
\$500,000 - 599,999	0	0	0	0	0	0	0	n/a	n/a	n/a
\$600,000 - 699,999	0	0	0	0	0	0	0	n/a	n/a	n/a
\$700,000 - 799,999	0	0	0	0	0	0	0	n/a	n/a	n/a
\$800,000 - 899,999	0	0	0	0	0	0	0	n/a	n/a	n/a
\$900,000 - 999,999	0	0	0	0	0	0	0	n/a	n/a	n/a
\$1,000,000 - and over	0	0	0	0	0	0	0	n/a	n/a	n/a
TOTAL	25	21	13	20	16	12	12	2.1	26.0	Buyer







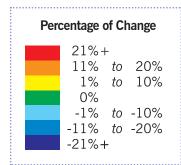
Stephen Woodall | (520) 818-4504 Stephen@TeamWoodall.com | TeamWoodall.com

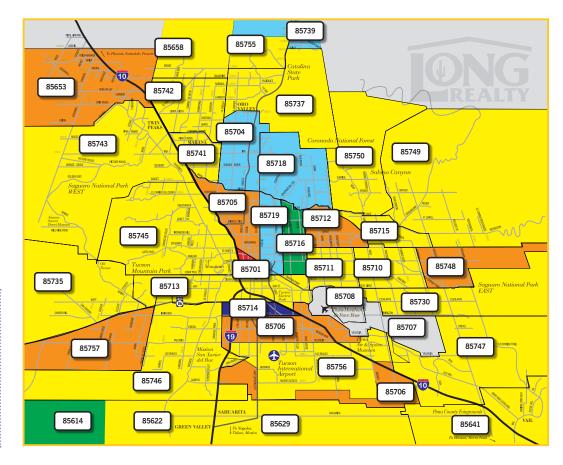
### Sun City Oro Valley | October 2016

# CHANGE IN MEDIAN SALES PRICE BY ZIP CODE

### JUL 2015-SEP 2015 TO JUL 2016-SEP 2016

This heat map represents the percentage of change in Tucson metro median sales prices from July 2015-September 2015 to July 2016-September 2016 by zip code.

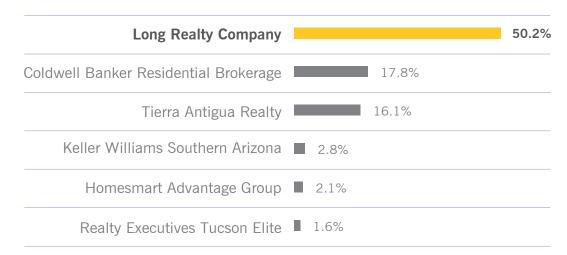




# MARKET SHARE – SUN CITY ORO VALLEY

Long Realty leads the market in successful real estate sales.

Data Obtained 10/05/2016 from MLSSAZ using BrokerMetrics software for all closed residential sales volume between 10/01/2015 – 09/30/2016 rounded to the nearest tenth of one percent and deemed to be correct.



The Sun City Oro Valley Housing Report is comprised of data for residential properties in subdivisions of Sun City Vistoso in Oro Valley. Real Estate remains very localized and market conditions can vary greatly by not only geographic area but also by price range. Please feel free to contact me for a more in-depth analysis.