


Community Market Report



Stephen Woodall - Team Woodall (520) 818-4504 Stephen@TeamWoodall.com https://TeamWoodall.com

Tucson Metro MLSSAZ Area, Arizona

April 2024







Market Summary

All Property Types

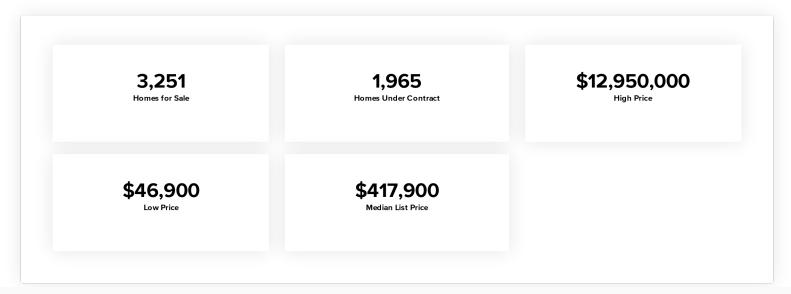
Recent Sales Trends

The statistics below highlight key market indicators for Tucson Metro MLSSAZ Area, Arizona. The data in the Sold Listings table is based on homes sold within the month of March 2024.

	Current Period Mar 2024	Last Month Feb 2024	Change From Last Month	Last Year Mar 2023	Change From Last Year
Homes Sold	666	1098	▼39%	1372	▼ 51%
Median Sale Price	\$385,000	\$375,000	^ 3%	\$352,500	^ 9%
Median List Price	\$385,000	\$379,900	1 %	\$355,000	~ 8%
Sale to List Price Ratio	97%	97%	0%	96%	1 %
Sales Volume	\$314,372,720	\$483,290,048	▼35%	\$578,074,829	▼46%
Average Days on Market	39 days	49 days	▼10 days	48 days	▼9 days
Homes Sold Year to Date	2,638	1,972	^ 34%	3,294	~ 20%
For Sale at Month's End	3,172	2928	8 %	2588	^ 23%

Current Market

The statistics below provide an up-to-date snapshot of the listed inventory as of April 3, 2024. Median days on market is a good indicator of the average length of time the current inventory has been on the market. The high price, low price, and median price provide context for the prices buyers and sellers can expect to encounter in this area.



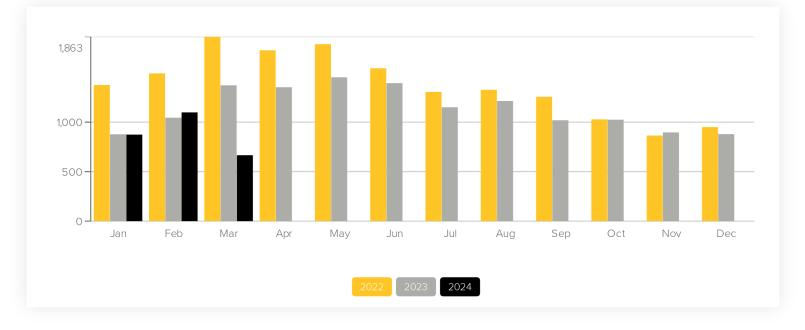






Stephen Woodall - Team Woodall (520) 818-4504 Stephen@TeamWoodall.com https://TeamWoodall.com

Homes Sold



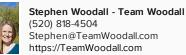
Sale to List Price Ratio



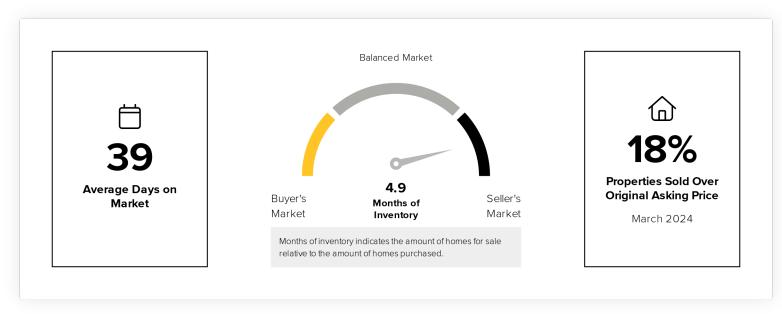
Tucson Metro MLSSAZ Area, Arizona -





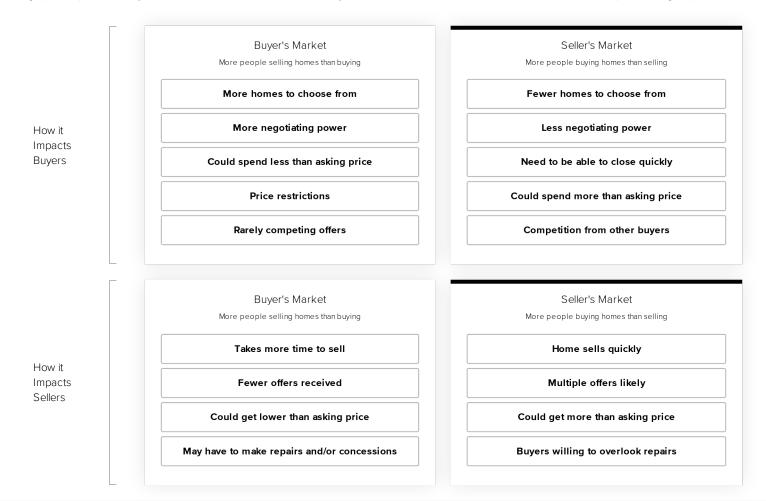


Market Conditions



Buyer's vs. Seller's Market

This graphic explains the key similarities and differences between a buyer's and seller's market; and how these market factors impact each group.



April 2024

Tucson Metro MLSSAZ Area, Arizona -







Market Conditions by Price Range

This table provides insight into key market indicators at specific price breakpoints. This information is valuable as the market conditions can vary by price category.

Seller's
Seller's
● Seller's
● Seller's
● Seller's
● Seller's
Balanced
😑 Buyer's
Balanced
😑 Buyer's
😑 Buyer's
😑 Buyer's
😑 Buyer's

Seller's Market

Less than 6 months of inventory

Balanced Market

Between 6-7 months of inventory

Buyer's Market

More than 7 months of inventory







Statistics

Days on Market by Price Range

The bar graph below indicates the median days on the market value for each price range breakpoint in Tucson Metro MLSSAZ Area, Arizona. The values are based on closed transactions in March 2024.

